

Yuma County Intergovernmental Public Transportation Authority

2715 East 14th Street, Yuma, AZ 85365-1900, Telephone: 928-539-7076 Fax: 928-783-0309, email: <u>info@ycipta.az.gov</u>, Web: <u>www.ycipta.az.gov</u>

NOTICE AND AGENDA OF THE REGULAR MEETING THE BOARD OF DIRECTORS OF THE YUMA COUNTY INTERGOVERNMENTAL PUBLIC TRANSPORTATION AUTHORITY

Pursuant to A.R.S. §38-431.02, notice is hereby given to the members of the Board of Directors of the Yuma County Intergovernmental Public Transportation Authority ("YCIPTA") and to the general public that the Board of Directors will hold a meeting on:

Please note: Due to the COVID-19 Pandemic, the Yuma County Intergovernmental Public Transportation Authority will hold this month's regular meeting via ZOOM to ensure the safety of the public, board members and staff. See meeting login information below. This meeting is open to the public.

VIA ZOOM

Topic: YCIPTA Board Meeting Time: May 24, 2021 01:30 PM Arizona

Join Zoom Meeting https://zoom.us/j/95700013871?pwd=ZkNITUhDdjg3a04xeGJPMStLUkJBUT09

Meeting ID: 957 0001 3871 Passcode: 804483 One tap mobile +13462487799,,95700013871#,,,,*804483# US (Houston) +16699006833,,95700013871#,,,,*804483# US (San Jose)

Dial by your location +1 346 248 7799 US (Houston) +1 669 900 6833 US (San Jose) +1 253 215 8782 US (Tacoma) +1 312 626 6799 US (Chicago) +1 929 205 6099 US (New York) +1 301 715 8592 US (Washington DC) Meeting ID: 957 0001 3871 Passcode: 804483 Find your local number: https://zoom.us/u/acHo7IKZa3

Yuma County Intergovernmental Public Transportation Authority Board Of Directors Dr. Michael Sabath – Chairman - Northern Arizona University, Jerry Cabrera – Vice Chairman - City of Somerton, Ralph Velez – Sec/Treas - City of San Luis, Philip Rodriguez – City of Yuma, Larry Killman – Town of Wellton, Brian Golding, Sr.-Quechan Tribe, Paul Soto – Cocopah Tribe, Susan Thorpe – Yuma County, Susan M. Zambrano - Arizona Western College

Shelly Kreger, Transit Director

Unless otherwise noted, meetings held at the above location are open to the public.

The Board of Directors may vote to go into executive session during the noticed meeting concerning any of the agenda items mentioned below. If authorized by the requisite vote of the Directors, the executive session will be held immediately after the vote and will not be open to the public. The executive session, if held, will be at the same meeting location set forth above. The discussion may relate to confidential matters permitted pursuant to A.R.S. §§ 38-431.03(A)(1)-(7). The Chairman or other presiding officer shall instruct the persons present at the executive session regarding the confidentiality requirements of the Open Meeting Laws.

Pursuant to the Americans with Disabilities Act, reasonable accommodation requests may be made by contacting the Transit Director at 928-539-7076, ext 101 (TTY/TDD - Arizona Relay Service 711). Requests should be made as early as possible to allow time to arrange the accommodation.

The agenda for the meeting is as follows:

CALL TO ORDER

PLEDGE OF ALLEGIANCE

CALL TO PUBLIC: The public is invited to speak on any item or any area of concern that is within the jurisdiction of the YCIPTA Board of Directors. The Board is prohibited by the Arizona Open Meeting Law from discussing, considering or acting on items raised during the call to the public, but may direct the staff to place an item on a future agenda. Individuals are limited to a five-minute presentation.

CONSENT CALENDAR: The following items listed under the Consent Calendar will be considered as a group and acted upon by one motion with no separate discussion, unless a board member so requests. In that event, the item will be removed for separate discussion and action.

1. Adopt the March 22, 2021 regular session minutes. Action required. Pg 4

DISCUSSION & ACTION ITEMS:

- Discussion and or action regarding the adoption of YCIPTA/YMPO Short Range Transit Plan presented by Steve Wilkes from IBI Group. Action required.
 Pg. 9
- 2. Discussion and or action regarding award of legal contract to the firm of Benesch, Shadle & White, PLC. Action required. Pg. 263

Yuma County Intergovernmental Public Transportation Authority Board Of Directors Dr. Michael Sabath – Chairman - Northern Arizona University, Jerry Cabrera – Vice Chairman - City of Somerton, Ralph Velez – Sec/Treas - City of San Luis, Philip Rodriguez – City of Yuma, Larry Killman – Town of Wellton, Brian Golding, Sr.-Quechan Tribe, Paul Soto – Cocopah Tribe, Susan Thorpe – Yuma County, Susan M. Zambrano - Arizona Western College

- Discussion and or action regarding Eastern Imperial County Transit Services (EICTS) Operation and Implementation Business Plan, EICTS 6th MOU Extension and the Quechan 11th Amendment to Exhibit A for FY21-22. Action required.
- Discussion and or action regarding Financial Sustainability. Possible action required. Pg. 338
- 5. Discussion and or action regarding the YCIPTA Shelter and Bus Stop Permit status report. No action required Pg. 340

PROGRESS REPORTS:

- 1. Operations Manager Report/Maintenance Update– Oliver Cromwell, General Manager – RATP Dev. *No action required. Pg. 341*
- 2. Transit Director Report Shelly Kreger, YCIPTA Transit Director. *No action is required. Pg.* 353
- 3. Transit Ridership Carol Perez, Transit Operations Manager. *No action is required. Pg. 354*
- 4. Financial Report Chona Medel, YCIPTA Financial Services Operations Manager. *No action is required. Pg. 358*

SCHEDULE NEXT MEETING DATE AND IDENTIFY AGENDA ITEMS:

<u>June 28, 2021</u> – In person? FY2019-2020 Performance Report FY2021-2022 Operating and Capital Budget FY2019 & FY2020 Audit

ADJOURNMENT

Yuma County Intergovernmental Public Transportation Authority Board Of Directors Dr. Michael Sabath – Chairman - Northern Arizona University, Jerry Cabrera – Vice Chairman - City of Somerton, Ralph Velez – Sec/Treas - City of San Luis, Philip Rodriguez – City of Yuma, Larry Killman – Town of Wellton, Brian Golding, Sr.-Quechan Tribe, Paul Soto – Cocopah Tribe, Susan Thorpe – Yuma County, Susan M. Zambrano - Arizona Western College The Yuma County Intergovernmental Public Transportation Authority (YCIPTA) met in Regular Board Meeting session on Monday, March 22, 2021 virtual meeting via GoToMeeting. The Chair called the meeting to order at 1:30 p.m.

Members Present:

Dr. Michael Sabath/Northern Arizona University/Chair Jerry Cabrera/City of Somerton/Vice Chair Ralph Velez/City of San Luis /Secretary/Treasurer Larry Killman/Town of Wellton Susan Thorpe/Yuma County Susanna M. Zambrano/Arizona Western College Philip Rodriguez/City of Yuma Brian Golding, Sr./Quechan Tribe Paul Soto/Cocopah Tribe

Others Present:

Shelly Kreger/YCIPTA/Transit Director Carol Perez/YCIPTA/Transit Operations Manager Oliver Cromwell/RATP Dev/General Manager Ehren Bingaman/TransPro Consulting/Principal Amanda Skeene/TransPro Consulting/Project Analyst Paul D. Ward/YMPO/ Executive Director Steve Wilks/IBI Group/Associate

The Pledge of Allegiance was led by Mr. Jerry Cabrera

CALL TO PUBLIC:

No comments were made. No action required; no action taken.

CONSENT CALENDAR:

No. 1: Adopt the January 25, 2021 regular session minutes. Action required.

Motion (Cabrera/Thorpe): To approve item as presented. **Voice Vote:** Motion Carries, (8-0) with Mr. Rodriguez being excused.

DISCUSSION & ACTION ITEMS:

No. 1: Discussion and or action regarding the YCIPTA Executive Board Binders. No action required

Ms. Kreger provided some background information for this item as contained in the member packet. Ms. Kreger requested suggestions regarding possible additional documents to include in the Executive Board Binders. Ms. Kreger further stated that once the Short-Range Transit Plan (SRTP) and the strategic plan were complete and adopted; they would be included as well.

Ms. Thorpe suggested an updated organizational chart with the staff names as well as titles.

Ms. Kreger stated that an organizational chart was available within other documents but can be added as a separate item for easier reference.

At 1:34 pm Mr. Rodriguez joined the meeting. No action required; no action taken.

No. 2: Discussion and or action regarding the Legal Services Request for Proposals and appointment of review committee. Action required.

Ms. Kreger provided some background information for this item as contained in the member packet. Ms. Kreger further stated that Ms. Minda Davy has left the law firm and Mr. Benesch entered a partnership with Shadle and White. The contract for legal service for YCIPTA expires June 30th 2021. Ms. Kreger suggest to get the requests for proposal (RFP) posted now to meet the July 1st deadline.

Ms. Thorpe inquired if the RFP included a list of firms that were going to be notified of the RFP. Ms. Kreger stated that a list was not included in the RFP, the list was an email listing on an email account.

Ms. Thorpe stated that the language on page 18 under "general requirement" might be limiting. The section reads "Proposer shall have a minimum of five (5) years recent experience practicing law for a municipality or public agency in an operating environment similar to the Yuma area. At least two (2) years recent experience practicing law for a public transit system. Ms. Kreger stated that she would like to keep the language because of the time and resources it takes to train the law firm in transit law. Ms. Thorpe stated that with the requirements as they are possibly only Benesch, Shadle & White, PLC would reply.

Dr. Sabath suggested to change the language to preferred instead of required in regards to the two (2) transit experience. Ms. Kreger agreed to make the amendment as suggested.

Ms. Kreger asked if any of the Board members would be interested in reviewing the RFP; she further stated that two to three members would be ideal. Ms. Zambrano, Mr. Velez and Dr. Sabath volunteered to review the RFPs.

Motion (Thorpe/Velez): To approve as amended. **Voice Vote:** Motion Carries, (9-0).

No. 3: Discussion regarding the YCIPTA's Short Range Transit Plan presented by Steve Wilkes from IBI Group. No action required.

Mr. Wilkes provided some background information for this item as contained in the member packet. Mr. Wilkes stated that feedback was received via outreach as well as online surveys. Some of the highlights of the presentation were: Feedback was generally positive, of those who did not use YCAT 43% stated that the travel takes too long, suggested improvements: bus stop amenities and better info on how to use transit. No action required; no action taken.

No. 4: Discussion and or action regarding the adoption of YCIPTA's Strategic Plan for FY2022-26 presented by Ehren Bingaman from TransPro Consulting. Action required.

Mr. Bingaman provided some background information for this item as contained in the member packet. Ms. Thorpe stated that the plan was very organized and clear. She further stated that it was a good idea to have reports quarterly to Board.

Dr. Sabath expressed concern regarding accountable parties and staff needed to complete tasks. Mr. Bingaman stated that the plan was made mindful of size of organization and with the knowledge that staff still need provide day to day service.

Ms. Thorpe requested to hear Ms. Kreger's perspective of the plan. Ms. Kreger stated that it was a pleasure working through Mr. Bingaman and his team. Ms. Kreger stated that she was pleased to have a working document to use learn and track and progress. Ms. Kreger further stated that this would assist in showing community YCATs value; especially if YCIPTA plans on getting the transit tax.

Motion (Cabrera/Killman): To approve as presented. Voice Vote: Motion Carries, (9-0).

No. 5: Discussion and or action regarding increasing of Member Entity Dues. Possible action required.

Ms. Thorpe had an inquiry regarding discussion and action item no. 3. Ms. Thorpe inquired regarding bus pass sales being moved and where the potential location would be. Mr. Wilkes stated that potentially it would be at the Hotel del Sol but that this was long term proposal within the next two to three years.

Ms. Kreger provided some background information for this item as contained in the member packet. Some of the highlights are as follows:

- The member entity dues had not been increased since YCIPTA formed.
- More funds were needed for the future building.
- In the future, staff was looking at the transit tax.
- Staff was also looking at other partnerships.

Ms. Thorpe stated that she wanted to see the totality of expenses and revenues; to see the full picture in context of expenditures.

Mr. Rodriguez stated that he would support discussion of an increase but that putting forward 25% increase would be difficult.

Dr. Sabath agreed with Mr. Rodriguez and further stated that both he and Ms. Zambrano's institutions were facing a 25% budget cut. Dr. Sabath further stated that the timing was not good but recognized the need for it. Dr. Sabath concluded with stating that he certainly needed more information.

No action required; no action taken.

No. 6: Discussion and or action regarding the YCAT Maintenance Updates. No action required.

Mr. Cromwell provided the report as contained in the member packet.

Ms. Thorpe questioned the "late to first stop" and the "logging out early" numbers. Mr. Cromwell stated that these numbers do not reflect being physically late to the stop but rather logging in/out of the farebox. Ms. Thorpe stated that staff needed more farebox training.

No action taken; no action required.

No. 7: Discussion and or action regarding the YCIPTA Shelter and Bus Stop Permit status report. No action required. *Placeholder on agenda – No Updates at this time.*

No action required; no action taken.

PROGRESS REPORTS:

No. 1: Operations Manager Report – Oliver Cromwell, General Manager – RATP Dev. *No action required.*

Mr. Cromwell provided the report as contained in the member packet. No action taken; no action required.

No. 2: Transit Director Report – Shelly Kreger, YCIPTA Transit Director. No action is required.

Ms. Kreger provided the report as contained in the member packet. Ms. Kreger mentioned an accident that occurred; no injuries with the other vehicle running a red light. No action taken; no action required.

No. 3: Transit Ridership – Carol Perez, Transit Operations Manager. No action is required.

Ms. Perez provided the report as contained in the member packet. No action taken; no action required.

No. 4: Financial Report – Chona Medel, YCIPTA Financial Services Operations Manager. *No action is required.*

Ms. Kreger provided the report as contained in the member packet; Ms. Medel was not available to present. No action taken; no action required.

SCHEDULE NEXT MEETING DATE AND IDENTIFY AGENDA ITEMS:

<u>April 26, 2021</u> Short Range Transit Plan FY2019-2020 Performance Report

ADJOURNMENT

There being no further business to come before the Authority, the meeting was adjourned at 2:54p.m.

YUMA COUNTY INTERGOVERNMENTAL TRANSPORTATION AUTHORITY

Adopted this______,2021, Agenda Item_____.

Carol Perez, Board Secretary



Yuma County Intergovernmental Public Transportation Authority

2715 East 14th Street, Yuma, AZ 85365-1900, Telephone: 928-539-7076 Fax: 928-783-0309, email: <u>info@ycipta.az.gov</u>, Web: <u>www.ycipta.az.gov</u>

May 19, 2021

Discussion and Action Item 1

To:	Yuma County Intergovernmental Public Transportation Authority
	Board of Directors
From:	Shelly Kreger, Transit Director
Subject:	Discussion and or action regarding the YCIPTA/YMPO Short Range Transit Plan presented by Steve Wilks from IBI Group

<u>Requested Action:</u> Staff recommends that the Yuma County Intergovernmental Public Transportation Authority Board of Directors approve the adoption of the YCIPTA/YMPO Short Range Transit Plan.

<u>Background and Summary:</u> Federal statutes require that the YMPO, in partnership with the state and with local agencies, develop and periodically update a Long-Range Regional Transportation Plan (RTP), and a Transportation Improvement Program (TIP) which implements the RTP by programming federal funds to transportation projects contained in the RTP. In order to effectively execute these planning and fund programming responsibilities, YCIPTA receives federal funding through the TIP and is required to prepare, adopt, and submit an SRTP to YMPO, the State and FTA. SRTPs are usually funded in part by FTA Sections 5303, 5304, and/or 5307 funds. In this case, YCIPTA and YMPO cooperatively worked together to achieve and develop the SRTP.

Steve Wilkes from IBI Group will be giving a presentation on the final SRTP and key highlights.

Financial Impacts: None.

Budgeted: N/A

<u>Recommended Motion:</u> Staff recommends that the Yuma County Intergovernmental Public Transportation Authority Board of Directors approve the adoption of the YCIPTA/YMPO Short Range Transit Plan.

Yuma County Intergovernmental Public Transportation Authority Board Of Directors Dr. Michael Sabath – Chairman - Northern Arizona University, Jerry Cabrera – Vice Chairman - City of Somerton, Ralph Velez – Sec/Treas - City of San Luis, Philip Rodriguez – City of Yuma, Larry Killman – Town of Wellton, Brian Golding, Sr.-Quechan Tribe, , Paul Soto – Cocopah Tribe, Susan Thorpe – Yuma County, Susan M. Zambrano - Arizona Western College

Legal Counsel Review: N/A

Attachments: SRTP Presentation and Final SRTP.

For information regarding this agenda item, please contact Shelly Kreger via email to: <u>skreger@ycipta.az.gov</u> or call 928-539-7076, extension 101.

Approved for submission:


Justan

Shelly Kreger Transit Director

Yuma County Intergovernmental Public Transportation Authority Board Of Directors Dr. Michael Sabath – Chairman - Northern Arizona University, Jerry Cabrera – Vice Chairman - City of Somerton, Ralph Velez – Sec/Treas - City of San Luis, Philip Rodriguez – City of Yuma, Larry Killman – Town of Wellton, Brian Golding, Sr.-Quechan Tribe, , Paul Soto – Cocopah Tribe, Susan Thorpe – Yuma County, Susan M. Zambrano - Arizona Western College

Shelly Kreger, Transit Director





SHORT RANGE TRANSIT PLAN

YCIPTA Board of Directors



May 24, 2021

11

- Overview of Work Plan (recap)
- Existing Transit Services
- Outreach/Consultation & Community Survey – What We Heard?
- Service Enhancements An Eye on the Future
- Financial Plan





2

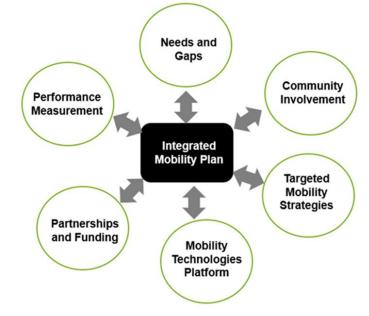
Short Range Transit Plan

- To determine how public transit may better meet the short-term and longer-term needs of the community
- An Action Plan to guide the implementation of transit service improvements over the next 5+ year period.

Analysis of Services:

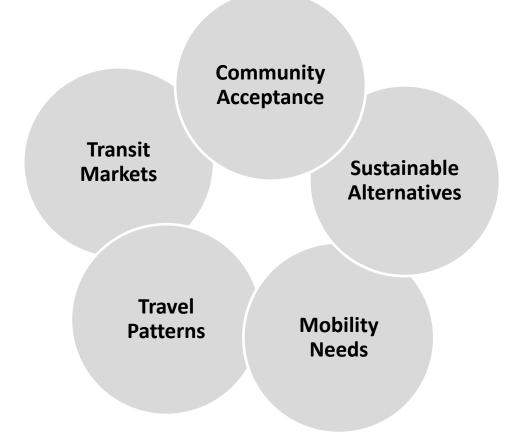
- Fixed route
- OnCall (Demand Response)
- Vanpool Program



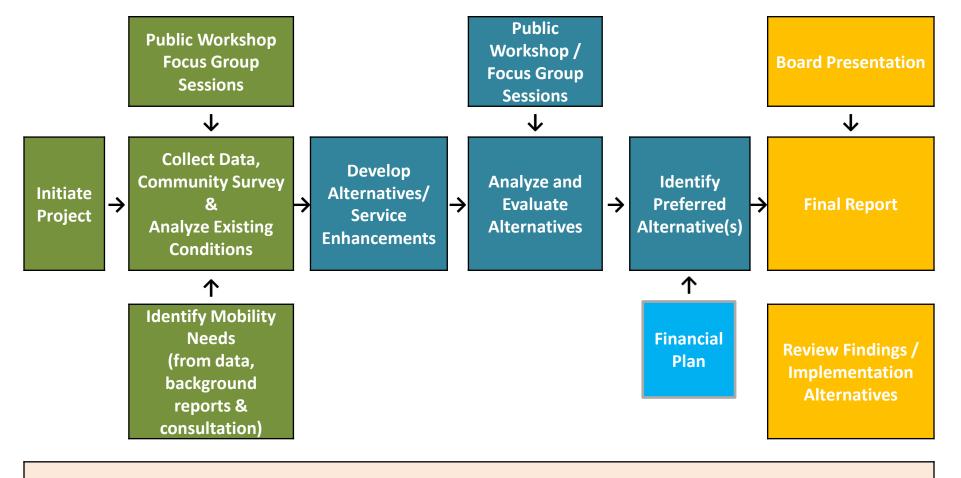


Project Understanding & Approach – Key Considerations

- Problem identification what is working and what is not?
- What are the County's unmet mobility needs? Regional needs?
- What are the key local and regional origin & destinations?
- What are the critical markets in the study area?
- What kind of service is justified for the study area? Future service requirements?
- What does the community want?



Workflow

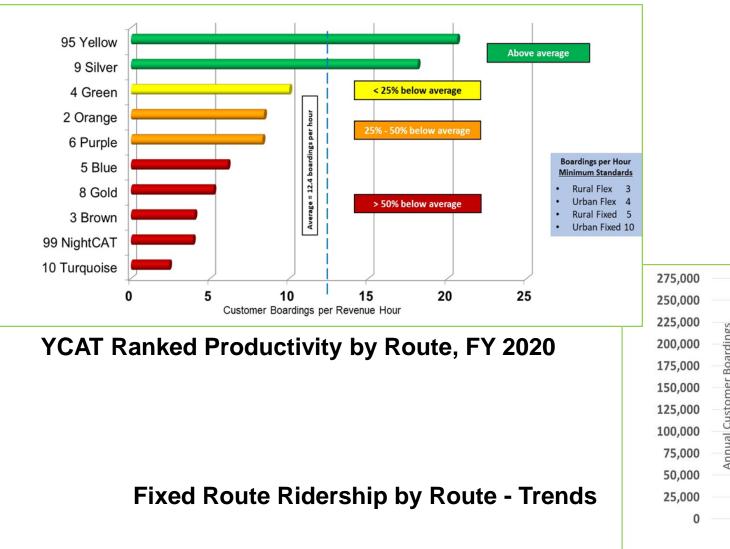


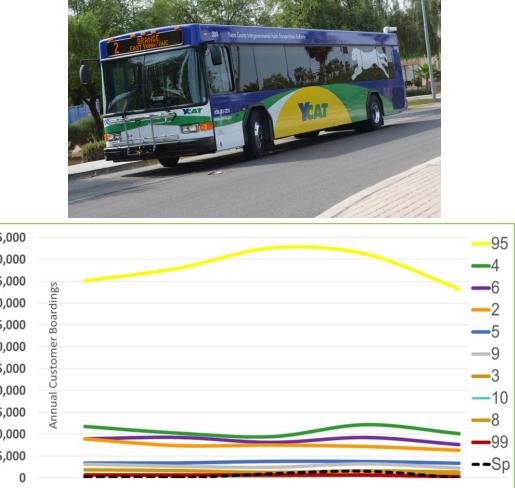
Stakeholder Consultation

I B I

YCAT– Fixed Route

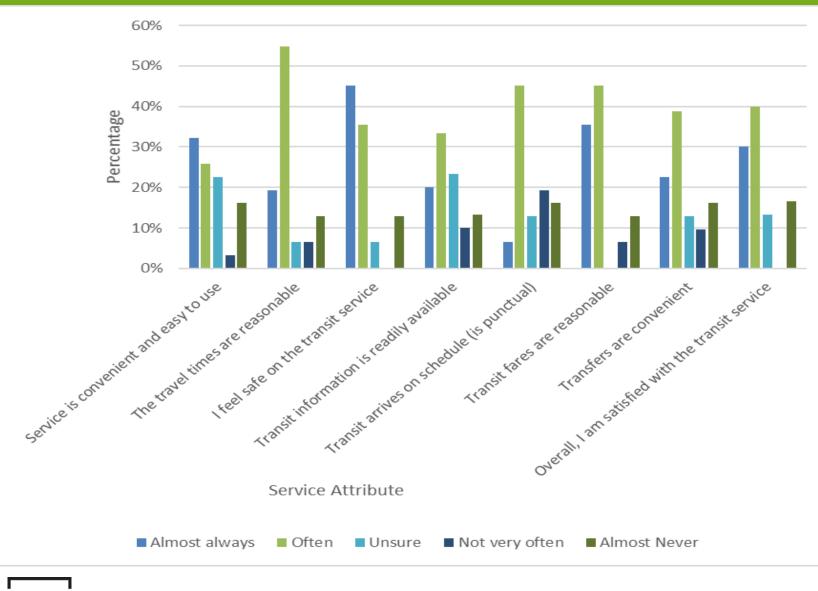
B





16^{Short Range Transit Plan}

OUTREACH/CONSULTATION & COMMUNITY SURVEY – WHAT WE HEARD?



B

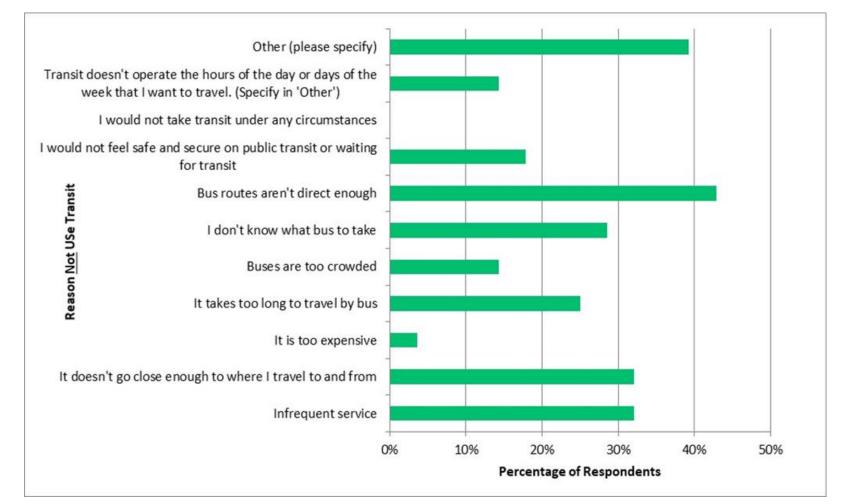
<u>Current Service</u> <u>Attributes:</u>

- All received favorable ratings
- Drivers & staff viewed favorably

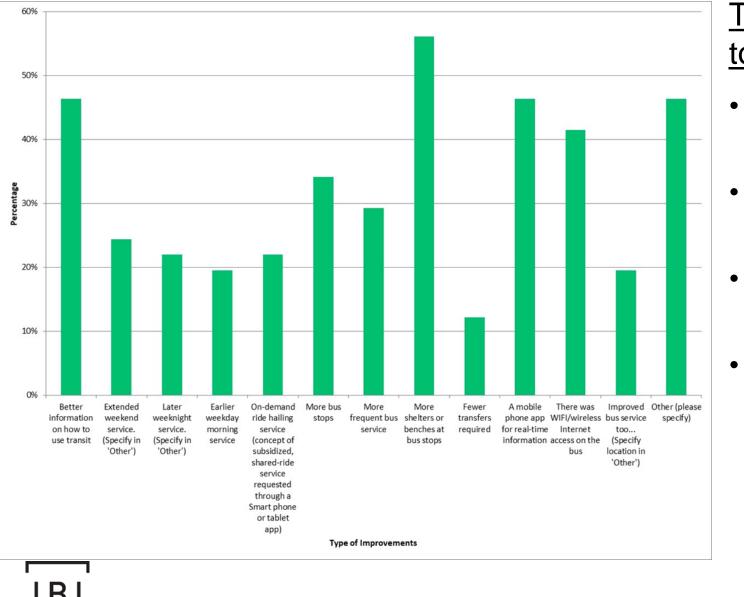
COMMUNITY SURVEY - WHAT WE HEARD? (cont.)

If NOT Use, Why Not?

- Bus routes aren't direct enough (43%)
- Not go close enough to where travel to and from (32%)
- Infrequent service (32%)
- Don't know what bus to take (29%)
- It takes too long to travel by bus (25%)



COMMUNITY SURVEY - WHAT WE HEARD? (cont.)




<u>Type of Improvements Would Like</u> <u>to See:</u>

- More shelters or benches at bus stops (56%)
- Better information on how to use transit (46%)
- A mobile app for real-time information (46%)
- Other (46%)
 - Later evening service
 - $\circ~$ Sunday service
 - Improved service to MCAS & Yuma Proving Grounds
 - Improved service Foothills

OPPORTUNITIES

Expand mobility options where gaps exist in the transit network and to locations not easily served by fixed-route transit (First-Last Mile solutions).



Why and When Flex & PMoD services are implemented:

- When regular service is not available (late nights & weekends)
- Extend service to lower-density suburban & rural areas
- Provide better connections to higher capacity transit services
- Potential to replace lower productive routes
- Destination specific MCAS & YPG
- Supplement OnCall / Paratransit service

2∩Short Range Transit Plan

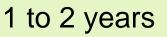
10

SERVICE ENHANCEMENTS – AN EYE ON THE FUTURE

- Near Term Focus on Incremental Improvements
 - o Restore late afternoon schedule integrity
 - Mitigate selected overcrowding on board YCAT buses
 - o Consolidate timetables
 - Adjust FLEX coverage to reach new customers
 - Expand on-street presence and customer amenities at West Yuma Transit Hub (WYTH)

• Full System Restructuring Concepts

- East Side Service Redesign
- Central Yuma Grid Network
- $\circ~$ US 95 Corridor Service Integration
- Quechan Reservation Service Improvements



3 to 5 years

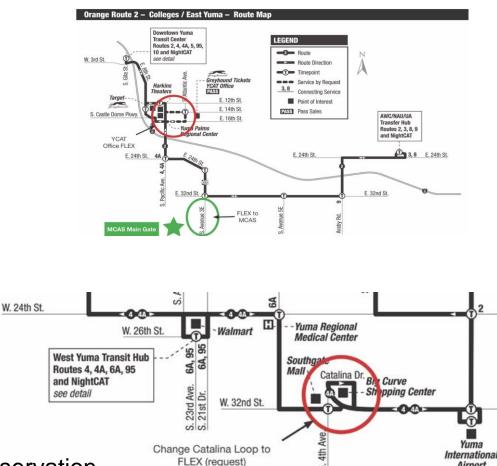
NEAR TERM SERVICE IMPROVEMENTS

Orange 2 – FLEX Zone Modifications

- Extend FLEX coverage to MCAS gate on Avenue 3E one mile south of 32nd Street
- Discontinue FLEX coverage to YCAT office and relocate pass sales outlet
- **Green 4A Catalina Loop FLEX**
 - Convert fixed route coverage to FLEX deviation
 - Provides more running time to address chronic schedule adherence concerns
 - Integrate Blue 5 & Turquoise 10
 - Common timetable \bigcirc

B

- Increase capacity for FLEX option on Quechan Reservation
- Extend additional trips to Andrade Port of Entry and/or El Centro
- Yellow 95 Capacity Increase
 - Add PM trip to accommodate student ridership on school days



Airport

E. 24th St

E. 32nd St.

EAST SIDE SERVICE REDESIGN

Consolidate Orange 2 and Brown 3 into a common line

 Fixed route coverage between West Yuma transit hub and Foothills Branch Library via 32nd Street and the AWC/NAU/UA campus.

Convert Gold 8 to I-8 Express to Downtown Yuma

- Key stops in Wellton, Ligurta, Foothills Branch Library, South Fortuna Road, AWC/NAU/UA campus, and 16th Street.
- Operate via E 16th Street and Redondo Center Drive to DYTC.

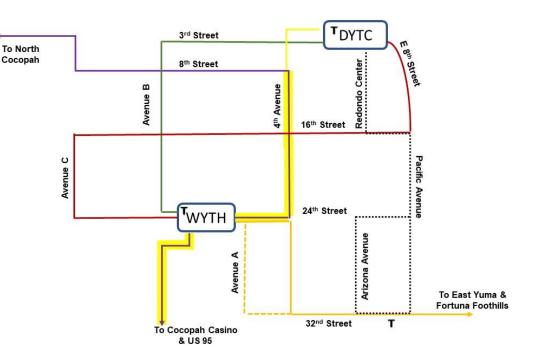
• Expand FLEX zone coverage in East Yuma and Fortuna Foothills

 First-last mile feeder connections to local DYTC Orange 2 & Gold 2X fixed routes within a 48square mile zone bounded north-south by 24th and 32nd Streets, and east-west by Avenues AWU/NAU/UA 1-8 T Campus 3E and 15E East 24th Street WYTH Avenue Phone app-based "e-hail" on-demand service 1-8 To Ligurta & Wellton South Avenue 32nd Street Cielo Verde З Т Foothills A fresh product design may stimulate Walmar Branch T Library ridership by improving connectivity FLEX Zone South Orange 2 15E and reducing transit travel times. Gold 2X E County 14th Street

13

CENTRAL YUMA "DUAL-HUB" GRID NETWORK

- Provide high-frequency transit connection between Downtown and West Yuma transit centers on 4th Avenue
 - Shift Purple 6 from Avenue A to 4th Avenue between 8th and 24th Streets
 - Coordinate Yellow 95 and Purple 6 schedules between 8th Street and WYTH
 - Upgrade frequency to 15 minutes south of 8th Street
 - Upgrade frequency to 30 minutes on 8th Street to North Cocopah with FLEX option on Reservation
- Focus capital improvements at 11 priority locations
 - West Yuma Transit Hub (WYTH) expand on-street presence on W 26th Street currently the busiest stop in the YCAT system
 - Downtown Yuma Transit Center (DYTC) under development
 - Five southbound bus stops on 4th Avenue at 3rd, 8th, 10th, 19^{th,} and 24th Streets
 - Two northbound bus stops on 4th Avenue at 18th and 24th Streets
 - Two westbound bus stops on 24th Street at Avenue A and 21st Drive
- Replace Green 4/4A loop circulator with a grid network:
 - $\circ~$ East-west lines on 3rd/8th, 16th, 24th and 32nd Streets
 - North-south coverage on Pacific Avenue and Avenue B
- Initiate new Red 7 via 16th Street



Applies industry best practices to YCAT service design.

Focuses fixed route resources in higher density area

US 95 CORRIDOR SERVICE INTEGRATION

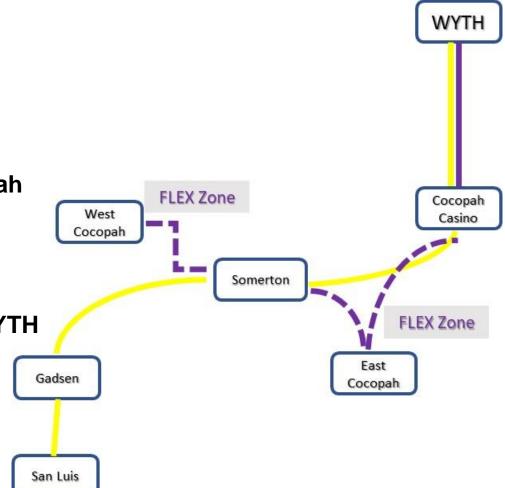
Coordinate Purple 6 and Yellow 95 schedules

- o 15-minute trunk line between WYTH and Somerton via Cocopah Casino
- \circ $\,$ 30-minute branch service to West Cocopah and East Cocopah Reservation $\,$
- \circ 30-minute branch service to Gadsden and San Luis
 - Continue selected trips via AWC San Luis Center, ACCT Call Center
- Maintain connectivity between North, East and West Cocopah Reservation lands
 - Improve frequency to 30 minutes
 - Expand FLEX option on Reservation

Replace Silver 9 with Yellow 95 - Orange 2 connection at WYTH

 \circ $\,$ Greater travel flexibility for San Luis, Gadsden and Somerton students

Improves service frequency for many YCAT customers.
 Improves customer travel experience by balancing passenger loads between existing routes.
 Invests resources in YCAT's most successful fixed route market.



. | B I

QUECHAN RESERVATION SERVICE IMPROVEMENTS

- Improving the Blue 5 headway to the Andrade Port of Entry to hourly (currently every two hours)
- Expanding the reach of the fixed route services on the Reservation with PMoD feeder connections
- Introducing on-demand subsidized shared ride taxi/TNC service on the Reservation to reduce dependence on personal vehicles and supplement YCAT bus service
- Increasing Turquoise 10 service to El Centro to five days per week (currently three days)



ON-DEMAND/CONSUMER CHOICE – PILOT PROGRAM

Expand mobility options where gaps exist in the transit network and to locations not easily served by fixed-route transit (First-Last Mile solutions).

- **1.** Quechan Reservation
- **2.** East County



- Customers can book trips right from their smartphone, instantly—or call in for reservation service.
- Cost effectiveness and enhanced customer experience borne out by analysis and peer experience.








OPERATIONS & CAPITAL - FINANCIAL PLAN – FY 2019–20 through FY 2025–26

Revenues	FY 2019-20	FY 2020-21	FY 2021-22	FY 2022-23	FY 2023-24	FY 2024-25	FY 2025-26
Total Revenues	\$8,794,027	\$14,678,396	\$6,460,898	\$5,971,830	\$5,991,090	\$6,002,688	\$6,014,633
Expenditures							
Total Operations	\$4,762,724	\$5,837,891	\$5,961,043	\$6,151,255	\$6,347,538	\$6,550,086	\$6,759,097
Multi-Modal Transit Center (Hotel Del Sol)	\$132,463	\$1,183,965	\$1,183,965	\$0	\$0	\$0	\$0
West Yuma Transit Hub Improvements	\$0	\$0	\$0	\$0	\$0	\$100,000	\$0
Bus Stop Improvements	\$0	\$243,471	\$0	\$250,000	\$0	\$0	\$0
Support Vehicle Replacement	\$0	\$0	\$204,000	\$0	\$0	\$0	\$105,000
Vehicle Replacement	\$1,500,000	\$3,950,000	\$0	\$1,320,000	\$0	\$0	\$320,000
Total Capital	\$1,632,463	\$5,377,436	\$1,387,965	\$1,570,000	\$0	\$100,000	\$425,000
Total Expenditures	\$6,395,187	\$11,215,327	\$7,349,008	\$7,721,255	\$6,347,538	\$6,650,086	\$7,184,097
Balance: Revenues minus Expenditures	\$2,398,840	\$3,463,069	-\$888,110	-\$1,749,426	-\$356,449	-\$647,398	-\$1,169,464





SHORT RANGE TRANSIT PLAN

THANK YOU


YCIPTA Board of Directors



May 24, 2021

29







YCIPTA/YMPO Short Range Transit Plan

May 2021

Submitted to Yuma County Intergovernmental Public Transportation Authority and Yuma Metropolitan Planning Organization By IBI Group



YCIPTA/YMPO SHORT RANGE TRANSIT PLAN (SRTP) FY 2021-2025

FINAL REPORT

MAY 2021

YCIPTA Board of Directors

Name	Representing Jurisdiction
Susan Thorpe	Yuma County
Phillip Rodriguez	City of Yuma
Dr. Michael Sabath	Northern Arizona University
Susanna Zambrano	Arizona Western College
Ralph Velez	City of San Luis
Jerry Cabrera	City of Somerton
Brian Golding, Sr.	Quechan Tribe
Paul Soto	Cocopah Tribe
Larry Killman	Town of Wellton

YCIPTA Staff: Shelly Kreger, Transit Director; Carol Perez, Operations Manager; Chona Medel, Financial Services Operations Manager

YMPO Staff: Paul Ward, Executive Director

Consultant Staff:

IBI Group: William Delo, Steve Wilks, David Sharfarz

Michael Baker International: Derek Wong, Rick Williams

The preparation of this SRTP has been funded in part by a grant from the United States Department of Transportation (USDOT), through Section 5304 of the Federal Transit Act. The contents of this SRTP reflect the views of the Yuma County Intergovernmental Public Transportation Authority (YCIPTA), and are not necessarily those of USDOT, the Federal Transit Administration (FTA), or the Yuma Metropolitan Planning Organization (YMPO). YCIPTA is solely responsible for the accuracy of information presented in this SRTP.

Civil Rights Compliance. In compliance with Title VI regulations of the Civil Rights Act of 1964, no person in the United States of America shall, on grounds of race, color, or national origin, be excluded from participating in, or denied the benefits of, or be subject to discrimination under any program or activity receiving federal financial assistance. YCIPTA must ensure that federally supported transit service and related benefits are distributed in an equitable manner. YCIPTA has certified that it is in compliance with Title VI regulations.

Table of Contents

EXECUTIVE SUMMARY	1
1.0 INTRODUCTION	1
1.1 Context	1
1.2 Study Process	3
1.3 Plan Organization	4
2.0 MARKET ANALYSIS	5
2.1 Demographic Profile	5
2.1.1 Population	5
2.1.2 Age	6
2.1.3 Salient Socio-Economic Characteristics	7
2.2 Summary	10
3.0 SURVEY RESEARCH	12
3.1 Community Survey	12
3.1.1 Community Survey Results	13
3.1.2 Summary	25
4.0 GOALS, OBJECTIVES AND PERFORMANCE EVALUATION	28
4.1 Organizational Goals and Objectives	28
4.2 Service Design Criteria	30
4.3 Performance Monitoring and Evaluation Framework	31
4.4 Performance Metrics	32
4.4.1 Fixed Route Performance Indicators	33
4.4.2 OnCall Performance Metrics	35
5.0 EXISTING TRANSIT SYSTEM	37
5.1 History	37
5.2 Organization	39
5.3 Service Area	40
5.4 Capital Assets	42
5.5 Fixed Route System	43
5.5.1 System Performance	45
5.5.2 Route Descriptions	48
5.5.3 Ridership and Productivity	55
5.5.4 Route Analysis	59
5.5.5 Revenue Analysis	71
5.6 OnCall Demand Response Service	73
5.6.1 OnCall System Performance	75

SHORT RANGE TRANSIT PLAN Prepared for the Yuma County Intergovernmental Public Transportation Authority (YCIPTA) and the Yuma Metropolitan Planning Organization (YMPO)

5.6.2 OnCall Ridership and Productivity	79
5.6.3 OnCall Revenue Analysis	79
5.7 Vanpool Program	80
5.8 Financial Analysis - Funding	81
5.8.1 Local Transit Funding Sources	82
5.8.2 Federal Revenue Sources	83
5.9 YCAT Maintenance Facility, Offices, and Bus Yard	
5.10 Hotel Del Sol Multimodal Transportation Center	
6.0 PEER REVIEW and MoD INNOVATIVE PRACTICES	91
6.1 Peer Review	91
6.2 Mobility on Demand Innovative Practices	
7.0 RECOMMENDED SERVICE PLAN	96
7.1 Targeted Service Improvements - FY 2022-2023	
7.1.1 Orange 2 FLEX Zone Modification	97
7.1.2 Green 4A Catalina Loop Conversion from Fixed Route to FLEX	
7.1.3 Yellow 95 – School Day Capacity Increase	
7.1.4 Blue 5 and Turquoise 10 – Schedule Coordination	
7.1.5 Quechan Reservation Service Improvements	
7.2 Near Term Improvements – FY 2023 – 2024	
7.2.1 Blue 5 Improved Headway to Andrade Port of Entry	
7.2.2 On-Demand/Consumer Choice (Microtransit) Feeder Demonstration	
7.3 Short-Range Improvements - FY 2025 – 2026	
7.3.1 Personal Mobility on Demand (PMoD) Demonstration	
7.3.2 Expand Turquoise 10 Service Span	104
7.3.3 Central Yuma Route Restructuring	
7.3.4 US 95 South Corridor Service Integration	
7.3.5 East County Redesign	
7.4 Cost Estimates and Total Revenue Vehicle Hours for Service Improvements	111
8.0 FINANCIAL PLAN	114
8.1 Operating and Capital Expenditures	114
8.2 Local Transit Funding Sources	115
8.2.1 Fare Revenues	115
8.2.2 Advertising Revenue	115
8.2.3 Direct Non-Operating Revenues	116
8.3 Federal Revenue Sources	117
8.3.1 FTA Section 5307 Urbanized Area Formula Funding Program	118

ii 34

9.0 Technology		126
8.5 Conclusion		121
8.4 Transportation	Management Area Designation Implications	119
8.3.4 FTA Section	on 5311 Rural Area Formula Funding Program	119
8.3.3 FTA Section	on 5310 Enhanced Mobility for Seniors and Individuals with Disabilities	119
8.3.2 Surface Tr	ansportation Block Grant (STBG) Program	119

Appendix A: Community Survey Instrument

Appendix B: Consultation/Engagement – Meeting Notes & Presentation Material

Appendix C: Compiled Boardings and Alightings by Route and Direction

SHORT RANGE TRANSIT PLAN Prepared for the Yuma County Intergovernmental Public Transportation Authority (YCIPTA) and the Yuma Metropolitan Planning Organization (YMPO)

EXECUTIVE SUMMARY

The Short Range Transit Plan (SRTP) is an action plan developed to guide the implementation of transit service improvements over the next 5+ years. A SRTP of the Yuma County Intergovernmental Public Transportation Authority (YCIPTA) transit routes is important to improve the efficiency of service, address future land use development and transportation investments, and enhance connectivity to regional bus services. Overall, the analysis has culminated in recommendations for transit route revisions that would address future population growth and transit demand, transit-dependent needs, connectivity, and anticipated financial revenue and transit investment opportunities.

The service plan maximizes the performance of existing services while responding to additional community mobility needs. The focus of the recommendations is to concentrate service on strong routes to provide a foundation for increasing ridership and generating more fare revenue, while also preserving in areas with lower ridership potential.

Most importantly, the plan responds to key issues identified by YCIPTA customers and others to create a system that will be more attractive to new riders in the years to come. The study process has included a great deal of outreach and facilitation with the public and key regional stakeholders. The service plan reflects input received from a variety of activities, including virtual public and stakeholder workshops and a community survey.

The SRTP final report is presented in nine chapters.

CHAPTER 2 – MARKET ANALYSIS: provides an overview of the Yuma region study area including key community and demographic characteristics.

CHAPTER 3 – SURVEY RESEARCH: provides a summary of community survey results.

CHAPTER 4 – GOALS and PERFORMANCE STANDARDS: presents YCIPTA mission statements and goals. Further, provides a primer on transit performance measurement and fixed route and paratransit performance metrics.

CHAPTER 5 – OVERVIEW of TRANSIT SYSTEM: provides a comprehensive evaluation of existing fixed-route and demand response services including operational and financial performance and opportunities for enhancements.

CHAPTER 6 – PEER REVIEW and MoD INNOVATIVE PRACTICES: This chapter presents an overview of peer properties highlighting YCIPTA's operational and financial performance relative to a select number of peer agencies. Also provided is a brief discussion of Mobility on Demand (MoD) Innovative Practices.

CHAPTER 7 – RECOMMENDED SERVICE PLAN: presents a recommended system concept, service design guidelines, performance metrics, recommended network, timetables, and system resource requirements including budget – five-year operating financial plan and capital improvement program.

CHAPTER 8 – FINANCIAL PLAN: presents an overview of funding sources derived from fare revenues generated by the various service modes as well as local, state and federal grant subsidy programs.

CHAPTER 9 – TECHNOLOGY: provides a commentary on select technologies under the following broad categories: Trip planning and passenger communications; Multi-modal trip planning; Electronic ticketing and fare collection systems; and Operations and fleet management.

Evaluation of Existing Fixed-Route Transit Services: Chapter 5 provides a comprehensive evaluation of existing YCIPTA fixed-route transit services including operational performance and opportunities for enhancements.

Historical operating statistics and key performance indicators of the fixed route system for the past five years are presented in Exhibit ES.1.

FY	Total Operating	Fare Revenue	Net Operating	Annual	Passenger	Revenue	Revenue	Peak	Service Area
Fĭ	Cost	Fare Revenue	Cost	Boardings	Miles	Vehicle Hours	Vehicle Miles	Vehicles	Population
2016	\$3,557,074	\$531,536	\$3,025,538	425,575	4,725,801	37,593	842,228	16	195,751
2017	\$3,729,271	\$418,124	\$3,311,147	421,396	4,711,129	37,906	842,094	16	195,751
2018	\$3,091,017	\$416,688	\$2,674,329	437,956	4,512,988	37,408	835,223	14	195,751
2019	\$4,547,418	\$415,121	\$4,132,297	458,831	4,407,592	36,133	778,830	14	195,751
2020	\$4,462,015	\$325,093	\$4,136,922	377,419	3,811,932	36,500	800,561	14	195,751
Key P	erformance	Indicators							
FY	Total Cost per Boarding	Average Fare	Farebox Recovery	Net Cost per Boarding	Net Cost per Revenue Hour	Boardings per Revenue Hour	Annual Boardings per Capita	Annual Boardings per Peak Vehicle	Average Trip Length
2016	\$8.36	\$1.25	14.9%	\$7.11	\$80.48	11.3	2.2	26,598	5.6
2017	\$8.85	\$0.99	11.2%	\$7.86	\$87.35	11.1	2.2	26,337	5.6
2018	\$7.06	\$0.95	13.5%	\$6.11	\$71.49	11.7	2.2	31,283	5.4
2019	\$9.91	\$0.90	9.1%	\$9.01	\$114.36	12.7	2.3	32,774	5.7
2020	\$11.82	\$0.86	7.3%	\$10.96	\$113.34	10.3	1.9	26,959	4.8
Opera	ting Statistic	s by Servic	e Day						
		Ridership			Revenue Hours			Peak Vehicles	
FY	Average Weekday	Average Saturday		Average Weekday	Average Saturday		Weekday	Saturday	
2016	1,554	527		134	57		16	9	
2017	1,530	522		140	53		16	8	
2018	1,621	520		134	52		14	9	
2019	1,680	652		134	54		14	9	
2020	1,525	550		134	54		14	9	
Perfor	mance Indic	ators by Se	ervice Day						
	Rid	ership Producti	vity	v	ehicle Productiv	ity		Operating Days	
FY	Average Weekday	Average Saturday		Average Weekday	Average Saturday		Weekday	Saturday	
2016	11.6	9.2		97	59		256	51	
2017	10.9	9.8		96	65		251	53	
2018	12.1	10.0		116	58		253	52	
2019	12.5	12.1		120	72		251	52	
2020	11.4	10.2		109	61		252	52	

Exhibit ES.1. Fixed Route System Performance, FY 2016 – FY 2020

Source : National Transit Database Annual Agency Profiles, FY 16-19; NTD Report (rev. 5), FY 20

Recent ridership trends are reflected in complementary key performance indicators – total annual boardings and total annual passenger miles traveled. Total boardings (pre-pandemic) trended positive over the past five years while total passenger miles traveled trended negative. YCAT experienced modest ridership growth between July 2015 and February 2020. Total boardings increased cumulatively 7.8% between FY 2016 and FY 2019, averaging 1.95% annually over four fiscal years. FY 2020 ridership increased 2.4% through the initial eight months of FY 2020 (February)

However, the COVID-19 emergency triggered a sharp decline with year-over-year monthly decreases of 35% in March and 70-75% in April, May and June 2020. Consequently, FY 2020 ridership of 377,419 total boardings reflects a 17.7% decline from the prior year FY 2019. In contrast, total passenger miles traveled declined by cumulatively 6.7% from FY 2016 to FY 2019, averaging 1.7% annually over four fiscal years. Due to the COVID-19 emergency, total passenger miles traveled declined by 13.5% in FY 2020.

FY 2019 service productivity by route is displayed in Exhibit ES.2. Productivity is skewed with just two of 10 routes operating above the system average of 12.4 passengers per revenue hour. Moreover, five routes are substantially less productive than the system average.

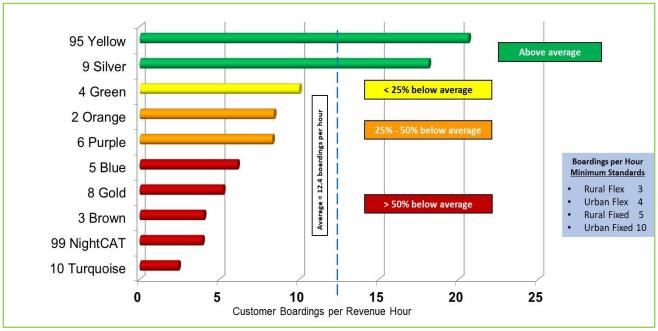


Exhibit ES.2. Service Productivity by Route, FY 2019

OnCall: Historical operating statistics and key performance indicators of the OnCall system for the past five years are presented in Exhibit ES.3.

FY	Total Operating Cost	Fare Revenue	Net Operating Cost	Annual Boardings	Passenger Miles	Revenue Vehicle Hours	Revenue Vehicle Miles	Peak Vehicles	Service Area Population
2016	\$200,155	\$7,949	\$192,206	7,505	52,856	4.198	65,856	3	195,751
2017	\$205.910	\$9,338	\$196,572	8,696	72,780	4.181	76,145	3	195,751
2018	\$233,870	\$6,778	\$227,092	7,933	71,720	4,260	68,964	3	195,751
2019	\$239,203	\$2,754	\$236,449	11,722	105,498	5,117	96,824	4	195,751
2020	\$230,957	\$1,094	\$229,863	10,438	93,942	4,244	82,744	4	195,751
Key Perf	ormance Inc	licators	. ,	,	,	,	,		,
FY	Total Cost per Boarding	Average Fare	Farebox Recovery	Net Cost per Boarding	Net Cost per Revenue Hour	Boardings per Revenue Hour	Annual Boardings per 100 Residents	Annual Boardings per Peak Vehicle	Average Trip Length
2016	\$26.67	\$1.06	4.0%	\$25.61	\$45.79	1.8	3.8	2,502	0.8
2017	\$23.68	\$1.07	4.5%	\$22.60	\$47.02	2.1	4.4	2,899	1.0
2018	\$29.48	\$0.85	2.9%	\$28.63	\$53.31	1.9	4.1	2,644	1.0
2019	\$20.41	\$0.23	1.2%	\$20.17	\$46.21	2.3	6.0	2,931	1.1
2020	\$22.13	\$0.10	0.5%	\$22.02	\$54.16	2.5	5.3	2,610	1.1
Operating	g Statistics b	by Service	Day						
	Aver	age Daily Ride	rship	Da	aily Revenue Ho	urs	D	aily Peak Vehicle	s
FY	Average Weekday	Average Saturday		Average Weekday	Average Saturday		Weekday	Saturday	
2016	28	6		15	5		3	1	
2017	33	5		15	6		3	1	
2018	30	8		16	4		3	1	
2019	44	12		19	6		4	1	
2020	39	10		16	4		4	1	
Performa	ance Indicate	ors by Serv	/ice Day						
	Ride	ership Product	ivity	V	ehicle Productiv	ity		Operating Days	
FY	Average Weekday	Average Saturday		Average Weekday	Average Saturday		Weekday	Saturday	
2016	1.9	1.2		9.3	6.0		256	51	
2017	2.2	0.8		11.0	5.0		251	53	
2018	1.9	2.0		10.0	8.0		253	52	
2019	2.3	2.0		11.0	12.0		251	52	
2020	2.4	2.5		9.8	10.0		253	52	

Exhibit ES.3. OnCall System Performance, FY 2016 – FY 2020

Source : National Transit Database Annual Agency Profiles, FY 16-19; NTD Report (rev. 5), FY 20

Recent ridership trends are reflected in complementary key performance indicators – total annual boardings and total annual passenger miles traveled. Both total boardings and passenger miles traveled trended positive since FY 2016. Total boardings increased 56% between FY 2016 four years through FY 2019, averaging 14% annually.

FY 2020 ridership increased 4.6% through the initial eight months of FY 2020 (February 2020); however, the COVID-19 emergency triggered a sharp decline with year-over-year monthly decreases of 21% in March, 61% in April 2020, 56% in May, and 43% in June 2020. Total FY 2020 ridership of 10,438 boardings reflect an 11% decline from the prior year FY 2019. Similarly, total passenger miles traveled increased proportionately from FY 2016 to FY 2019 but declined in FY 2020.

Vanpool Program: Vanpool program summary operating statistics and key performance indicators for the past five years are compiled in Exhibit ES.4. Total FY 2020 ridership was 68,423 commuters. The data reflects a stable program in terms of ridership and level of service.

Currently, Yuma Proving Ground (YPG) employees are the largest market served by the YCAT vanpools program. All YPG vanpools currently travel to/from the Yuma Proving Ground operated by the U.S. Army. The Yuma Proving Ground appears to be an ideal market for vanpools with its relative isolation, fixed work schedules, lack of midday travel demand, and the dispersed origins of vanpool commuters.

Annua	al Operatin	g Statistic	S						
FY	Total Operating Cost	Fare Revenue	Net Operating Cost	Annual Boardings	Passenger Miles	Revenue Vehicle Hours	Revenue Vehicle Miles	Peak Vehicles	Service Area Population
2016	\$346,651	\$230,680	\$115,971	65,434	2,019,565	8,090	360,817	34	195,751
2017	\$482,080	\$336,499	\$145,581	66,813	2,420,684	9,113	413,436	38	195,751
2018	\$374,182	\$369,539	\$4,643	67,622	2,203,991	10,274	463,782	34	195,751
2019	\$207,730	\$335,101	-\$127,371	67,922	1,971,108	9,833	388,856	33	195,751
2020	\$251,682	\$398,013	-\$146,331	68,423	1,911,685	10,698	394,412	35	195,751
Key P	erformanc	e Indicato	rs						
FY	Total Cost per Boarding	Average Fare	Farebox Recovery	Net Cost per Boarding	Net Cost per Revenue Hour	Boardings per Revenue Hour	Annual Boardings per 100 Residents	Annual Boardings per Peak Vehicle	Average Trip Length
2016	\$5.30	\$3.53	66.5%	\$1.77	\$14.34	8.1	33.4	1,925	5.6
2017	\$7.22	\$5.04	69.8%	\$2.18	\$15.98	7.3	34.1	1,758	5.9
2018	\$5.53	\$5.46	98.8%	\$0.07	\$0.45	6.6	34.5	1,989	4.8
2019	\$3.06	\$4.93	161.3%	-\$1.88	-\$12.95	6.9	34.7	2,058	5.1
2020	\$3.68	\$5.82	158.1%	-\$2.14	-\$13.68	6.4	35.0	1,955	4.8
Opera	ting Statis	tics by Sei	rvice Day						
	Aver	age Daily Ride	rship	Daily Revenue Hours			Daily Peak Vehicles		
FY	Weekday	Saturday	Sunday	Weekday	Saturday	Sunday	Weekday	Saturday	Sunday
2016	251	0	0	31	0	0	34	0	0
2017	284	3	0	40	2	0	38	2	0
2018	257	12	15	39	3	2	34	4	1
2019	258	16	12	37	3	2	33	3	1
2020	258	9	8	40	2	2	35	2	1
Perfor	mance Ind	dicators by	Service D	ay					
	Ride	ership Product	tivity	Ve	hicle Producti	vity	C	perating Day	/S
FY	Weekday	Saturday	Sunday	Weekday	Saturday	Sunday	Weekday	Saturday	Sunday
2016	8.1	0.0	0.0	7	0	0	261	2	0
2017	7.1	1.5	0.0	7	2	0	261	21	0
2018	6.6	4.0	7.5	8	3	15	260	40	20
2019	7.0	5.3	6.0	8	5	12	260	42	20
2020	6.5	4.5	4.0	7	5	8	262	49	40
Source .	National Trans	sit Databaso Au	nual Agency E	Profiles EV 16	10. NTD Ron	ort (rov 5) EV	20		

Exhibit ES.4.	Vanpool Program	Performance.	FY 2016 – FY 2020
	vanpoor rogram	i i circinanoo,	

Source : National Transit Database Annual Agency Profiles, FY 16-19; NTD Report (rev. 5), FY 20

Recommended Service Plan: Chapter 7 presents a phased five-year transition plan to redesign existing transit services to better respond to the mobility expectations and preferences of Yuma region residents, employees and visitors.

The Project Steering Committee considered a range of service alternatives for possible inclusion in the preferred five-year service plan described in this chapter. Initially, broad concepts were presented in narrative and tabular formats to build consensus regarding the direction, magnitude and pace of potential service improvements. Among the options considered were relatively minor adjustments targeting individual routes and schedules, as well as sector-based and systemwide restructuring consistent with changes implemented in 2014-2015 based on the prior SRTP.

- <u>Targeted improvements</u> address specific concerns typically affecting a single route or limited coverage area; for example: Overcrowding; chronic lateness; schedule gap; low frequency. The primary objective of targeted improvements is to keep the present system operating smoothly and maintaining defined standards for safety, reliability, and convenience.
- <u>System redesign</u> applies adopted service standards and industry best practices to improve multiple routes and many more YCAT customers. Preferred outcomes include: Faster transit travel times; expanded coverage; more direct routes patterned on the regional arterial street network; high frequency service on selected lines; and wider deployment of flexible microtransit and personal mobility on demand (PMoD) services to provide "first-last mile connections" to the fixed route system and increase mobility in unserved areas. The main objective of system redesign is to attract higher ridership and improve productivity by enhancing transit service quality.

The unique conditions caused by the Covid-19 pandemic are an important consideration and have a strong influence on the current short-range planning cycle. The pandemic triggered a dramatic ridership decline in the fourth quarter of FY 2020 and continuing into FY 2021; as well as new operational demands impacting YCAT personnel and budget. As of this writing, it is anticipated that pandemic conditions will continue through the end of FY 2021 and into FY 2022. Accordingly, the five-year preferred service plan recognizes these constraints by offering a relatively modest array of targeted service improvements during the initial two years FY 2022-2023, followed by several sector-based service redesign concepts for further consideration post-pandemic.

Targeted Service Improvements - FY 2022-2023

These improvements focus on fine-tuning the existing system while YCAT customers, employees and other stakeholders remain under pressure during the pandemic. The changes proposed do not require intensive pre-implementation resources and do not present adverse effects on YCAT customers. Incremental service improvement strategies include:

- Modify / expand FLEX service coverage to reach more potential customers
- Restore late afternoon schedule reliability on selected routes
- Prevent chronic overcrowding and customer pass-ups at schools or other locations
- Simplify customer information and system functionality

Near Term Improvements – FY 2023 – 2024

As described in Chapter 7, the following near-term improvements are targeted for implementation in FY 2023-2024: Blue 5 Improved Headway to Andrade Port of Entry; and a FLEX Microtransit Feeder Demonstration.

Short-Range Improvements - FY 2025 – 2026

Short-range improvements include:

- Personal Mobility on Demand (PMoD) Demonstration: A pilot project to determine the viability of on-demand shared ride taxi service on the Quechan Reservation would introduce a new direct travel option within the YCAT service area if either the trip origin or destination is on the Reservation.
- Expand Turquoise 10 Service Span.
- Central Yuma Route Restructuring: To complete the grid network of routes in the YCAT core service area to provide a solid foundation for future service span and frequency upgrades.
- US 95 South Corridor Service Integration: This multi-year proposal would integrate three YCAT routes into a common schedule based on a "trunk and branch" service design in the service area south of WYTH.
- East County Redesign: To consolidate three east-side routes (Orange 2, Brown 3, Gold 8) into a common line providing all-day local in the 32nd Street corridor and peak period limited stop service on the I-8 Freeway.

Exhibit ES.5 presents cost estimates of proposed service improvements and total revenue vehicle hours (RVH) by route and day of week, respectively.

Exhibit ES.5. Additional Cost of Proposed Service Improvements

Route	Description	Cost	Cost Assumptions
Targeted Improvements			
Orange 2	FLEX Zone Modification	\$0	No additional RVH required
Green 4A	Convert Catalina Loop from fixed route to FLEX deviation	\$0	No additional RVH required
Yellow 95	School Day Capacity Increase	\$29,563	2 hours x 180 days x \$82.12 per hour; assumes vehicle availability
Blue 5 / Turquoise 10	Schedule Coordination	\$0	No additional RVH required
Quechan Reservation Service Improvement	nts		
Blue 5 Improved Headway	to Andrade Port of Entry	\$0	No additional RVH required
Blue 5 FLEX Microtransit Feeder	Subsidize max 25 one-way trips up to \$5.00	\$38,375	25 trips x 307 operating days x \$5.00 avg subsidy per trip
Quechan PMoD	On demand shared ride taxi service direct on Reservation	\$153,500	50 trips x 307 operating days x \$10.00 avg subsidy per trip
Turquoise 10	Add Tuesday and Thursday service	\$49,272	6 RVH x 100 days x \$82.12 per hour
Central Yuma Route Restructuring			
4th Avenue Transit Corridor			
Reroute Purple 6	Between Avenue A to 4th Avenue	\$0	No additional RVH required
Add bus to Yellow 95 - Weekdays	DYTC to WYTH	\$249,316	12 hours x 253 weekdays x \$82.12 per RVH
Add bus to Yellow 95 Saturdays	DYTC to WYTH	\$34,162	8 hours x 52 Saturdays x \$82.12 per RVH
Complete Grid Network			
Reroute Orange 2	1 bus on hourly headway	\$0	No additional RVH required
Restructure Green 4/4A	2 buses on hourly headway	\$0	No additional RVH required
New Red 7	1 bus on hourly headway (Adds 1 bus)	\$283,478	12 RVH x 253 weekdays + 8 RVH x 52 Saturdays @ \$82.12 per RVH
US 95 South Corridor Service Integration	<u>n</u>		
Integrated Schedule	Reschedule Purple 6 and Yellow 95	\$0	No additional RVH required
Improve Cocopah branch headways	Adds 1 bus south of WYTH	\$262,677	11 RVH x 253 weekdays + 8 RVH x 52 Saturdays @ \$82.12 per RVH
Cocpah FLEX Deviation Capacity	Convert fixed route to deviation	\$0	No additional RVH required
Discontinue Silver 9	Replaced by Yellow 95 - Orange 2 connection at WYTH	-\$90,332	5.5 RVH x 200 days (M-Th) x \$82.12
East County Redesign			
Orange 2 Local	Foothils Branch Library to WYTH via Campus	\$0	Includes Brown 3 vehicle and RVH
Gold 2X Express	Redesign Gold 8	\$41,603	Adds 2 RVH x 253 weekdays x \$82.12 per RVH
FLEX Microtransit Feeder	Subsidize max 25 one-way trips up to \$5.00	\$76,750	50 trips x 307 operating days x \$5.00 avg subsidy per trip
	Subtotal, Additional Operating Cost	\$1,128,364	
Capital Improvements	WYTH transit center development	\$100,000	WYTH (\$100,000) & 10 bus stop locations x \$25,000
	DYTC Transit Center	TBD	
	4th Ave Corridor Bus Stops	\$250,000	10 locations x \$25,000 per location
	Subtotal, Additional Capital Cost	\$350,000	
	Total Operating and Capital Cost	\$1,478,364	

Financial Plan: Chapter 8 provides a financial plan projected through FY 2025-26 supporting implementation of the recommended service plan, which is a phased five-year transition to redesign existing transit services. The system redesign encompasses initial targeted service improvements during the first two years of the SRTP (FY 2022-FY 2023) designed to increase capacity on already highly productive routes such as the Yellow 95, followed by several sector-based service redesign concepts for further consideration during the later years.

This financial plan represents the adjustment of projected annual operating and capital costs into alignment with identified financial resources. Consequently, it is through the development of the SRTP's financial plan that transit agencies determine which service improvements can be realistically achieved and when those service improvements should be implemented. Revenue assumed is further categorized by federal, state, and local funding sources to further assess necessary project commitments, match percentages, and capital reserves.

Exhibit ES.6 presents YCIPTA's proposed capital project plan. Presented are a listing and description of capital projects and reference to funding source, presented by fiscal year. As presented, projects include vehicle replacement; NextBus app implementation; development of the West Yuma Transit Hub (WYTH); development of Downtown Yuma Transit Center at the historic Hotel del Sol; and bus stop improvements.

Exhibit ES.7 presents YCIPTA's operations financial plan to FY 2026 including revenues and expenditures. The financial plan for transit operations and the capital program is prepared to ensure that there is sufficient funding for the proposed service, development, maintenance, and replacement of capital assets.

The development of this SRTP coincided with the COVID-19 pandemic, which prompted stay at home orders. The recent COVID-19 pandemic has had profound impacts on public transit systems around the country with ridership declining from 60 to 90%. YCAT also has seen a decrease in ridership and fare revenue due to service reductions and stay at home orders. Social distancing mitigation measures have included the suspension of fare collection and rear door entry.

Project Name	Project Description	FY 2020-21	FY 2021-22	FY 2022-23	FY 2023-24	FY 2024-25	FY 2025-26	Total	Federal	Local
Vehicle Replacement	Replace Vehicles #126, #129 & #130 (Chevy C5500); #137, #138, & #149 (1997 New Flyer); #142 & #144 (Freightliner - Trolley)	\$3,950,000	\$0	\$0	\$0	\$0	\$0	\$3,950,000	\$3,160,000	\$790,000
Vehicle Replacement	Replace Vehicles #150, #151, #152 & #153 (2016 ARBOC)	\$0	\$0	\$1,320,000	\$0	\$0	\$0	\$1,320,000	\$1,056,000	\$264,000
Vehicle Replacement	Replace Vehicle #302 (2020 Ford E350 Starcraft)	\$0	\$0	\$0	\$0	\$0	\$70,000	\$70,000	\$56,000	\$14,000
Vehicle Replacement	Replace Vehicle #303 (2020 Ford E350 Starcraft)	\$0	\$0	\$0	\$0	\$0	\$70,000	\$70,000	\$56,000	\$14,000
Vehicle Replacement	Replace Vehicles #350 & #351 (2020 Ford E350 Starcraft)	\$0	\$0	\$0	\$0	\$0	\$180,000	\$180,000	\$144,000	\$36,000
Total Vehicle Re	eplacement	\$3,950,000	\$0	\$1,320,000	\$0	\$0	\$320,000	\$5,590,000	\$4,472,000	\$1,118,000
Support Vehicle Replacement	Replace Vehicles #146, #147, & #148 - 2015 Dodge Vans & 2014 Braun	\$0	\$150,000	\$0	\$0	\$0	\$0	\$150,000	\$120,000	\$30,000
Support Vehicle Replacement	Replace Vehicles #133, #134 & #135 - 2013 Ford Focus	\$0	\$54,000	\$0	\$0	\$0	\$0	\$54,000	\$43,200	\$10,800
Support Vehicle Replacement	Replace Shop Service Truck #1100 - 2019 Ford F250	\$0	\$0	\$0	\$0	\$0	\$45,000	\$45,000	\$36,000	\$9,000
Support Vehicle Replacement	Replace Pick Up Trucks #1101 & #1102 - 2019 Ford F250	\$0	\$0	\$0	\$0	\$0	\$60,000	\$60,000	\$48,000	\$12,000
Total Support V	ehicle Replacement	\$0	\$204,000	\$0	\$0	\$0	\$105,000	\$309,000	\$127,200	\$31,800

Exhibit ES.6: Capital Project Plan – FY 2020–21 through FY 2025–26

ES-10

Project Name	Project Description	FY 2020-21	FY 2021-22	FY 2022-23	FY 2023-24	FY 2024-25	FY 2025-26	Total	Federal	Local
Multi-Modal Transportation Center	Hotel Del Sol	\$1,183,965	\$1,183,965	\$0	\$0	\$0	\$0	\$2,367,930	\$1,894,344	\$473,586
Bus Stop Improvements	Bus Shelters	\$243,471	\$0	\$0	\$0	\$0	\$0	\$243,471	\$194,777	\$48,694
West Yuma Transit Hub Improvements	Preferred Service Plan Improvement	\$0	\$0	\$0	\$0	\$100,000	\$0	\$100,000	\$80,000	\$20,000
Bus Stop Improvements	Preferred Service Plan Improvement: 10 bus shelters/bus stop amenities @ 25K	\$0	\$0	\$250,000	\$0	\$0	\$0	\$250,000	\$200,000	\$50,000
Total Infrastruct	ture Investments	\$1,427,436	\$1,183,965	\$250,000	\$0	\$100,000	\$0	\$2,961,401	\$2,369,121	\$592,280

Revenues	FY 2019-20	FY 2020-21	FY 2021-22	FY 2022-23	FY 2023-24	FY 2024-25	FY 2025-26
YCAT Fixed Route Fares	\$325,094	\$0	\$334,847	\$344,892	\$355,239	\$365,896	\$376,873
YCAT On Call Fares	\$1,094	\$0	\$1,127	\$1,161	\$1,195	\$1,231	\$1,268
Advertising Revenue	\$189	\$0	\$0	\$0	\$8,000	\$8,000	\$8,000
Greyhound Ticket Commissions	\$7,940	\$26,400	\$27,192	\$28,008	\$28,848	\$29,713	\$30,605
Interest	\$3,231	\$1,200	\$1,236	\$1,273	\$1,311	\$1,351	\$1,391
Miscellaneous Revenues	\$2,408	\$2,000	\$2,000	\$2,000	\$2,000	\$2,000	\$2,000
Member Agency Dues	\$516,739	\$516,739	\$516,739	\$516,739	\$516,739	\$516,739	\$516,739
Local Public Entity Contributions	\$557,628	\$715,995	\$702,757	\$702,757	\$702,757	\$702,757	\$702,757
FTA Section 5310 (ADOT Pass-Thru)	\$25,000	\$21,798	\$25,000	\$25,000	\$25,000	\$25,000	\$25,000
FTA Section 5311 (ADOT Pass-Thru)	\$1,157,552	\$1,880,736	\$1,500,000	\$1,500,000	\$1,500,000	\$1,500,000	\$1,500,000
FTA Section 5307 (Including Federal Stimulus)	\$6,046,633	\$11,363,548	\$3,200,000	\$2,700,000	\$2,700,000	\$2,700,000	\$2,700,000
Surface Transportation Block Grant (STBG) Capital	\$150,519	\$149,980	\$150,000	\$150,000	\$150,000	\$150,000	\$150,000
Total Revenues	\$8,794,027	\$14,678,396	\$6,460,898	\$5,971,830	\$5,991,090	\$6,002,688	\$6,014,633
Expenditures							
YCIPTA Salaries & Wages	\$340,592	\$380,780	\$392,965	\$405,540	\$418,517	\$431,910	\$445,731
Fringe Benefits	\$110,657	\$144,135	\$148,747	\$153,507	\$158,419	\$163,489	\$168,721
ADA Paratransit	\$117,081	\$145,836	\$136,600	\$140,698	\$144,919	\$149,267	\$153,745
Accounting & Audit	\$0	\$38,000	\$39,216	\$40,471	\$41,766	\$43,102	\$44,482
Vanpool Subsidy	\$125,294	\$126,000	\$130,032	\$134,193	\$138,487	\$142,919	\$147,492
Advertising	\$53,797	\$80,000	\$82,560	\$85,202	\$87,928	\$90,742	\$93,646
Legal Services	\$19,309	\$36,000	\$37,152	\$38,341	\$39,568	\$40,834	\$42,141
Cash Handling/Payroll Processing	\$12,037	\$24,000	\$24,768	\$25,561	\$26,379	\$27,223	\$28,094
IT Support/Web Development	\$47,727	\$36,000	\$37,152	\$38,341	\$39,568	\$40,834	\$42,141
Temporary Help	\$2,441	\$3,000	\$3,096	\$3,195	\$3,297	\$3,403	\$3,512
Purchased Transportation (Contractor)	\$3,075,390	\$3,307,396	\$3,363,735	\$3,471,375	\$3,582,459	\$3,697,097	\$3,815,404

Exhibit ES.7: Operations Financial Plan – FY 2019–20 through FY 2025–26


Expenditures	FY 2019-20	FY 2020-21	FY 2021-22	FY 2022-23	FY 2023-24	FY 2024-25	FY 2025-26
Contract Costs (Solutions for Transit)	\$35,985	\$100,000	\$103,200	\$106,502	\$109,910	\$113,428	\$117,057
Equipment Maintenance	\$3,035	\$20,000	\$20,640	\$21,300	\$21,982	\$22,686	\$23,411
Office Equipment Repair	\$845	\$3,000	\$3,096	\$3,195	\$3,297	\$3,403	\$3,512
Vehicle Maintenance	\$65,195	\$231,747	\$239,163	\$246,816	\$254,714	\$262,865	\$271,277
Building Maintenance	\$19,859	\$12,000	\$12,384	\$12,780	\$13,189	\$13,611	\$14,047
Communications/Radio Service	\$121,937	\$130,000	\$134,160	\$138,453	\$142,884	\$147,456	\$152,174
Grounds Keeping/Pest Control	\$718	\$1,500	\$1,548	\$1,598	\$1,649	\$1,701	\$1,756
Software Updates/Maintenance	\$33,260	\$55,000	\$56,760	\$58,576	\$60,451	\$62,385	\$64,382
Bus Cleaning Services	\$0	\$72,000	\$74,304	\$76,682	\$79,136	\$81,668	\$84,281
Security Services	\$669	\$1,000	\$1,032	\$1,065	\$1,099	\$1,134	\$1,171
Fuel, Oil & Lubricants	\$338,790	\$460,000	\$474,720	\$489,911	\$505 <i>,</i> 588	\$521,767	\$538,464
Office Supplies	\$9,775	\$20,000	\$20,640	\$21,300	\$21,982	\$22,686	\$23,411
Postage	\$1,219	\$1,500	\$1,548	\$1,598	\$1,649	\$1,701	\$1,756
Printing	\$19,256	\$30,000	\$30,960	\$31,951	\$32,973	\$34,028	\$35,117
Miscellaneous Materials & Supplies	\$13,770	\$130,000	\$133,900	\$137,917	\$142,055	\$146,316	\$150,706
Utilities	\$18,704	\$26,500	\$27,348	\$28,223	\$29,126	\$30,058	\$31,020
Casualty & Liability Insurance	\$9,670	\$12,000	\$12,384	\$12,780	\$13,189	\$13,611	\$14,047
Miscellaneous Expenses	\$115,312	\$160,097	\$165,220	\$170,507	\$175 <i>,</i> 963	\$181,594	\$187,405
Leases & Rentals	\$50,400	\$50,400	\$52,013	\$53,677	\$55,395	\$57,168	\$58,997
Total Operations	\$4,762,724	\$5,837,891	\$5,961,043	\$6,151,255	\$6,347,538	\$6,550,086	\$6,759,097
Multi-Modal Transit Center (Hotel Del Sol)	\$132,463	\$1,183,965	\$1,183,965	\$0	\$0	\$0	\$0
West Yuma Transit Hub Improvements	\$0	\$0	\$0	\$0	\$0	\$100,000	\$0
Bus Stop Improvements	\$0	\$243,471	\$0	\$250,000	\$0	\$0	\$0
Support Vehicle Replacement	\$0	\$0	\$204,000	\$0	\$0	\$0	\$105,000
Vehicle Replacement	\$1,500,000	\$3,950,000	\$0	\$1,320,000	\$0	\$0	\$320,000
Total Capital	\$1,632,463	\$5,377,436	\$1,387,965	\$1,570,000	\$0	\$100,000	\$425,000
Total Expenditures	\$6,395,187	\$11,215,327	\$7,349,008	\$7,721,255	\$6,347,538	\$6,650,086	\$7,184,097
Balance: Revenues minus Expenditures	\$2,398,840	\$3,463,069	-\$888,110	-\$1,749,426	-\$356,449	-\$647,398	-\$1,169,464

1.0 INTRODUCTION

1.1 Context

Federal transportation statutes require that the Yuma Metropolitan Planning Organization (YMPO), in partnership with state and local agencies, develop and periodically update a long-range Regional Transportation Plan (RTP), and a Transportation Improvement Program (TIP) which implements the RTP by programming federal funds to transportation projects contained in the RTP. In order to effectively execute these planning and programming responsibilities, YMPO requires that each transit operator in its region prepare, adopt, and submit to YMPO a Short Range Transit Plan (SRTP).

The Short Range Transit Plan (SRTP) is an action plan developed to guide the implementation of transit service improvements over the next 5+ years. A SRTP of the Yuma County Intergovernmental Public Transit Authority (YCIPTA) transit routes is important to improve the efficiency of service in the communities of the Yuma region and address future land use development and transportation investments. Overall, the analysis has culminated in recommendations for transit route revisions that would address future population growth and transit demand, transit-dependent needs, connectivity, and anticipated financial revenue and transit investment opportunities.





Key elements of the SRTP study approach included:

- Problem identification an evaluation of the performance of existing YCAT transit services;
- Identification of the unmet mobility needs in the Yuma region;
- Identification of key local and regional origins and destinations;
- Identification of the critical markets in the study area;
- Address the type and level of transit service justified for the study area as well as future service requirements; and
- Consideration of all community input and addressed as appropriate.

The SRTP study process has included outreach/consultation with key stakeholders and a community survey.

SRTP outcomes provide the foundation (recommended service restructuring) for an Action Plan (Plan) to guide the implementation of transit service improvements over the next 5+ year period. The Plan will enhance the efficiency and effectiveness of YCAT's existing transit services while responding to the changing demands for

The SRTP is an opportunity for a fresh look at YCAT services in context of delivery innovations made possible by advancing communications and vehicle location technologies.

transit throughout the service area. As the population grows and demographics shift, it is important to reshape transit service to respond to new and changing transit demands. It is also important for transit service improvements to be implemented in a fiscally responsible (and financially sustainable) manner. The Plan maximizes the performance of existing services while

responding to additional community mobility needs. The focus of the recommendations is to enhance service on strong routes to increase system ridership and generate fare revenue. addition more in to maintaining appropriate transit service in lower potential ridership areas. More importantly, the recommendations respond to key issues identified by passengers and the community to create a system that is more attractive to riders.

Consumer preferences and expectations for personal mobility are changing. Transit customers want:

- Schedule information in real time.
- Direct point-to-point travel.
- Convenient "first mile-last mile" options integrated into transit trips.
- Ability to hail a ride and make same-day reservations.

This current short-range transit plan emphasizes the fine balance between continuity built on YCAT's successful programs on one hand and charting a forward direction that responds headon to key challenges on the other.

The past decade has ushered in dramatic innovations in local transit service design and service delivery methods. Following decades of disinvestment in public transportation, renewed interest is resonating across America with public and private sector participation in creating new and better options for transit travel and personal mobility. This SRTP is a pivot point toward the future for public transit services in the Yuma region.



Community Demographic Profile – An analysis of the county's demographic profile was prepared to identify trends that may impact future demand and the potential market for transit services. Understanding demographic characteristics is critical in determining the level of transit dependency for a population and is beneficial in developing successful transit services that are tailored to the specialized mobility needs of the population.

The 2019 population of Yuma County was estimated to be 229,957 people. The largest age cohort is people is between the ages of 20 and 44 years old. The Hispanic or Latino population is reported to comprise 64.60% of the County's population. Median household income (in 2019 dollars), is \$45,243. Persons in poverty is reported to comprise 20.40% of the population.

This is reflected in commute types, close to seventy-eight percent of people drive to work alone, and this number is rising per year.

The region is changing in other ways as well. Younger people think differently about personal mobility than did their parents and grandparents. Beyond education and marketing, the transit system must adapt to deliver services that better suit the needs and expectations of residents. A brief perspective on YCIPTA's current system design is illustrative. The route network emphasizes spatial coverage over schedule frequency, reflecting the classic *"walk time vs. wait*

time" trade-off that confronts transit customers and planners alike. Schedule frequencies are low by today's metrics. For many customers, this service design means longer onboard travel times, longer wait times at bus stops, and a route structure that often requires a transfer. In fact, fixed route network design is one reason why YCIPTA ridership may be lagging.

Positive Analytical Framework – Charting the best course for the future requires a thorough understanding of the transit system at an appropriate level of detail. The SRTP work plan incorporated a solid planning framework based on a refreshed set of goals, objectives, and other performance metrics consistent with Federal Transit Administration, Caltrans, and YMPO emphases on enhanced performance evaluation methods and tools. The approach focused on quality rather than quantity, recognizing that new sources of local funding for transit are limited.

Innovative Service Planning – Advancing technologies and new business models are expanding institutional and service delivery choices for local transit providers. This is an exciting time in terms of personal mobility options. Increasingly, the modes are converging into flexible "hybrid" services made even more convenient with the latest communications technologies for ride-hailing and reservations. New service options include "microtransit" or ride-hail services such as those provided by transportation network companies (TNCs), and traditional taxi companies; as well as publicly operated flexible services operated by YCAT's peers, and community-based services.

Looking ahead, while autonomous vehicles may not yet have a direct role to play in YCAT service delivery, California transit systems are leading the nation in rolling out driverless service demonstrations in the coming decade. It is important to keep an eye on the long-term future as we plan for the short term.

<u>Paratransit Program Optimization</u> – OnCall paratransit is available to Americans with Disabilities Act (ADA) certified persons with disabilities and older adults who cannot independently access and use an accessible fixed route transit bus. The review discussed herein suggests several opportunities for improving the customer experience.

Continuing to manage the cost of ADA compliance is an

important financial challenge for YCIPTA. This requires active attention both to eligibility certification and the availability of convenient services that experience lower costs per trip than existing OnCall paratransit service. Elimination of barriers to fixed route access, travel training and a smart fare policy need to be part of the mix as well.

1.2 Study Process

The SRTP study began in March 2020, with a comprehensive data collection effort including historical operating and financial data, ancillary reports and a robust survey research effort. The findings from the data collection and survey research efforts provided the key inputs for an analysis of market and performance trends. This analysis was

The new SRTP should focus on making YCAT a better transit system, rather than just bigger or more expensive.

the basis of the Existing Service Evaluation (July 2020) report which identified key findings and



strategies to improve the YCAT transit network. These findings and strategies were used to develop the service recommendations in the draft *Service Plan Working Paper* (December 2020).

1.3 Plan Organization

The SRTP is presented in nine chapters, which are described below. Captured are the salient elements of *Exhibit A – Scope of Work* from the Yuma Metropolitan Planning Organization's September 4, 2019 Request for Proposals (RFP).

CHAPTER 2 – MARKET ANALYSIS: provides an overview of the Yuma region study area including key community and demographic characteristics.

CHAPTER 3 – SURVEY RESEARCH: provides a summary of community survey results.

CHAPTER 4 – GOALS and PERFORMANCE STANDARDS: presents YCIPTA mission statements and goals. Further, provides a primer on transit performance measurement and industry recognized fixed route and paratransit performance metrics.

CHAPTER 5 – OVERVIEW of TRANSIT SYSTEM: provides a comprehensive evaluation of existing fixed-route and demand response services including operational and financial performance and opportunities for enhancements.

CHAPTER 6 – PEER REVIEW and MoD INNOVATIVE PRACTICES: This chapter presents an overview of peer properties highlighting YCIPTA's operational and financial performance relative to a select number of peer agencies. Also provided is a brief discussion of Mobility on Demand (MoD) Innovative Practices.

CHAPTER 7 – RECOMMENDED SERVICE PLAN: presents a recommended system concept, service design guidelines, performance metrics, recommended network, timetables, and system resource requirements including budget – five-year operating financial plan and capital improvement program.

CHAPTER 8 – FINANCIAL PLAN: presents an overview of funding sources derived from fare revenues generated by the various service modes as well as local, state and federal grant subsidy programs.

CHAPTER 9 – TECHNOLOGY: provides a commentary on select technologies under the following broad categories: Trip planning and passenger communications; Multi-modal trip planning; Electronic ticketing and fare collection systems; and Operations and fleet management.

APPENDICES:

- A. Community Survey Instrument
- B. Consultation/Engagement Meeting Notes and Presentation Material
- C. Compiled Boardings and Alightings by Route and Direction

2.0 MARKET ANALYSIS

Yuma County is a county in the southwestern corner of the state of Arizona. The county borders three states: Sonora, Mexico, to the south, and two other states to the west, across the Colorado River: California of the United States and the Mexican state of Baja California.

The Arizona Commerce Authority's Office of Economic Opportunity (OEO) estimated the 2019 population of the County as 229,957.

The Yuma County Intergovernmental Public Transportation Authority (YCIPTA) provides Yuma County Area Transit (YCAT) fixed route, vanpool and YCAT OnCall demand responsive bus service throughout southwestern Yuma County including the cities of Yuma, San Luis, Somerton, Town of Wellton, Cocopah Indian Reservation and unincorporated communities of Yuma County, including Gadsden, Fortuna Foothills and Ligurta. YCAT also provides service into Winterhaven and El Centro, CA and on the Quechan/Fort Yuma Indian Reservation.

An analysis of the county's demographic profile was prepared to identify trends that may impact future demand and the potential market for transit services. Understanding demographic characteristics is critical in determining the level of transit dependency for a population and is beneficial in developing successful transit services that are tailored to the specialized mobility needs of the population.

This chapter presents specific demographic, socioeconomic, and transportation-related characteristics taken from the Arizona Commerce Authority's Office of Economic Opportunity, and the U.S. Census's American Community Survey (ACS) 5-year estimate data. These sources produce raw data and condensed reports that contain a variety of demographic, economic, education, housing, and transportation information. Pertinent factors are discussed herein.

2.1 Demographic Profile

An analysis of demographic, socioeconomic, and transportation-related data was intended to provide an initial understanding of the region's population characteristics, as well as any factors that may influence their propensity for transit use. Key metrics reviewed from the relevant data sources include population growth, age, race/ethnicity, number of households, household size, median household income, vehicles per household, and transportation mode choice.

2.1.1 Population

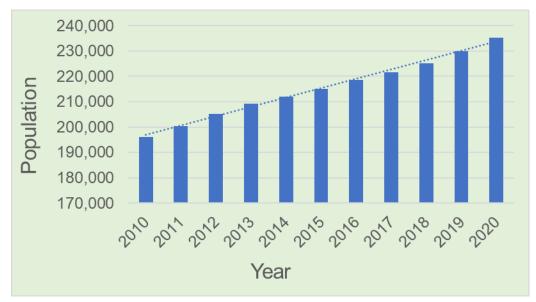
The Arizona Commerce Authority's Office of Economic Opportunity estimated the 2020 population of the County as 235,321. Exhibit 2.1 presents the 2020 estimates by community. Exhibit 2.2 presents population growth over the past 10 years.



City / Community / Place	2020 Estimates
City of Yuma	108,010
City of Somerton	18,039
City of San Luis	39,705
Town of Wellton	3,354
Unincorporated Balance of County	66,213
Total Yuma County	235,321

Exhibit 2.1. Population of Yuma County Cities and Unincorporated Areas

Exhibit 2.2 Population Growth: Yuma County 2010-2020



Source: Arizona Commerce Authority, Office of Economic Opportunity https://www.azcommerce.com/oeo/

2.1.2 Age

Age is an important factor in determining transit dependency, which refers to the population of people for whom mobility may be limited, either by access to private automobiles or the ability to drive independently. Typically, transit dependent age groups include the elderly (those who are 65 years of age or older) and youth (those who are under the age of 18). Understanding age within an area also helps to determine the appropriate mobility solution to serve the population.

The age bracket with the highest percentage of the population are those 20 to 44 years of age. Those 65 years of age and older make up close to eighteen percent of the Yuma County population. Figure 2.3 presents population cohorts: under 19, 20 to 44, 45 to 65 and over 65 years of age. Figure 2.4 presents age cohorts in 5-year increments. The county's median age is 34.



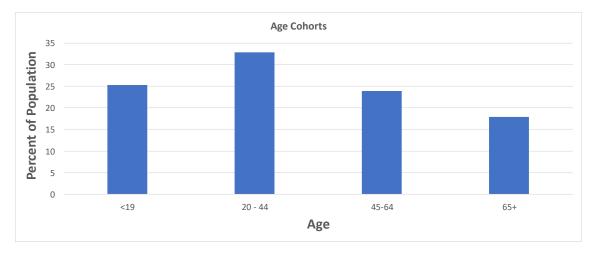
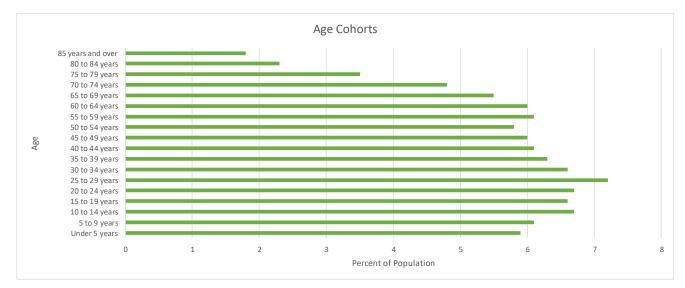


Exhibit 2.4. Population Cohorts in 5-Year Increments



2.1.3 Salient Socio-Economic Characteristics

The following presents summary salient socio-economic characteristics.

Race and Hispanic Origin	
White alone, not Hispanic or Latino	30.10%
Black or African American alone, percent	2.60%
American Indian	2.30%

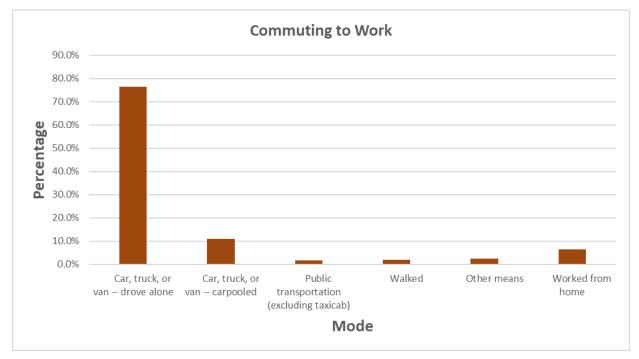
7 55

Asian alone, percent	1.50%
Native Hawaiian and Other Pacific Islander alone, percent(a)	0.30%
Two or More Races, percent	2.10%
Hispanic or Latino, percent	64.60%

Population Characteristics	
Veterans, 2015-2019	15,382
Foreign born persons, percent, 2015-2019	26.30%
Housing	
Housing units, July 1, 2019, (V2019)	94,641
Owner-occupied housing unit rate, 2015-2019	67.10%
Families & Living Arrangements	
Households, 2015-2019	73,098
Persons per household, 2015-2019	2.79
Computer and Internet Use	
Households with a computer, percent, 2015-2019	85.80%
Households with a broadband Internet subscription, percent, 2015-2019	78.30%
Education	
High school graduate or higher, percent of persons age 25 years+, 2015-2019	73.30%
Bachelor's degree or higher, percent of persons age 25 years+, 2015-2019	15.00%
Health	
With a disability, under age 65 years, percent, 2015-2019	7.10%
Persons without health insurance, under age 65 years, percent	13.70%
Economy	
In civilian labor force, total, percent of population age 16 years+, 2015-2019	52.10%
In civilian labor force, female, percent of population age 16 years+, 2015-2019	46.50%
Transportation	
Mean travel time to work (minutes), workers age 16 years+, 2015-2019	20.5

Income & Poverty	
Median household income (in 2019 dollars), 2015-2019	\$45,243
Per capita income in past 12 months (in 2019 dollars), 2015-2019	\$21,758
Persons in poverty, percent	20.40%

Commuting to work: As illustrated below, over seventy-eight percent of commuters drive alone. Less than two percent of commuters use public transit.



Source: 2019: ACS 5-Year Estimates Data Profiles

Top employers in Yuma County

Employer	Activity	Employees
Marine Air Corps Station Yuma	Government	1,108 civilian, 4,460 military, 1,118 contracted
Yuma Union High School District	Education	3,100
Yuma Proving Ground	Government	786 civilian, 258 military, 1338 contracted
Yuma Regional Medical Center	Health Care	2,300 FT
Yuma County	Government	1,437
Yuma Elementary School District	Education	1,200 FT/PT, 200 contracted
City of Yuma	Government	930 FT, 344 PT
TRAX International	Government	1,125
Arizona Western College	Education	437 FT, 550 PT
Advanced Call Center	Call Center	900

Source: Yuma County Chamber of Commerce (November 2018)

2.2 Summary

The 2019 population of Yuma County was estimated to be 229,957 people. The largest age cohort is people is between the ages of 20 and 44 years old. The Hispanic or Latino population is reported to comprise 64.60% of the County's population. Median household income (in 2019 dollars), is \$45,243. Persons in poverty is reported to comprise 20.40% of the population.

This is reflected in commute types, close to seventy-eight percent of people drive to work alone, and this number is rising per year.

Yuma County has a reasonably good percentage of its population who could be considered potentially dependent on transit: 27% are 18 years or younger and 16% are 65 years or older. Within the 65 years or older age group, 35% have a disability that may compromise their ability to drive a vehicle. In the City of Yuma, 28% are 18 years or younger and 12.7% are 65 years or older. Within the 65 years or older age group, 40% have a disability that may compromise their ability to drive a vehicle. In the Cities of San Luis and Somerton, more than one-third of the population is 18 years or younger, whereas the 65 years or older population is very low, less than 7% of the total population. Conversely, in the Fortuna Foothills area, 41% of its population is 65 years or older.

Given this demographic information, there is a potential to improve transit or mobility services based on journey to work ridership information. An improvement in transit services in the YCIPTA service area has the potential to make those who currently drive alone consider using transit or an alternate mobility service as an alternative mode of transportation.

3.0 SURVEY RESEARCH

The SRTP study process has included outreach and facilitation with the public and key stakeholders. The recommended service plan (presented in Chapter 7), reflects input received from a variety of activities, including a community survey.

A copy of the community survey instrument is provided in Appendix A.

3.1 Community Survey

As a part of the initial planning process, a community survey was conducted to better understand the transit needs of the community. The survey provided information on travel behavior, quality of service, and user demographics. The survey also provided an opportunity for the community to express their concerns and make suggestions to improve transit services.

The results of this survey are used to identify trends in transit ridership that may be used to inform and improve service. Understanding community desires is critical in determining the best methods to retain riders and expand service for as many potential riders in the Yuma service area. This survey focuses on how users currently use transit, and what can be done to improve service.

A survey was conducted on the online survey platform SurveyMonkey.com. The survey was available from late May to mid-October 2020. The survey was created in both the English and Spanish languages. There were 44 survey responses in total. 3 of which were in Spanish. There was a total of 11 questions on the survey. Seven questions were related to transit service in the Yuma service area. The other four were personal questions to better identify the respondents. At the end of the survey, respondents had the opportunity to enter their name, email, and phone number for a chance to win a gift certificate from local shops and/or restaurants. The 'enter-for-your-chance-to-win' opportunity was included to increase survey responses. Respondents were also able to include open-ended comments at the end of the survey. No question needed to be answered to submit the survey.

A copy of the Community Survey instrument is provided in Appendix A.

The introductory heading for the survey read:

YCAT Transit Survey We Need Your Input!

Enter for Your Chance to Win a Valuable Gift Certificate!

Yuma County Area Transit (YCAT) is conducting a *Short-Range Transit Plan* to define the future of transit in our community. This survey is one way for residents who may or may not use the bus to provide input about the system. We want to know your thoughts on transit services and areas for improvement that may be important to you and our community.

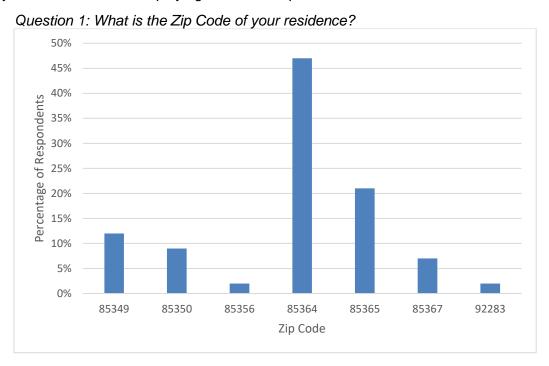
For additional information on YCAT services please visit https://www.ycipta.org or call 928-783-2235. Title VI and Limited English Proficiency Information is available at https://www.ycipta.org/title-vi.html.

We understand that in this COVID-19 environment of sheltering at home and social distancing that your use of transit and/or travel patterns may not be representative of your 'normal' travel. In responding to this survey, please think about how you traveled and/or your use of YCAT transit services back in January or February of this year.

What you have to say is important in helping to make improvements and plan for the future. Thank you for your participation.

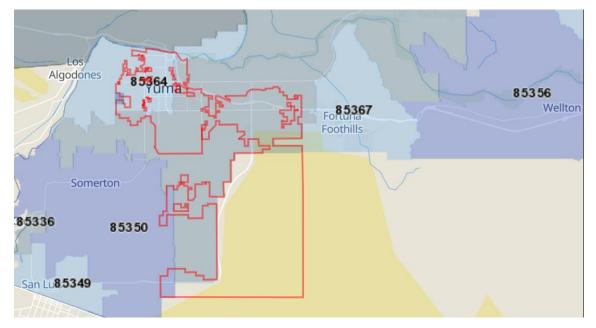
3.1.1 Community Survey Results

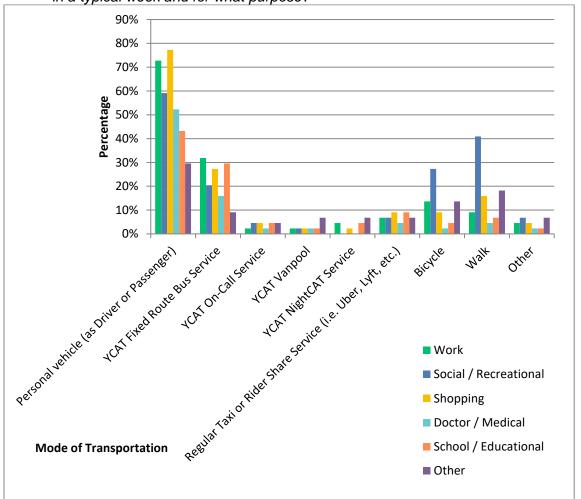
The results of the survey are found below. The question is presented followed by a discussion of survey results and a table displaying recorded responses.



This question was left as a short answer question (not multiple choice). For Question 1, 43 respondents answered this question and 1 respondent 'skipped' the question. Most respondents (47%) come from Zip Code 85364 and 21% from Zip Code 85365.

For reference purposes, the following presents a map of Zip Codes in the Yuma region.

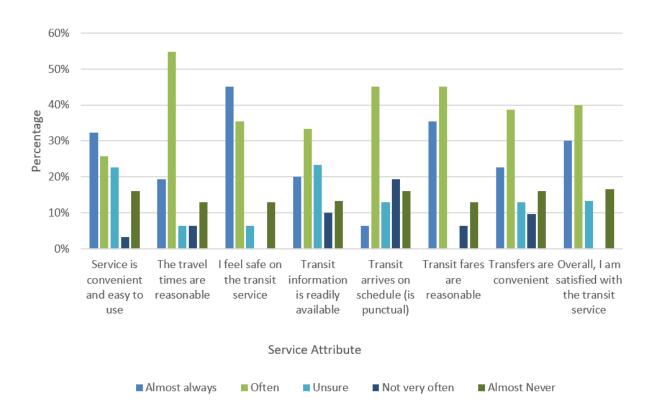




Question 2: What type of transportation do you or other members of your household use in a typical week and for what purpose?

This question was presented as a matrix. The columns of the matrix represented trip purpose, such as work or shopping. The rows represented transportation type, such as personal vehicle, transit, or ride share. Respondents could check multiple boxes in the matrix. All 44 participants answered this question. As shown in the Figure, most respondents use a personal vehicle for all trip purposes. YCAT transit service was primarily used for work, shopping and school purposes. Walking and bicycles appear to be well used for social/recreational purposes.

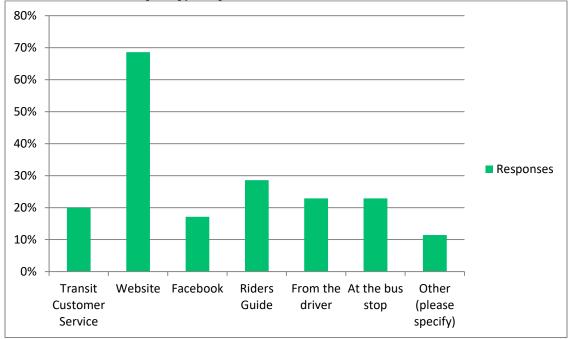
Question 3a: If you now use YCAT bus service or have used it in the past but no longer do so, we want to know what you think of the transit service.



Respondents who have never used YCAT transit bus service were requested to go to Question 4.

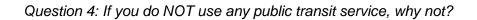
This question is presented as a single answer matrix for each row. Because respondents can only choose one response for each row, data was collected as percentages. 31 respondents answered this question (13 respondents skipped the question). The columns represented personal preference. The rows represented statements regarding transit service.

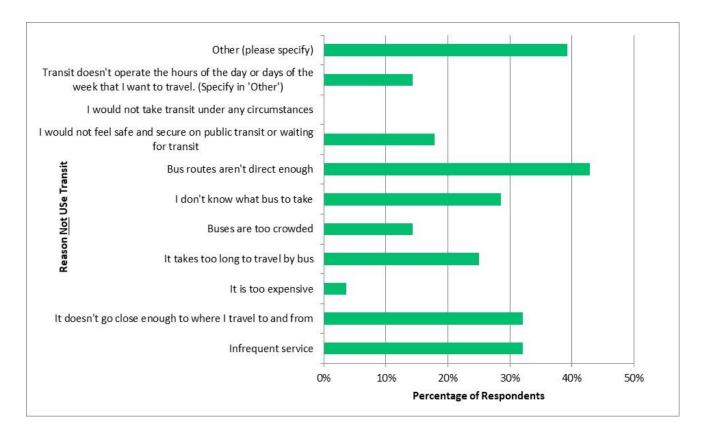
For all the service attributes presented, a favorable 'Almost always' or 'Often' rating was provided.



Question 3b: How do you typically locate information about transit services?

This question was presented as multiple answer multiple choice. 35 respondents answered this question (9 skipped it). Most respondents (69%) receive their information on transit service online/Website. Twenty-nine percent of respondents receive their information from the rider's guide. Fewer respondents receive information from transit customer service, at the bus stop, or from the driver. Only six respondents said they use Facebook to receive transit information. For those who chose 'other', responses included google maps and 'asked people'.





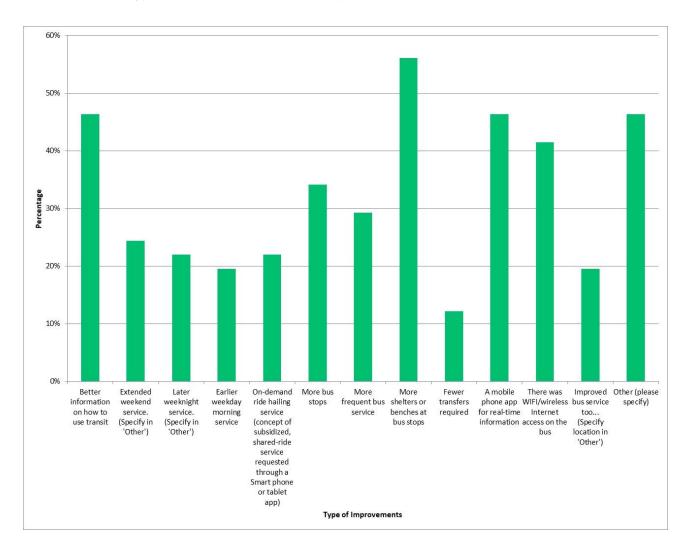
This question was multiple answer multiple choice (requested to check all that apply). Twenty eight of the 44 respondents answered this question.

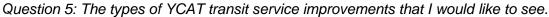
Primary reasons for not using transit included:

- Bus routes aren't direct enough (43%)
- Not go close enough to where travel to and from (32%)
- Infrequent service (32%)
- Don't know what bus to take (29%)
- It takes too long to travel by bus (25%)

Thirty-nine percent indicated 'Other'. The responses for 'Other' are found in the chart below.

Number	Response ('Other')
1	I would want a transit bus stop in Avenue 4 E and County 14 Street
2	too difficult to travel with small children
3	service ends too early and limited hours on weekend
4	I prefer driving my own car
5	Have own car
6	I live in the second Ocotillo Development off of 6E and walking to the bus stop on 32nd Street is too far and not safe as there are no sidewalks past the first Ocotillo development. My family would use the bus on a regular basis, but it is not a good option for us.
7	The bus doesn't go where I need to go when I think of using it for client house calls. Transfers should be included gratis to complete your journey. They can expire in a few hours and be invalid for the bus route you transferred from. That worked in every city I've used mass transit in. Bus passes should work for unlimited travel, and prices should be discounted for paying up front. It is just a voucher book now, full price for everything and no encouragement to just hop on the bus and check out where it goes.
8	Due to the shelter-in-place orders.
9	No puedo regresar en Ycat a el colegio los Domingos por la tarde (I can't go back to school on YCAT on Sunday afternoons.)





This question was posed as a multiple answer multiple choice (Check all that apply).

Forty-one (of 44) respondents answered this question.

The most selected potential improvements included:

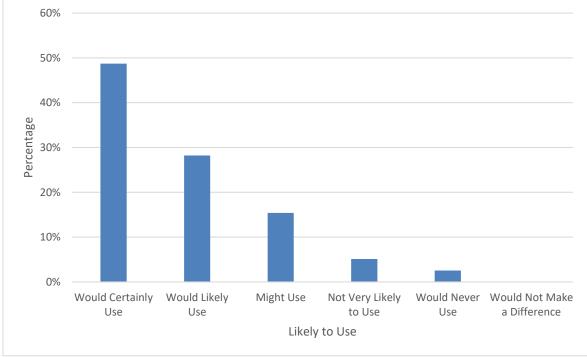
- More shelters or benches at bus stops (56%)
- Better information on how to use transit (46%)
- A mobile app for real-time information (46%)
- Other (46%)

Many participants provided information on how to improve transit service or the destination that should receive improved service in the "Other" selection. The responses are found in the chart below. The responses are unedited.

Number	Response
1	Making sure the ramps are working properly.
2	The YCAT is good the way YCAT is today
3	run until 9pm or 10pm for those of us who work
4	Service in the Foothills is limited on Saturdays and limited bus stops beyond Foothills Blvd.
5	Extend Saturday Evening service to at least an hour more would be more convenient, bench with shade at bus stops, and real time app because NextBus not doing it
6	Flex route on #4 (civic center) just to the parking lot is OK.
7	Do not support using tax funds to support transit services.
8	I am taking this survey to request you create better pick up areas for your riders. It is too hot in Yuma to let people stand out in the heat, and unfair to the local businesses where your pickup areas are located because the riders are forced to find shade against the business properties. It doesn't look good for our city, and unfair for the people in need of your services!
9	Should be open on Sundays. Also, you guys should update the route info in your web page.
10	Accurate information on website- no changes to COVID schedule posted
11	AWC service needs to return to its old hours. With the new schedule of classes, the first NightCat should just be a regular orange/yellow to San Luis and the second one should be on request.
12	Return physical Rider's Guide (in print): not all riders have access to websites.
13	better conditions busses
14	4 or 5 bus stops on Avenue 6E in safe areas. I am not sure about the weekend bus plan, but I know residents would use the bus if there was an option.
15	updated bus schedule on the website to reflect the Pandemic schedule
16	cover the foothills

Number	Response
17	Improved bus service to MCAS, Yuma Proving Grounds (from AWC via N. Frontage Rd. and Fortuna Rd.; may be designated as route 11 and run during peak-times). Also, plexiglass shields to protect drivers from contaminants and assaults.
18	servicio mas temprano y mas tarde para los estudiantes que quieren ver a su familia (service earlier and later for students who want to see their family)

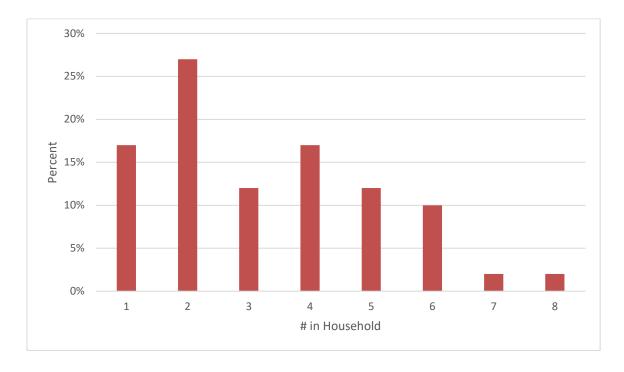
Question 6: Please indicate how likely it is that you would use YCAT transit if the improvements you noted in Question 5 above were available.

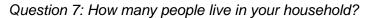


This question was posed as single answer. Thirty-nine (of 44) respondents answered this question.

A majority of respondents said they would certainly use YCAT transit if the responses they tallied in Question 5 were implemented, (49% Would Certainly Use and 28% Would Likely Use).

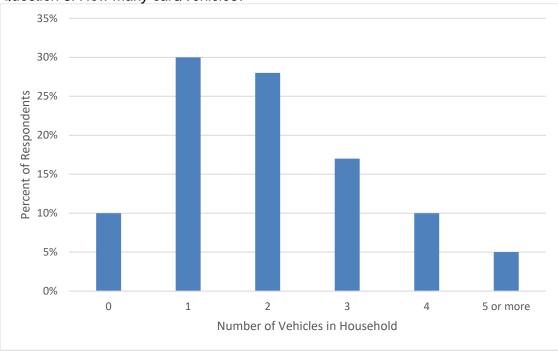
The following questions were presented as optional personal questions, not directly related to transit service. These questions provide for key demographic and socio-economic characteristics of respondents.





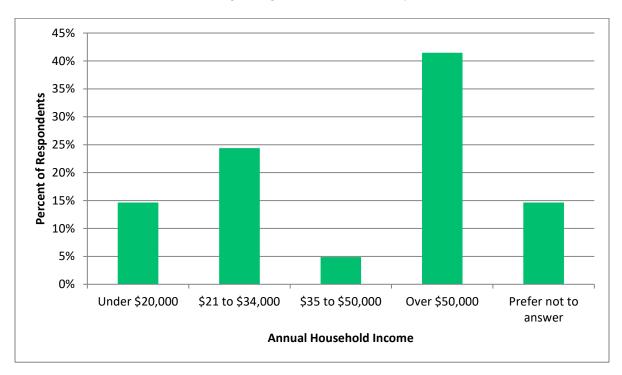
This question was an open response. Forty-one (of 44) respondents answered this question. Twenty-seven percent of respondents live in a two-person household. Seventeen percent live alone or in a four-person household





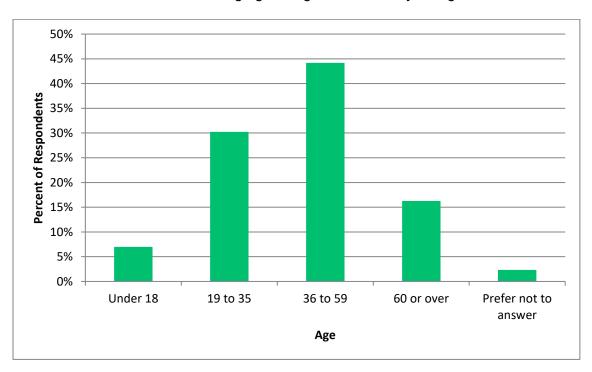
This question was an open response. Forty (of 44) respondents answered this question.

Thirty percent of respondents have one vehicle in their household, 27% have two vehicles. Ten percent of respondents do not have a vehicle in their household.



Question 9: Which of the following categories best matches your annual household income?

This question was single answer. Forty-one (of 44) respondents answered this question. Forty-one percent of respondents have a household income of \$50,000 or more.



Question 10: Which of the following age categories matches your age?

Forty-three (of 44) respondents elected to answer this question. Forty-four percent of respondents were between 36 and 59 years of age. A lesser percentage of respondents were in the 19 to 35 years of age cohort (30%). Those 60 years of age or older represented 16% of the respondents.

Additional Comments

The following are comments written by respondents at the end of the survey. Ten of the 44 respondents left a comment. The comments shown are unedited.

Comment Number	Comment
1	I enjoy using the YCAT from morning hours.
2	I live two miles from the nearest YCAT stop, so if there was ever a stop close to County 14th/Ave C, I would take YCAT almost everywhere.
3	We need to stop transit until the virus is over.

Comment Number	Comment
	For a long time, I did not know where your pickup locations were, and I didn't understand why people along 4th Ave seemed to be loitering along the business properties. I finally realized they were miserably waiting for the public transportation.
4	I am taking this survey to request you create better pick up areas for your riders and create a more pleasing experience for them as well as better esthetic to our city. It is too hot in Yuma to let people stand out in the heat, and unfair to the local businesses where your pickup areas are located because the riders are forced to find shade against the business properties. It doesn't look good for our city, and unfair for the people in need of your services! Thank you!
5	the bus drivers are very hospitable, humanly friendly and would go the extra mile for residents
6	Please keep your website up to date with the most recent bus information. Please start the AWC routes early enough for students to get to classes and employees to get to work.
7	I am thinking about using the bus service for my work commute as I do not like to drive.
8	I would love to take the bus from home Ocotillo Dev. to Downtown, event if I have to transfer to a different bus. The situation in our area should be improved so students without a car could take the bus to classes at AWC.
9	bus schedule is inaccurate as of the past 4 months since the Pandemic started. It would be nice if it was updated so that the times were more accurate so that people weren't waiting out in the heat waiting for the bus for over an hour
10	No additional comments at this time. Thank you!

3.1.2 Summary

An important element in developing the Short Range Transit Plan, residents in the Yuma region were asked to participate in a community survey to determine the local needs for improved transit services. The results from this survey informed on an initial assessment of local transit needs, perceptions of qualitive aspects of transit service delivery and complement outcomes from public and stakeholder meetings.

The following section describes the key observations from the survey results.

Survey participants were generally satisfied with the quality of YCAT transit services. Most respondents felt the fares were reasonable and generally felt safe on the buses. Despite overall satisfaction with the quality of service, respondents did identify several areas for improvement. The following are some of the key observations from survey results:

- While respondent's primary mode of transportation was the private automobile, those who use YCAT transit service use it primarily for work, shopping and school purposes.
- Most respondents (69%) receive their information on transit service online/Website. Twenty-nine percent of respondents receive their information from the rider's guide. Fewer respondents receive information from transit customer service, at the bus stop, or from the driver.
- Primary reasons for <u>not</u> using transit included:
 - Bus routes aren't direct enough (43%)
 - Not go close enough to where travel to and from (32%)
 - Infrequent service (32%)
 - Don't know what bus to take (29%)
 - It takes too long to travel by bus (25%)
- The most selected potential improvements included:
 - More shelters or benches at bus stops (56%)
 - Better information on how to use transit (46%)
 - A mobile app for real-time information (46%)
 - Other (46%)
- A majority of respondents said they would certainly use YCAT transit if the responses they tallied regarding potential improvements were implemented, (49% Would Certainly Use and 28% Would Likely Use).
- In terms of key demographic and socio-economic characteristics of respondents:
 - Twenty-seven percent of respondents live in a two-person household. Seventeen percent live alone or in a four-person household
 - Thirty percent of respondents have one vehicle in their household, 27% have two vehicles. Ten percent of respondents do not have a vehicle in their household.
 - Forty-one percent of respondents have a household income of \$50,000 or more.
 - Forty-four percent of respondents were between 36 and 59 years of age. A lesser percentage of respondents were in the 19 to 35 years of age cohort (30%). Those 60 years of age or older represented 16% of the respondents.

Conclusions

In general, survey respondents use transit because a car was not available, hence reliant on transit. Transit is used primarily for commuting/access to work, social/ recreational needs, and for access to medical appointments. While most YCAT users are satisfied with the transit service, a few users note that buses may not arrive at their scheduled times (on-time performance).

Reasons for not using transit included YCAT service doesn't operate at the times of the day or day of the week that they would like and/or that transit not travel close enough to their origin/ destination.

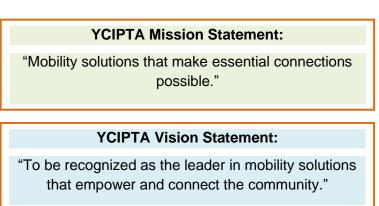
Survey participants were generally satisfied with the quality of transit services. Most respondents felt the fares were reasonable and generally felt safe on the buses. Despite overall satisfaction with the quality of service, respondents did identify a number of areas for improvement including:

- Extended weekend service;
- Later weeknight service;
- More frequent bus service;
- More bus stop shelters;
- WIFI on the bus; and
- A real-time mobile app.

4.0 GOALS, OBJECTIVES AND PERFORMANCE EVALUATION

This chapter provides a framework for the continuing development of the public transportation system in the Yuma region. It consists of organizational goals and policies, managerial objectives and service design guidelines to help size and shape the transit system commensurate with local

needs and aspirations through 2025 and beyond. It also addresses the performance need for metrics including key indicators, standards and targets to measure the progress of system development over time. The process builds on the performance measures that YCIPTA management currently utilizes in reporting performance to the YCIPTA Board. The purpose of having policies established goals, and



performance standards is to enable YCIPTA management and the Board to determine progress in achieving the overall mission of the agency.

4.1 Organizational Goals and Objectives

Realistic goals and objectives are necessary policy making and management tools for YCIPTA. Goals provide a high-level framework supporting the mission and purpose of the agency, as well as general direction to YCIPTA staff for moving the system forward consistent with community preferences and expectations. It is understood that some goals are long-term and may not be completely fulfilled for many years.

4.1.1 System Goals

- <u>Offer Effective Programs and Services</u> Provide service designs and levels of service that positively respond to demonstrated market needs for pre-scheduled and mobility-on-demand travel in the Yuma Region.
- <u>Focus on Mobility Management</u> Engage in public-private partnerships expand mobility options for residents in areas that cannot sustain conventional fixed route and demand response services.
- <u>Operate Efficiently and Productively</u> Provide public transportation services that are financially sustainable within existing local, state, and federal funding programs in a cost-efficient manner.
- <u>Deliver High Quality Service</u> Ensure that all services fulfill customer expectations for high quality service including safety, reliability, convenience and comfort.

4.1.2 Objectives and Policies

Managerial objectives and operating policies supply the structure for translating goals into actions and for defining a process to monitor and evaluate system performance consistent with locally defined expectations. Objectives are intermediate targets that represent significant accomplishments toward more generalized goals. Defined objectives should be attainable generally within the time span of perhaps two to five years, and subsequently extended, revised or replaced as warranted by conditions. Agency policies reflect the intent of the YCIPTA Board in the practices utilized by all employees to deliver quality transit service in all respects. Key policies are described in the following sections.

- <u>Safety First</u> Actively implement and practice safety, training and loss prevention methods to minimize vehicle accidents and injuries to YCAT customers, employees and the public. Accidents and onboard incidents risking customer injuries should be minimized using a combination of employee training, customer education, timely vehicle maintenance, employee recognition program, and investigation of accidents and incidents, among others.
- <u>*Reliability*</u> Ensure that YCAT vehicles operate as scheduled with consistently high ontime performance in all service modes. Key performance indicators include:
 - <u>Missed Trips</u> A one-way trip not completed or arriving at the terminal point behind schedule by more than one-half of the headway for fixed route service, or outside of the scheduled pick-up window for paratransit and on-demand services. Total monthly missed trips should not exceed one percent (1%) of all scheduled trips.
 - <u>Late Trips</u> A one-way trip that passes consecutive time points more than five minutes behind the published time for fixed route service, or more than 20 minutes behind scheduled pick-up window for paratransit and on-demand services. Total monthly late trips should not exceed five percent (5%) of all scheduled trips.
 - <u>Early Trips</u> A one-way trip that passes consecutive time points ahead of the published time for fixed route service or arrives more than 20 minutes ahead of scheduled pick-up window for paratransit and on-demand services. Total monthly early trips should be less than one percent (1%) of all scheduled trips.
 - <u>Transfer Coordination</u> OnCall and on-demand services should be designed to minimize transfer wait times to/from accessible fixed route service at designated transfer points.
 - <u>Road Call Frequency</u> The average number of vehicle miles operated between road calls is a key measure of vehicle reliability. While no standard is proposed, reasonable efforts should be made to minimize road calls. A road call is any inservice vehicle malfunction requiring a maintenance response in the field and resulting in a schedule delay of 20 minutes or more.

- <u>Vehicle Condition and Availability</u> All buses operating in revenue service must be dependable to minimize missed trips and service disruptions. Key performance indicators include:
 - <u>Fleet Age</u> The average age of the revenue vehicle fleet should not exceed onehalf of the useful life of the vehicles by category per Federal Transit Administration definition (Circular 9030.1A).
 - <u>Spare Vehicle Ratio</u> YCAT should maintain spare vehicles equal to 20% of the maximum peak number required to provide for daily service. The spare ratio applies individually to vehicle types per FTA definition.
 - <u>Fleet Management Plan</u> Key activities including preventive maintenance inspections, running repairs, component rebuilds and rehabilitation, which are important components of asset management, shall be documented in a maintenance plan and updated annually.
- <u>Comfort and Convenience</u> To be attractive to current and future customers, YCAT service should be perceived to be a comfortable travel option relative to other travel options. Key performance measures range from vehicle cleanliness to seating availability, onboard heating and air conditioning operability, condition of bus stops and waiting areas, access to real-time schedule and vehicle location information, simplified fare payment, and other amenities.
 - <u>Seating Availability</u> Generally all customers should have access to a seat while riding YCAT buses. During peak hours when standees may occur, passenger loads should not exceed 125% of seated capacity on consecutive trips in the same direction.
 - <u>Onboard Conditions</u> All revenue vehicles should be equipped with operable heating and air conditioning units as seasonal weather conditions warrant.
 - <u>Bus Stop Amenities</u> Improvements ranging from sheltered waiting area and benches to real-time bus arrival information, to bike lockers and parking should be concentrated at major bus stops and at existing transit hubs.

4.2 Service Design Criteria

Design criteria include a combination of static indicators and active measures of transit system functionality that reflect system concept, level of service preferences, customer expectations and peer performance thresholds. Design criteria define the form and function of the transit system based on three primary service characteristics:

<u>Service coverage</u> refers to the effective reach of the transit network. The transit operating environment in several areas in the Yuma region can be challenging for fixed route service, which depends on development density and complete streets to attract large numbers of walk-up customers at bus stops. On the other hand, the concentration of commercial and institutional destinations along the US 95 corridor offers a solid foundation for enhanced fixed route transit service. Complementary OnCall paratransit service coverage is ³/₄ of a

mile of the fixed route system. The transit system should provide convenient access to as many residents, businesses and other destinations as possible within fiscal limitations.

- <u>Residential Access</u> One measure of system coverage is the percentage of total service area residents with access to service. Access standards are defined by service mode measured in terms of walking distance to the nearest bus stop for fixed route service; and response time for on-demand personal mobility on demand (PMOD) service.
- <u>Access to Non-residential Destinations</u> Recognition of major business and institutional trip generators for employment and commercial activities including:
 - Medical Facilities Yuma Regional Medical Center, Yuma Rehabilitation Hospital, Yuma Regional Corporate Center, medical offices and out-patient facilities.
 - Schools University of Arizona, Arizona Western College, Northern Arizona University-Yuma, and several middle and high schools.
 - Shopping Centers Walmart, Target, Yuma Palms Shopping Center, Las Palmillas Shopping Center, Southgate Mall.
 - Public Facilities government offices, human service agencies, libraries and senior centers are frequent destinations for transit riders, particularly youth and senior citizens.
- <u>Service frequency</u> refers to the interval of time or "headway" between consecutive buses
 passing a given point along a route. Transit users universally prefer high-frequency
 service, which by industry definition means 15 minutes or better headways. As long-range
 design objective targets 15-minute weekday service frequency is an appropriate longrange design target for YCAT's higher capacity routes. The recommended five-year
 objective is to improve headways to 30 minutes on weekdays and Saturdays on the US
 95 corridor. Because complementary OnCall paratransit and on-demand Flex services do
 not operate on a fixed schedule, service frequency is best defined by the percentage of
 passenger demand that cannot be accommodated on the system.
- <u>Service span</u> refers to the days and hours during which transit service is provided on a route. Beginning and ending times for complementary paratransit service should be comparable to the fixed route service.

4.3 Performance Monitoring and Evaluation Framework

Performance metrics provide the mechanisms needed to monitor and evaluate whether adopted objectives are being achieved. When possible, performance measures should include quantifiable indicators based on frequently reported operating statistics, such as total ridership, service hours and miles operated, capital and operating costs incurred, fare revenues collected, schedule reliability, system safety, or similar parameters. There are four main features of the performance monitoring framework:

1. The performance monitoring system should build upon the foundation of performance measures required by state and federal laws and regulations. The following provides the

performance measures that are required by either Title VI or the Transportation Development Act. Please note that some of the performance measures below are not recommended for being part of the core set of performance standards. Several of the performance standards are required but may not be as important to track on a regular basis by YCIPTA management and reviewed by the YCIPTA Board. The following performance standards are typically reported:

- Farebox recovery ratio
- Operating cost per passenger
- Operating cost per vehicle service hour
- Passengers per vehicle service hour
- Passengers per vehicle service mile
- Vehicle service hours per employee

Required by Title VI Program:

- Vehicle load (every three years: annual report)
- Vehicle headways (every three years: annual report)
- On-time performance
- Service availability standard (every three years: annual report)
- Vehicle assignment policy (every three years: annual report)
- 2. Establish a minimum and target performance standard. A target performance standard is what YCIPTA would strive to achieve over a five-year period. A minimum standard is the floor of what would be considered acceptable performance.
- 3. **Distinguish Performance among different service types**. Different performance measures for systemwide, fixed route and OnCall. Performance be tracked by service mode and systemwide to reflect the different service objectives.
- 4. Not meeting minimum performance standards should trigger a review of performance and evaluate potential mitigating measures. It is important to establish a feedback loop when performance is not met or when evaluating pilot projects recommended in this SRTP.

4.4 **Performance Metrics**

Transit industry performance measurement best practices are reflected in *TCRP Report 88: A Guidebook for Developing a Transit Performance-Measurement System*, and the *Report on California Transit Performance Measures* prepared for Caltrans by the Mineta Institute. TCRP Report 88 identifies over 400 transit performance measures divided into seven categories:

 <u>Service Availability</u> measures the quantity of transit access based on when (*i.e.*, span), where (*i.e.*, coverage and stop location), and how often (*i.e.*, frequency) transit services are available. These are primarily design criteria that do not fluctuate except when consciously reset by budgetary or policy changes. Therefore, they do not need to be monitored, measured and reported on a routine basis.

- 2. <u>Service Delivery</u> measures the quality of customers' day-to-day transit travel experience in terms of service reliability, comfort and convenience. Key service quality indicators include network coverage, service span and frequency, available capacity (loading condition), and utilization (ridership and productivity). This group includes both measures of dynamic conditions that require continual monitoring and frequent reporting on a monthly or quarterly basis, as well as relatively static design criteria.
- <u>Safety/Security</u> measures the likelihood that an accident will occur involving customers, or that a customer or employee will become a crime victim while using transit. Examples of performance measures in this category include accident rates per 100,000-mile, injury accidents per passenger miles, and quantity of safety devices and personnel. These are dynamic measures of preferred outcomes that warrant continual monitoring and quarterly reporting.
- 4. <u>Community Impact</u> measures quality-of-life impacts on service area communities in terms of access to employment, economic growth and productivity, personal mobility and finances, pollution reduction, and equitable distribution of transit service. These are primarily preferred outcomes that are attainable over a multi-year timeframe. As such, they require regular monitoring and periodic reporting.
- 5. <u>Maintenance</u> measures the safety, reliability and condition of revenue vehicles in terms of average fleet age and mileage, road calls per 100,000 miles, conformance to scheduled maintenance inspections, among others. These are dynamic measures of preferred outcomes that warrant continual monitoring and quarterly reporting.
- 6. <u>Financial Performance</u> measures how efficiently resources are deployed to meet travel demand within budgetary constraints. Key performance measures include net cost per revenue hour and per customer boarding applied to individual routes, and farebox recovery generally applied to the system.
- 7. <u>Agency Administration</u> measures organizational efficiency in terms of employee productivity (*e.g.*, vehicle miles per employee), employee relations, and the percentage of the total operating budget consumed by general and administrative (G&A) expenses. These are dynamic measures of preferred outcomes that warrant ongoing monitoring and annual reporting.

4.4.1 Fixed Route Performance Indicators

Key performance indicators for YCAT fixed route services are summarized in Exhibit 4.1. These metrics provide the basis for service evaluation and most directly influence proposed changes to the level of service operated on individual routes at various times of the service day. Transit monitors key performance indicators on an ongoing basis through monthly reports.

Key Performance Measure Indicator		Standard
Cost Efficiency	Cost per revenue hour	Base year + CPI
Service Effectiveness	Passengers per revenue hour	15 per hour New service (< 2 yrs.) – 10 per hour

Exhibit 4.1: YCAT Fixed Route Key Performance Indicators

Preferred outcome metrics are summarized in Exhibit 4.2. These are active indicators of dynamic performance of system functions such as transportation operations, maintenance, and administration. A new measure – annual transit rides per capita – replaces Percentage annual increase in total boardings as an indicator of ridership growth,

Preferred Outcome	Measure	Target
Ridership Growth	Annual Rides per Capita	
Reliability	Schedule adherence (percent on-time) Missed trips Miles between road calls	95% > < 1% 14,000
Safety	Preventable accidents per 100K miles Passenger injuries per 100K miles	< 1.5 < 1.0
Customer Service	Bi-annual survey results Complaints per 100K customer boardings	Rating of 3.0 or better < 100

Exhibit 4.2. YCAT Fixed Route Preferred Outcomes

The SRTP also identified various management and marketing initiatives as part of the performance measurement system. These actions are inherent to transit system management and do not necessarily demand dynamic quantitative measurement. Examples cited in the SRTP include:

- Employ technology cost effectively
- Annual marketing program
- Public information program
- Community association memberships and attendance
- Participation in community events
- Participation in industry conferences

4.4.2 OnCall Performance Metrics

Key performance indicators for OnCall (paratransit) services are summarized in Exhibit 4.3.

Key Performance Indicator	Measure	Standard
	Cost per revenue hour	Base year + CPI
Cost Efficiency	Cost per revenue mile	Dase year + CFT
Service Effectiveness	Passengers per revenue hour	2.5 >
	Net cost per passenger	Base year + CPI
Cost Effectiveness	Farebox recovery (% of total operating cost)	10%

OnCall service design guidelines are summarized in Exhibit 4.4. These are static measures used to shape service design and optimize the distribution of system resources as well as ensure legislative compliance. The targets indicate desired FY 2025 attainment thresholds.

Design Criteria	Measure	Target		
Service Coverage	Percent residents served within ¾-mile of a fixed route bus route	100%		
Service Span Operating days of service		Same as fixed route system		
Average Wait Time				
Transit Travel Time	Time relative to comparable travel via personal vehicle	< 1.5x personal vehicle travel time		

Exhibit 4.4: OnCall Service Design Criteria

Preferred outcome metrics are summarized in Exhibit 4.5. These are active indicators of dynamic performance of system functions such as transportation operations, maintenance, and administration.

Preferred Outcome	Measure	Target
Ridership Growth	Percentage annual increase in total boardings	Population growth
Reliability	Schedule adherence (percent on-time)	90% >
	Missed trips	< 2%
	Miles between road calls	10,000
Safety	Preventable accidents per 100K miles	< 1.5
	Passenger injuries per 100K miles	< 1.0
Customer Service	Percentage of calls handled w/i 5 seconds	
	Complaints per 100K customer boardings	< 100

Exhibit 4.5: OnCall Service Preferred Outcomes

5.0 EXISTING TRANSIT SYSTEM

5.1 History

General public transit service in Yuma began in February 2000 as Greater Yuma Area Dial-A-Ride sponsored by Yuma Metropolitan Planning Organization (YMPO) and operated by the Saguaro Foundation. Transit service implementation followed the recommendations of the first regional transit plan developed in 1998.



Fixed route service began in November 2000 with YMPO initially subsidizing the privately operated *Valley Transit* route between San Luis and Yuma. A second route to Yuma, AWC and Fortuna Foothills was added in October 2001. YMPO subsequently assumed public ownership in 2002 and contracted with the Saguaro Foundation to operate the system under the Yuma County Area Transit (YCAT) brand, which was adopted in July 2002.



New routes were added in 2003 and 2004 until State of Arizona Local Transportation Fund (LTF) revenues were substantially reduced, resulting in a 50% reduction in YCAT level of service. YMPO member jurisdictions decided to increase local transit funding in 2005 to allow for the restoration of service with some

changes. A second funding shock occurred in June 2010 when the City of Yuma temporarily discontinued its transit funding. This resulted in the elimination of two Yuma city routes and a rollback of service span to Monday through Saturday from 6:00 am to 6:00 pm in October 2010.

Around the same time area local governments took formal steps to create the Yuma County Intergovernmental Public Transportation Authority (YCIPTA) to administer, plan, operate and maintain public transit services throughout Yuma County. The Town of Wellton and City of Somerton passed resolutions in September 2010 to petition Yuma County to form the IPTA. The Cities of San Luis and Yuma adopted similar resolutions in October 2010. Northern Arizona University petitioned the County to join the IPTA in December 2010. These led to the formation of IPTA in December 2010 with six members including Yuma County. Arizona Western College petitioned YCIPTA to join the agency in August 2011. The Cocopah Indian Tribe followed suit in October 2011, and the Quechan Indian Tribe became the ninth ICPTA member in April 2012.

YMPO formally transferred ownership and operation of YCAT to YCIPTA in July 2012. The fixed route network was restructured later that year consistent with recommendations of the 2011 Yuma Regional Transit Study. Following completion of a new Short-Range Transit Plan in 2013, the system was further restructured in August 2014 to eliminate one-way loops and reduce onboard transit travel times with more direct routing. The Imperial County Transportation Commission & Quechan Indian Tribe provided funding for Turquoise 10 service to El Centro three days per week in 2016. Major milestones in the 22-year evolution of YCAT are highlighted in Exhibit 5.1.

Date	Development Milestone
1998	YMPO facilitates first area public transit plan.
Feb 2000	Yuma Area Dial-a-Ride service operated by Saguaro Foundation with YMPO funding.
Nov 2000	YMPO subsidizes privately-operated Valley Transit Route 15 bus line between San Luis and Yuma.
Nov 2001	New Valley Transit Route 13 serving Fortuna Foothills begins operation.
Oct 2002	YMPO assumes public ownership of fixed route and Dial-a-Ride services; contracts with Saguaro Foundation to operate the system under the YCAT brand.
Oct 2003	Cocopah Indian Tribe contracted with YMPO to provide shuttle between the Cocopah Casino and the East and West Cocopah Reservations.
2004	Elimination of State of Arizona LTF funding requires a 50% reduction of YCT service.
2005	YMPO member jurisdictions contribute additional funding to replace lost LTF; service restored with some changes.
Jan 2006	Service to Wellton initiated.
2006	Cocopah Indian Tribe received FTA Tribal Transit Program funding to start the Purple route connecting the North Cocopah Reservation with the West Cocopah Reservation.
2007	Dial-a-Ride eligibility limited to older adults (60+) and persons with disability.
2009	YCAT operated Monday- Saturday from 6:00 a.m. to 10:00 p.m. on seven routes and Greater Yuma Area Dial-A-Ride.
Spring 2010	Yuma City Council voted to temporarily discontinue funding for YCAT. YMPO Executive Board votes to discontinue YCAT operations on June 30, 2010.
Oct 2010	Shutdown averted with service reduced to five routes plus complementary paratransit operating Monday–Saturday from 6:00 a.m. to 6:00 p.m. First Transit replaces Saguaro as contract service provider.
Jan 2012	Responsibility for YCAT transferred from YMPO to YCIPTA. System restructured per 2011 Yuma Regional Transit Study recommendations. Yuma routes restored, new service to Fort Yuma Quechan Reservation; Saturday service added to East Cocopah Reservation.
July 2012	YCAT OnCall limited to ADA-eligible customers only.
Sep 2013	YCAT Vanpool Program created.
Oct 2013	Purple 6A created to link North, East & West Cocopah Reservation lands with a single route; Violet 7 discontinued.
Aug 2014	System restructured per 2014 SRTP recommendations to reduce route duplication and improve service productivity. Red 1 discontinued; Orange 2 & Yellow 95 interlined; multiple routing and schedule adjustments.
Jan 2016	10 Turquoise reduced to two days per week (Mon-Wed) from three days per week (Saturday discontinued).
July 2018	10 Turquoise restored to three days per week. (Mon-Wed-Fri).

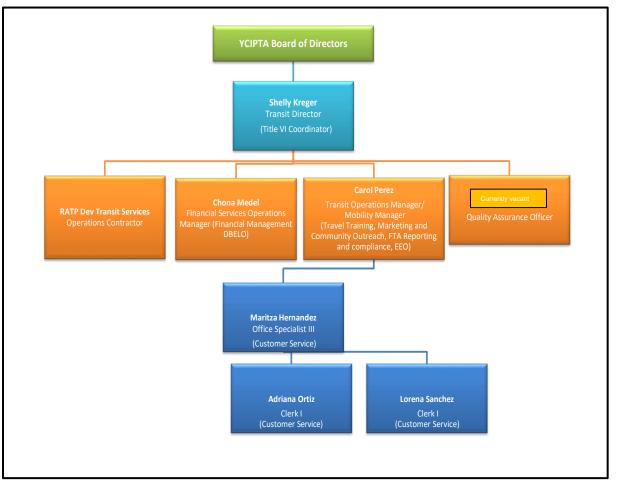
Exhibit 5.1.	Yuma Transit S	ystem Developme	nt Milestones,	1998 – 2020
--------------	----------------	-----------------	----------------	-------------

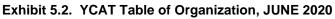
5.2 Organization

YCAT is wholly owned and managed by YCIPTA, which was created per Arizona Revised Statutes Title 28 on December 13, 2010 by the Yuma County Board of Supervisors to administer, plan, operate and maintain public transit services throughout Yuma County. YCIPTA members include Yuma County, the Arizona cities of Yuma, San Luis and Somerton, the Town of Wellton, the Cocopah and Quechan Indian Tribes, Arizona Western College, and Northern Arizona University.

The nine-member YCIPTA Board of Directors sets overall policy and managerial direction for YCAT. One Board member is selected by each member jurisdiction. YCAT management staff includes a Transit Director, Finance Manager, Operations Manager, and Quality Assurance Manager. Support staff includes an Administrative Specialist and two Customer Information Clerks. YCIPTA has agreements with Yuma County to provide administrative support for human resources, financial services, and treasury. A current organizational chart is shown in Exhibit 5.2.

Current contract service providers include RATP Development Services LLC for fixed route and complementary paratransit operations, and Commute with Enterprise for YCAT Vanpool.



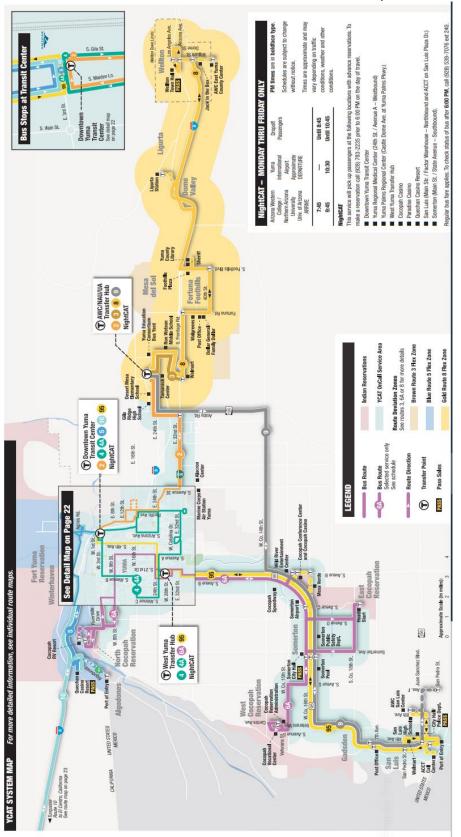


5.3 Service Area

YCAT fixed route and OnCall paratransit services cover a 78-square mile service area containing nearly 200,000 residents of the Arizona cities of Yuma, San Luis, and Somerton, Town of Wellton, Cocopah Indian Reservation, and unincorporated communities of Gadsden, Fortuna Foothills and Ligurta; as well as the Fort Yuma-Quechan Indian Reservation and Winterhaven community in Imperial County, California. Shown in Exhibit 5.3, the network consists of 10 routes extending 344 directional miles and connecting at three transit hubs:

- The Downtown Yuma Transit Center (DYTC) site is located at East 3rd and Gila Streets near the portal entrance to the Amtrak station in the northeast corner of the Downtown Historic district. It is served by five YCAT routes Orange 2, Green 4/4A, Blue 5, Turquoise 10, and Yellow 95, as well as Greyhound intercity service. These routes provide circulation within central Yuma (4/4A, 6, 95) and connect west to El Centro (10) via the Fort Yuma Quechan Reservation (5,10); east to the AWC/NAU/UA campus and Fortuna Foothills (2); and south to Somerton, Gadsen and San Luis (95).
- The AWU/NAU/UA transfer hub is located north of E 24th Street on the AWC campus. It is served by five YCAT routes: Orange 2; Brown 3; Gold 8; Silver 9, and NightCAT. These routes connect to Downtown Yuma (2); east to Fortuna Hills (3,8) and Wellton (8); and south to Somerton, Gadsen and San Luis (9). NightCAT services focus primarily on evening students returning from the AWC/NAU/UA campus area on Monday through Friday evenings.
- The West Yuma transfer hub (WYTH) is located on the north side of West 26th Street at 23rd Avenue, adjacent to the Walmart store. The stop is served by three YCAT routes (Green 4/4A, Purple 6A, Yellow 95), NightCat, and Greyhound. YCAT routes provide circulation within central Yuma (4/4A) and connect to points south including the Cocopah Indian Reservation (6A), Somerton, Gadsen and San Luis (95).

Other transfer points include the Cocopah Casino, downtown San Luis, and El Centro.





5.4 Capital Assets

Facilities

YCIPTA administration and YCAT operations are housed in a leased facility located at 2715 East 14th Street in the Gila Acres industrial area of Yuma. The 2.7-acre site includes a metal building containing garage and administrative office space and unpaved bus parking area enclosed by chain link fencing.

The City is moving ahead with plans to design and construct a multi-modal transportation center inside the historic Hotel Del Sol in Downtown Yuma. When complete, the facility will house YCAT and YCIPTA offices as well as Greyhound bus ticketing, and Amtrak terminal. The exterior will include a pedestrian plaza with bus and rideshare areas, and pedestrian crossings to the Amtrak station and Armed Services Park. Additional building uses will be located on the second and third floors, will be determined through the project development process. With a passthrough agreement with the city, YCIPTA received nearly \$1.9 million received from two FTA grants to pay for project design work currently in progress.

Revenue Vehicles

The active revenue vehicle fleet consists of 28 revenue vehicles including 10 standard heavy duty transit buses, 9 medium duty buses, 9 light duty buses. Additionally, Commute owns 35 vans and SUVs utilized in the YCAT Vanpool Program. A fleet roster current as of April 2021 is provided as Exhibit 5.4.

Non-Revenue Vehicles

YCAT has eleven support vehicles including a shop service truck, two pickup trucks, two SUVs, three minivans, and three sedans.

The revenue and non-revenue vehicle replacement schedule, by fiscal year is presented in Chapter 8, (Exhibit 8.1: Capital Project Plan – FY 2020–21 through FY 2025–26).

YCAT Fleet No.	Year / Make	Model	Seated Capacity	Standee Capacity	Fuel Type	Length	In service	Age	Mileage 08/31/2020	Eligible for Replacement
Standard Si	ze Heavy Duty Buses - 1	2 year / 500,000 mile	life cycle							
137	1997 New Flyer	D40F	39	23	D	40	Jan-97	24	803,579	Yes
138	1997 New Flyer	D40F	39	23	D	40	Jan-97	24	154,069	Yes
149	1997 New Flyer	D40LF	39	23	D	40	Jan-97	24	739,512	Yes
200	2016 Gillig	Low Floor	39	34	D	40	May-16	4	252,375	2028
201	2016 Gillig	Low Floor	39	34	D	40	May-16	4	226,066	2028
202	2019 Gillig	Low Floor	39	34	D	40	Feb-19	2	91,230	2031
203	2019 Gillig	Low Floor	39	34	D	40	Mar-19	1	102,493	2031
204	2019 Gillig	Low Floor	39	34	D	40	Mar-19	1	89,075	2031
205	2019 Gillig	Low Floor	39	34	D	40	Mar-19	1	86,364	2031
206	2019 Gillig	Low Floor	39	34	D	40	Mar-19	1	79,436	2031
						A	verage age	8.6		
Medium Size	e Medium Duty Buses - 7	7 year / 200,000 mile	ife cycle							
142	Freightliner	Specialty Trolley	30	0	D		Sep-06	14	479,126	Yes
144	Freightliner	Specialty Trolley	30	0	D		Sep-06	14	75,797	Yes
126	2010 Chevy C5500	ENC Passport	32	18	D		Feb-10	11	513,894	Yes
129	2010 Chevy C5500	ENC Passport	32	18	D		Mar-10	10	505,251	Yes
130	2010 Chevy C5500	ENC Passport	32	18	D		Mar-10	10	493,954	Yes
150	2016 ARBOC	Freightliner	34	10	D	34	Aug-17	3	93,038	2023
151	2016 ARBOC	Freightliner	34	10	D	34	Aug-17	3	119,010	2023
152	2016 ARBOC	Freightliner	34	10	D	34	Aug-17	3	120,376	2023
153	2016 ARBOC	Freightliner	34	10	D	34	Jun-18	2	94,046	2023
						А	verage age	5.1		
Medium Size	e Light Duty Buses - 5 ye	ear / 150,000 mile life	<u>cycle</u>							
300	2019 Ford	E350 Starcraft	14/2	0	G	22	Jul-19	1	90,484	2024
301	2019 Ford	E350 Starcraft	14/2	0	G	22	Jul-19	1	75,794	2024
302	2020 Ford	E350 Starcraft	14/2	0	G	22	Jan-20	1	24,412	2025
303	2020 Ford	E350 Starcraft	9/2	0	G	22		0		2025
350	2020 Ford	E350 Starcraft	18/2	0	G	22		0		2025
351	2020 Ford	E350 Starcraft	18/2	0	G	18		0		2025
						А	verage age	2.2		
Small Size L	ight Duty Buses and Va	ns - 4 year / 100,000 i	nile life cycl	<u>e</u>						
117	2010 Ford E350	ENC Aerolite	8+2	0	G		Jan-10	11	375,065	Yes
122	2010 Ford E350	ENC Aerolite	6+2	0	G		Feb-10	11	270,367	Yes
123	2010 Ford E350	ENC Aerolite	6+2	0	G		Feb-10	11	301,207	Yes
						A	verage age	3.2		

5.5 Fixed Route System

YCAT fixed routes primarily adhere to defined alignments and published timetables with customer boardings and alightings occurring mostly at posted bus stops. Weekday service consists of 10 routes operating between 5:30 am and 10:45 pm, although service span varies by route and only NightCAT runs after 8:07 pm. Six routes operate on Saturday between 9:15 am 6:30 pm. Most routes operate on hourly headways. Key network design characteristics are compiled in Exhibit 5.5.

	Terminals		Service Coverage	Service Span		Service F	requency	
Route	Terminal 1 Terminal 2		Key Trip Generators	Begin ^{Weekday} Saturday	End Weekday Saturday	Weekday minutes	Saturday minutes	
00 0 JU /EX			Arizona Western College, Northern Arizona University, Univeristy of	5:27 AM	8:15 PM	60		
2 Orange - Colleges/E Yuma	Downtown YTC	AWC/NAU/UA Hub	Arizona, Yuma Palms Regional Center	9:26 AM	6:21 PM		60	
3 Brown - Fortuna Foothill	0			7:57 AM	6:24 PM	60		
Shuttle	County Library	AWC/NAU/UA Hub	Walmart, County Library	10:57 AM	5:24 PM		60	
4/4A Green - Central Yuma			Social Security, Yuma Palms Regional Center, Yuma Int'l Airport,	6:53 AM	7:16 PM	60 (2-way)		
Circulator	Downtown YTC	W Yuma Hub	Big Curve SC, Southgate Mall, Yuma Regional Medical Center, Walmart	9:53 AM	4:16 PM		60 (1-way)	
			t Ft. Yuma Reservation, Quechan Community Center/Social Services, Winterhaven, Andrade Port of Entry	7:19 AM	6:11 PM	60		
5 Blue - Quechan Shuttle	Downtown YTC	Quechan Casino Resort		10:19 AM	4:11 PM		60	
6 Purple - Avenue A / Cocopah	N Cocopah Reservation		North, East & West Cocopah Reservation, Cocopah Casino Resort,	6:57 AM	6:30 PM	60		
Reservation	Admin Office at Veternas Drive	Cocopah Casino Resort	Somerton	9:57 AM	3:55 PM		60	
8 Gold - I-8/Welton	Wellton (Arizona Av & William St)	AWC/NAU/UA Hub	AWC E Yuma County Center, Ligurta Station, Walmart, County Library	6:55 AM	4:52 PM	1 AM / 2 PM trips		
9 Silver - South County AWC	San Luis (Avenue F &	AWC/NAU/UA Hub	San Luis, Gadsen, Somerton	5:46 AM	6:16 PM	4 NB / 2 SB		
Connector	Olivo)	AWC/NAU/UA HUD		Monday thru T	hursday only	trips		
10 Turquoise - I-8/Central			Paradise Casino, Gonzo's Super Save, Winterhaven Superior Court,	7:30 AM	4:17 PM			
Yuma	Downtown YTC	El Centro Bus Terminal	Quechan Casino, Imperial Valley Mall, El Centro Medical Center	Mon, Weo	l, Fri only	2 round trips		
	Deverterer VTO		Yuma, Cocopah, Mesa Verde/Orange Grove, Somerton, Gadsen,	5:35 AM	8:07 PM	30 / 60		
95 Yellow - Hwy 95 South	Downtown YTC	San Luis (2nd & B)	San Luis	9:09 AM	6:43 PM		60	
99 Night Cat	AWC/NAU/UA Hub	Flex	Winterhaven, Yuma, Somerton, San Luis, Cocopah and Quechan/Fort Yuma Reservations, Fortuna Foothills and unincorporated areas within a %-miles radius of a YCAT route.	7:45:00 PM 	10:45:00 PM 	2 trips		

Four fixed routes also offer flexible service by customer request in select service areas:

- Brown 3 provides flexible pickup and drop-off service in the Fortuna Foothills and Mesa del Sol areas. The bus will travel anywhere within a defined zone and provide a transfer to Orange Route 2 at the AWC/NAU/UA transfer hub.
- Blue 5 provides service from the DYTC to Winterhaven, California via Ft. Yuma Indian Reservation. The bus can flex off route up to ³/₄ mile on either side of the established fixed route upon customer request either to the bus operator or by phone at least one hour in advance.
- Purple 6A will flex off route up to ³/₄ mile on either side of the established fixed route on Cocopah Reservation lands upon customer request either to the bus operator or by phone at least one hour in advance. Requests for flex service are limited to the first four per one-way trip.
- Gold 8 (serving Arizona Western College/Northern Arizona University/University of Arizona to Wellton via Fortuna Foothills) will flex off route up to 1.5 miles on either side of the fixed route upon customer request to the bus operator or by phone at least one hour in advance.

The route coverage analysis based on an evaluation of 2010 U.S. Census data completed for the YCAT Transportation Development Plan completed in 2011 and detailed in YCAT's FY 2018-

2019 Performance Report, about 77% of the population has a bus route within a half mile reach within the urbanized area.¹

5.5.1 System Performance

This section provides an overview of YCAT system performance since the last significant system restructuring in 2014-15. Historical operating statistics and key performance indicators for the past five years are compiled in Exhibit 5.6.

Exhibit 5.6.	Fixed Route S	System	Performance.	FY 20	16 – FY 2020
		<i>y</i> stem	r chronnanoc,		

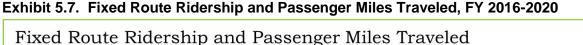
FY	Total Operating		Net Operating	Annual	Passenger	Revenue	Revenue	Peak	Service Area
Fĭ	Cost	Fare Revenue	Cost	Boardings	Miles	Vehicle Hours	Vehicle Miles	Vehicles	Population
2016	\$3,557,074	\$531,536	\$3,025,538	425,575	4,725,801	37,593	842,228	16	195,751
2017	\$3,729,271	\$418,124	\$3,311,147	421,396	4,711,129	37,906	842,094	16	195,751
2018	\$3,091,017	\$416,688	\$2,674,329	437,956	4,512,988	37,408	835,223	14	195,751
2019	\$4,547,418	\$415,121	\$4,132,297	458,831	4,407,592	36,133	778,830	14	195,751
2020	\$4,462,015	\$325,093	\$4,136,922	377,419	3,811,932	36,500	800,561	14	195,751
Key P	Key Performance Indicators								
FY	Total Cost per Boarding	Average Fare	Farebox Recovery	Net Cost per Boarding	Net Cost per Revenue Hour	Boardings per Revenue Hour	Annual Boardings per Capita	Annual Boardings per Peak Vehicle	Average Trip Length
2016	\$8.36	\$1.25	14.9%	\$7.11	\$80.48	11.3	2.2	26,598	5.6
2017	\$8.85	\$0.99	11.2%	\$7.86	\$87.35	11.1	2.2	26,337	5.6
2018	\$7.06	\$0.95	13.5%	\$6.11	\$71.49	11.7	2.2	31,283	5.4
2019	\$9.91	\$0.90	9.1%	\$9.01	\$114.36	12.7	2.3	32,774	5.7
2020	\$11.82	\$0.86	7.3%	\$10.96	\$113.34	10.3	1.9	26,959	4.8
Opera	ting Statistic	s by Servic	e Day						
		Ridership			Revenue Hours		Peak Vehicles		
FY	Average Weekday	Average Saturday		Average Weekday	Average Saturday		Weekday	Saturday	
2016	1,554	527		134	57		16	9	
2017	1,530	522		140	53		16	8	
2018	1,621	520		134	52		14	9	
2019	1,680	652		134	54		14	9	
2020	1,525	550		134	54		14	9	
Perfor	mance Indic	ators by Se	ervice Day						
	Rid	ership Producti	vity	v	ehicle Productiv	ity		Operating Days	
FY	Average Weekday	Average Saturday		Average Weekday	Average Saturday		Weekday	Saturday	
2016	11.6	9.2		97	59		256	51	
2017	10.9	9.8		96	65		251	53	
2018	12.1	10.0		116	58		253	52	
2019	12.5	12.1		120	72		251	52	
2020	11.4	10.2		109	61		252	52	

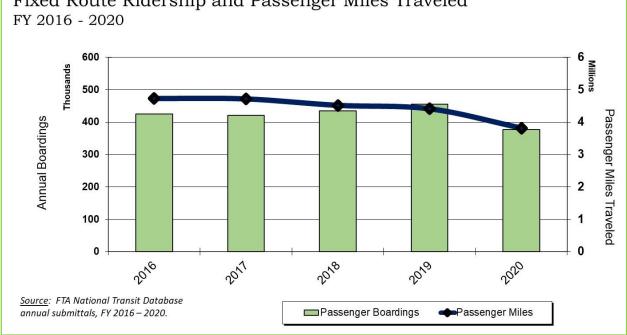
Source : National Transit Database Annual Agency Profiles, FY 16-19; NTD Report (rev. 5), FY 20

Recent ridership trends are reflected in complementary key performance indicators – total annual boardings and total annual passenger miles traveled. Shown in Exhibit 5.7, total boardings (prepandemic) trended positive over the past five years while total passenger miles traveled trended negative. YCAT experienced modest ridership growth between July 2015 and February 2020. Total boardings increased cumulatively 7.8% between FY 2016 and FY 2019, averaging 1.95% annually over four fiscal years. FY 2020 ridership increased 2.4% through the initial eight months of FY 2020 (February)

¹ YCAT FY 2018-2019 Performance Report, p. 17.

However, the COVID-19 emergency triggered a sharp decline with year-over-year monthly decreases of 35% in March and 70-75% in April, May and June 2020. Consequently, FY 2020 ridership of 377,419 total boardings reflects a 17.7% decline from the prior year FY 2019. In contrast, total passenger miles traveled declined by cumulatively 6.7% from FY 2016 to FY 2019, averaging 1.7% annually over four fiscal years. Due to the COVID-19 emergency, total passenger miles traveled declined by 13.5% in FY 2020.





Service productivity trends are reflected in complementary performance indicators – Per capita transit ridership (*i.e.*, annual transit trips per service area resident) and ridership productivity (*i.e.*, average number of boardings per revenue service hour). Shown in Exhibit 5.8, both indicators trended slightly positive from FY 2016 through the initial eight months of FY 2020. Due to the COVID-19 emergency, average boardings per revenue hour and per capita declined by 17% in FY 2020.

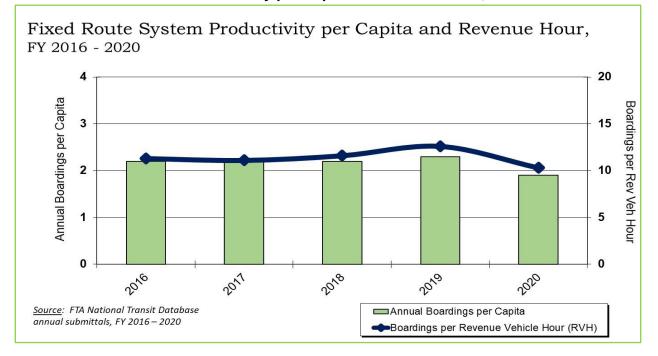
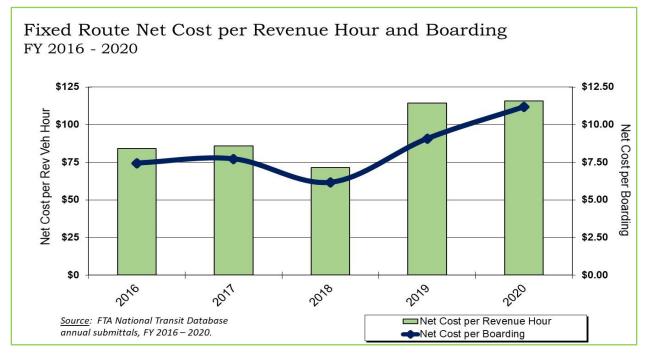


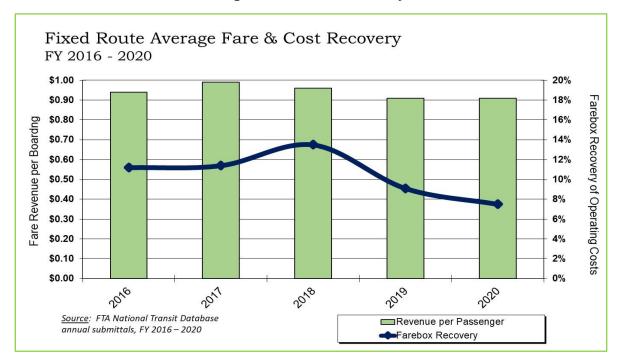
Exhibit 5.8. Fixed Route Productivity per Capita and Revenue Hour, FY 2016 - 2020

Operating cost trends are reflected in complementary performance indicators – Net cost per revenue vehicle hour and net cost per boarding. Shown in Exhibit 5.9, both indicators highlight the rising unit cost of service.





The sufficiency of operating revenues is reflected in complementary performance indicators – average fare paid and farebox recovery (*i.e.*, the percentage of total operating cost recovered by farebox revenues). Shown in Exhibit 5.10, the average fare has varied nominally above \$0.90 since FY 2016. Meanwhile, farebox recovery declined as total operating costs typically rise from year to year while fare revenues are limited to ridership growth in years following a fare increase. The current fare structure was adopted in 2014.





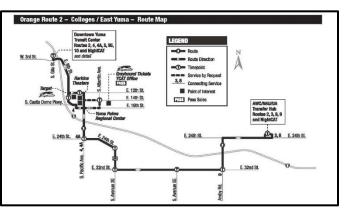
5.5.2 Route Descriptions

Orange 2 - Central Yuma - East Yuma - AWC/NAU/UA

Orange 2 covers an eight-mile alignment extending east from the DYTC to the AWC/NAU/UA transfer hub via primarily E 8th Street, E 12th/E 16th Streets, S Pacific Avenue, E 24th Street,

Avenue 3E, E 32nd Street, Araby Road and E 24th Street. Buses operate hourly on weekdays and Saturdays. In addition to the route terminals, major destinations served by Orange 2 include Yuma Palms Shopping Center, Yuma Food Bank, Greyhound bus stop, and the YCAT office (by request for a route deviation).

The present alignment was initiated in August 2015 when Orange 2 was rerouted in both directions via East 32nd Avenue

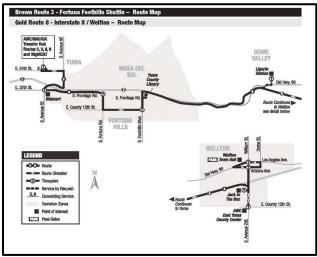


and interlined with Yellow 95 through the DYTC (*i.e.*, westbound Orange 2 buses continue as southbound Yellow 95 while eastbound Yellow 95 buses continue as eastbound Orange 2 buses). The weekday schedule includes 12 round trips plus four truncated evening trips running between Downtown and Yuma Palms only. The Saturday schedule consists of five round trips plus four evening truncated trips running between Downtown and Yuma Palms.

During FY 2019, Orange 2 generated 35,825 total boardings with an average of 8.4 boardings per revenue hour of service provided. The route had the fourth highest ridership among 10 routes and was 32% less productive than the system average.

Brown 3 - Fortuna Foothills / Gold 8 - I-8/Wellton

These routes appear on a common timetable because both cover a common alignment between the Yuma County Library Foothills Branch located on the I-8 South Frontage Road east of the Foothills Boulevard interchange and the AWC/NAU/UA campus (E 24th Street east of S Avenue 8E). Brown 3 covers a 10.6-mile alignment extending east from AWC/NAU/UA transfer hub to the Foothills Branch of the Yuma County Library in Fortuna Hills via E 24th Street, S Avenue 9E, I-8 S Frontage Road, S Fortuna Road, E County 12th Street, and S Foothills Boulevard. In addition to both terminals, major destinations along the route include Walmart, Castle Dome Middle School, Fry's Supermarket, Goodwill Store, US Post Office, and other businesses.



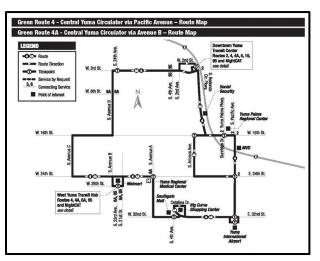
Gold 8 originally served the entire Yuma-AWC/NAU/UA-Fortuna Foothills-Wellton corridor. Brown 3 began in Spring 2012 to serve the Fortuna Foothills area generally located east of the AWC/NAU/UA campus and straddling I-8. It was modified in January 2013 to replace limited fixed route service previously provided by an Orange 2/2A service variation. In late 2013, Gold 8 was modified to serve only the AWC/NAU/UA-Fortuna Foothills-Wellton segment with connections to Yuma provided with a transfer to Orange 2 at the AWC/NAU/UA transfer hub.

The combined weekday schedule consists of 10 round trips, of which two westbound trips and one eastbound trip are designated Gold 8, which overlays the entirety of Brown 3 and continues farther east to the Town of Wellton via I-8. Weekday schedules are integrated on a common timetable. The Saturday schedule consists of eight round trips operating as Brown 3.

During FY 2019, Brown 3 generated 8,277 total boardings with low average of 4.0 boardings per revenue hour of service provided. The route had the fourth lowest ridership among 10 routes and operated nearly 68% below the system productivity average. Gold 8 generated 3,838 total boardings with a productivity of 5.2 boardings per revenue hour. The route had the third lowest ridership among 10 routes and was 58% below average system productivity.

Green 4/4A – Central Yuma Circulator

Green 4/4A follows a nearly 17-mile loop alignment through central Yuma via DYTC and WYTH. Green 4 operates clockwise around the loop via primarily S Redondo Center Drive, E 16th Street, S Pacific Avenue, E 32nd Avenue, S Avenue A, W 24th Street, S Avenue C, W 16th Street, S Avenue B and W 3rd Street. Green 4A operates counterclockwise using mostly the same alignment except for use of S Arizona Avenue rather than S Pacific Avenue between E 24th Street and 16th Street. In addition to DYTC and West Yuma Transit Hub, major destinations along the route include Yuma



Regional Medical Center, Yuma Palms Shopping Center, Motor Vehicle Department office, Yuma International Airport, Big Curve Shopping Center, Southgate Mall, Walmart, Kofa High School and Cibola High School.

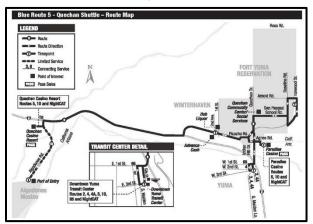
The current alignment was largely in place before the 2012 system restructuring with adjustments made in January 2013 to improve schedule adherence and discontinue coverage in an industrial area east of S Avenue 3E. The weekday schedule consists of 12 clockwise and 11 counterclockwise trips. The Saturday schedule consists of six clockwise trips.

During FY 2019, Green 4/4A generated 60,636 total boardings with an average productivity of 10 boardings per revenue hour of service provided. The route had the second highest ridership among 10 routes but was 19% less productive than the system average.

<u>Blue 5 – Yuma-Paradise Casino-Winterhaven-Quechan Reservation / Turquoise 10 – Yuma-Quechan Reservation-El Centro</u>

These routes could appear on a common timetable because both serve common destinations including the DYTC, Winterhaven Center, and Quechan Casino Resort. Blue 5 covers a 13-mile alignment extending north from the DYTC via the Fort Yuma Quechan Reservation and

Winterhaven community to the Quechan Casino Resort on Algodones Road south of the I-8 interchange. Alternating trips extend another two miles to the Andrade Port of Entry. The "short trips" ending at the Casino offer flexible service on the Reservation by customer request at least one hour in advance for the bus to deviate up to ³/₄-mile on either side of the route. In addition to the terminals, key destinations along the route include Fort Yuma Health Care Clinic, Quechan Community Services, Ironwood Community



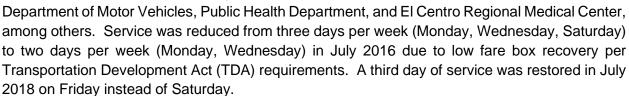
Center, Paradise Casino, Pipa Market, San Pascual Valley Elementary School, Winterhaven downtown businesses and Post Office.

Service began in 2012 after the Quechan Tribe joined YCIPTA. The extension via SR 186 to the Port of Entry was added in 2013. The weekday schedule consists of 11 round trips, of which six serve the Port of Entry and five terminate at the Quechan Resort Casino and use the time saved to offer flex service on the Reservation. The Saturday schedule consists of six trips, of which three serve the Port of Entry and three offer flex service on the Reservation.

During FY 2019, Blue 5 generated 18,630 total boardings with an average productivity of 6.1 boardings per revenue hour of service provided. The route had the fifth highest ridership among 10 routes but was 51% less productive than the system average.

Turquoise 10 overlays Blue 5 between the DYTC and Quechan Casino Resort and continues west approximately 60 miles to El Centro. Service operates on Mondays, Wednesdays and Fridays only. The daily schedule consists of one round trip in the morning departing DYTC at 8:30 am and returning at 11:17 am, and one round trip in the afternoon departing DYTC at 2:30 pm and returning at 5:17 pm. The schedule is adjusted seasonally to account for Daylight Savings Time in California.

Service began in 2013 to provide a connection between eastern Imperial County, California and El Centro where essential services include County and State Courts,

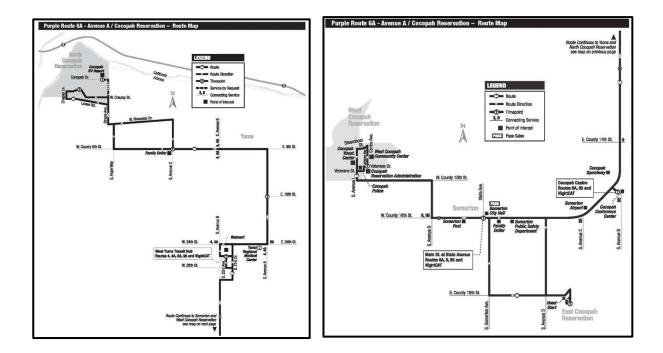


During FY 2019, Turquoise 10 generated 2,084 total boardings with an average productivity of 2.4 boardings per revenue hour of service provided. The route had lowest ridership among 10 routes and was 81% less productive than the system average.

Purple 6A – Cocopah Reservation via Central Yuma and Somerton

Purple 6A is uniquely designed to link the North, East and West Cocopah Reservation lands together with a single direct route. It covers a 30-mile alignment extending from the North Cocopah Reservation east and south through central Yuma via 8th Street, Avenue A and 24th Street to the West Yuma transfer hub; then continues south via Hwy 95 (Avenue B) toward Somerton with stops at the East Cocopah Head Start facility on Cottonwood Drive near County 18th Street, in central Somerton along Somerton Avenue and County 16th Street; and west to the West Cocopah Reservation with stops at the Tribal Office, Community Center, and other services. Within the Cocopah Reservation lands, Purple 6 will flex off route up to ³/₄-mile on either side of the route upon customer request at least one hour in advance. Key destinations along the route

include North Cocopah RV Resort, Yuma Regional Medical Center, Yuma County Developmental Services, Tuscany Plaza, Cocopah Casino Resort & Conference Center, Head Start School, Tierra del Sol Elementary School, Main Street Somerton, Cocopah Museum, Tribal Police, Tribal Administrative Office, Cocopah Community Center, Vocational Training and Social Services Office.



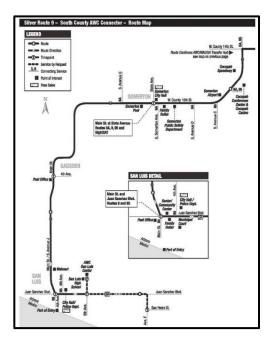
The current alignment was implemented in October 2012 through consolidation of three routes Purple 6, Purple 6A, and Violet 7. The intent was to link the North, West and East Cocopah Reservation lands with a single route and eliminate the transfer required at the West Yuma transfer hub or Cocopah Casino for travel between the three separate areas of the Reservation. The weekday and Saturday schedule consists of 10 South/Westbound and 9 East/Northbound trips operating hourly to one-hour and twenty-five-minute headways (depending on time of day) between 6:50 am and 6:50 pm.

During FY 2019, Purple 6A generated 46,307 total boardings with an average productivity of 8.3 boardings per revenue hour of service provided. The route had the third highest ridership among 10 routes but was 33% less productive than the system average.

Silver 9 - San Luis-AWC/NAU/UA

Silver 9 is uniquely designed to connect southern Yuma County communities the AWC/NAU/UA campus complex. It follows a 34-mile alignment between the City of San Luis and AWC/NAU/UA transfer hub via Gadsen and Somerton. It operates Monday through Thursday only when the colleges are in session. The academic year schedule consists of three northbound trips in the morning and two southbound trips in the afternoon. The summer schedule consists of one trip in

each direction when AWC is closed but NAU and UA are in session. Travel east of 8th Avenue in San Luis requires a 30-minute advance reservation.



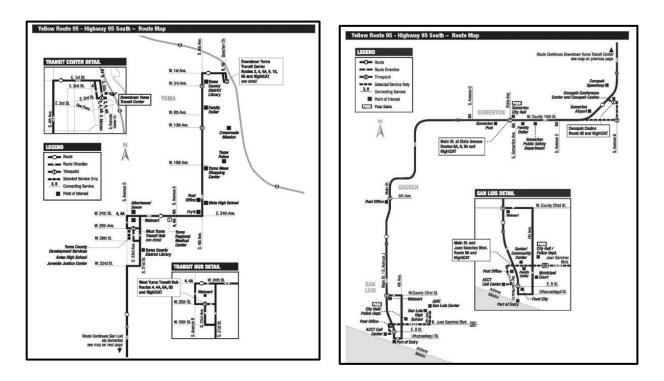
Silver 9 began operation in January 2012 to address the need to connect students living in the rural communities in southern Yuma County to AWC/NAU/UA. The route was modified to provide flex service on school nights, including drop-offs in Somerton and the Cocopah Reservations. It was adjusted further in August 2014 to supplement Yellow 95 service in the Highway 95 corridor and to provide direct service between Somerton and AWC/NAU/UA.

During FY 2019, Silver 9 generated 15,950 total boardings with an average productivity of 18.1 boardings per revenue hour of service provided. The route had the sixth most riders among 10 routes and was the second most productive at 18.1 boardings per hour, 81% above the system average. With Silver 9 having a more direct route to the AWC more of the students are riding this route instead of Yellow 95.

Yellow 95 - Yuma-East Cocopah-Somerton-Gadsden-San Luis

Yellow 95 covers a nearly 26-mile alignment extending south from the DYTC to San Luis via WYTH, East Cocopah/Cocopah Casino, Somerton and Gadsen. In addition to the two transfer hubs, major destinations include the South 4th Avenue business corridor, Yuma Regional Medical Center, Walmart, Social Security office, Woodard Junior High, Yuma County Developmental Services, Cocopah Conference Center, Main Street Somerton, Main Street Gadsen, central San Luis and the Port of Entry.

Yellow 95 service was modified several times during 2012-2015 with longer service span, alignment adjustments through central Yuma, and selected trips extending to the ACCT Call Center in San Luis as notable outcomes. It last was restructured in August 2015 to replace discontinued Red 1 coverage and provide two-way operation on South 4th Avenue. Additionally, it was interlined with Orange 2 through the DYTC to optimize schedule cycles (*i.e.*, westbound Orange 2 buses continue as southbound Yellow 95; northbound Yellow 95 buses continue as eastbound Orange 2).



The current weekday schedule consists of 17 round trips providing 30-minute headways from 5:35 am until 6:00 pm and hourly after 6:00 pm until 8:00 pm. The Saturday schedule consists of nine round trips providing hourly headways between 9:00 am and 6:45 pm. A one-way trip takes about 70 minutes end to end, depending on service day and time.

During FY 2019, Yellow 95 generated 256,092 total boardings, the most of any YCAT route and 56% of total fixed route ridership. It also had the highest service productivity in the system at 20.6 boardings per revenue hour, 66% above the system average.

NightCAT 99

NightCAT provides flexible service on weeknights between 7:45 pm and 10:45 pm when Arizona Western College, Northern Arizona University or University of Arizona are in session. Reservations for service must be made by 6:00 pm on the day of travel. The service departs the AWC/NAU/UA transfer hub at 7:45 pm and 9:45 pm and alighting at requested destinations in Yuma, Somerton, San Luis, Cocopah and Quechan/Fort Yuma Reservations, Winterhaven, Fortuna Foothills, and unincorporated areas within a ³/₄-miles radius of a YCAT route.

Special Services

- *Historic Yuma Trolley Tours* tour of Historic Downtown Yuma departs at 10:00 am and ends at noon.
- *Ghost Trolley Tours* hosted night tour through the streets of Yuma's historic downtown district, Yuma Territorial Prison cemetery, and Sanguinetti House Museum.

5.5.3 Ridership and Productivity

YCIPTA's 2013 Transit Service Evaluation Guidelines provide a monitoring tool with defined performance thresholds to be used when evaluating YCAT fixed route services. Exhibit 5.11 identifies minimum standards for service and financial productivity.

Performance Indicator	Route Class	Routes	Performance Standard	
Boardings per Revenue Hour	Urban Fixed Urban Flex Rural Fixed Route Rural Flex Commuter/Express Special Shuttles	2, 4/4A, 95 3, 6A 5, 8, 9, 10 6A, 8 9 NightCAT, HolidayCAT	10 4 5 3 20 3	
Net Cost per Boarding	System	NA	< \$10.00	
Farebox Recovery	System	NA	> 20%	

Under typical conditions, the most recent ridership data would be used for purposes of analysis. However, the use of FY 2020 full-year operating results must be tempered by the ongoing COVID-19 emergency that began to impact YCAT operations at the end of March 2020. Exhibit 5.12 offers a first look at the dramatic loss of fixed route ridership beginning in March and extending through the remainder the fiscal year FY 2020. Ridership through the first eight months (February) of the fiscal year was tracking 2.4% higher than in FY 2019; however, the COVID-19 emergency triggered a sharp ridership decline of 35% in March, 73% in April ,69% in May, and 54% in June 2020. Actual FY 2020 ridership of 377,419 reflects a 17.1% decline from FY 2019.

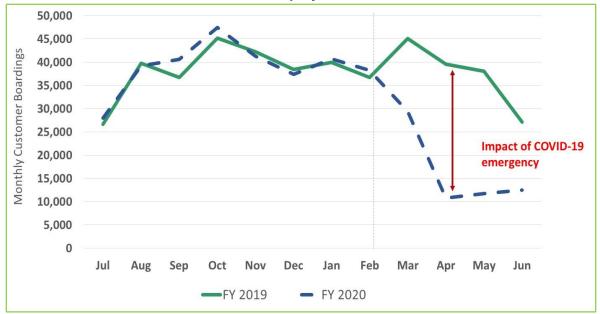


Exhibit 5.12. YCAT Fixed Route Ridership by Month, FY 2019 and FY 2020

Yearly ridership by route is compiled in Exhibit 5.13 and displayed graphically in Exhibit 5.14. The data reflects nominal ridership gains on most routes between FY 2016 and FY 2019, and a significant decline in FY2020 due to the COVID-19 emergency.

Route	2016	2017	2018	2019	2020
2 Orange	44,306	36,763	37,448	35,825	31,612
3 Brown	9,395	8,500	6,428	8,277	6,854
4 Green	58,649	51,122	47,216	60,636	50,603
5 Blue	17,062	17,134	18,744	18,630	16,777
6 Purple	44,680	46,414	40,635	46,307	38,091
8 Gold	3,696	3,251	2,869	3,838	3,069
9 Silver	15,589	13,072	11,825	15,950	10,963
10 Turquoise	3,079	1,748	1,641	2,084	2,317
95 Yellow	225,405	239,812	263,088	256,092	216,094
99 Night Cat	3,157	3,186	3,131	3,358	1,039
Special	557	394	4,931	7,834	0
TOTAL	425,575	421,396	437,956	458,831	377,419
Percent Change YoY		-1.0%	3.9%	4.8%	-17.7%

Exhibit 5.13. Fixed Route Ridership by Route, FY 2016-2020

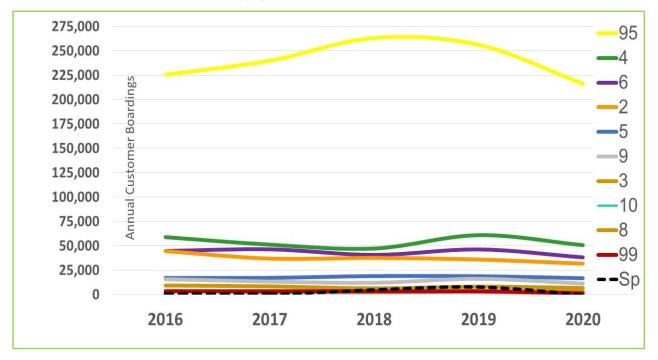


Exhibit 5.14. Fixed Route Ridership by Route, FY 2016 - FY 2020

In consideration of the severe impact of the pandemic on YCAT ridership volume and patterns in recent months, the service analysis is based on a combination of FY 2019 full-year operating results and the first eight months of FY 2020. The route segment analysis in the following section is based on data compiled from YCIPTA's automatic passenger counting (APC) data collected over an eight-month period from July 1, 2019 through February 29, 2020.

YCAT fixed routes and special services (excluding OnCall) carried nearly 459,000 passengers and operated at an average productivity of 12.4 boardings per revenue hour in FY 2019. Ridership is predominantly on weekdays as seen in Exhibit 5.15. Average daily ridership was 1,680 boardings per weekday and 524 per Saturday. YCAT does not operate on Sundays and holidays.

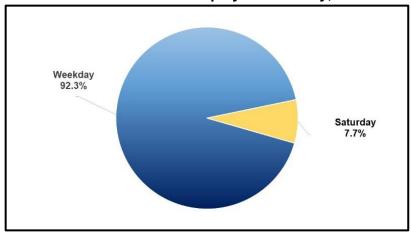


Exhibit 5.15. Fixed Route Ridership by Service Day, FY 2019

A distribution of FY 2019 ridership by route is displayed in Exhibit 5.16. Four routes (95 Yellow, 4 Green, 6 Purple (2 Orange) carried 80% of total fixed route ridership.

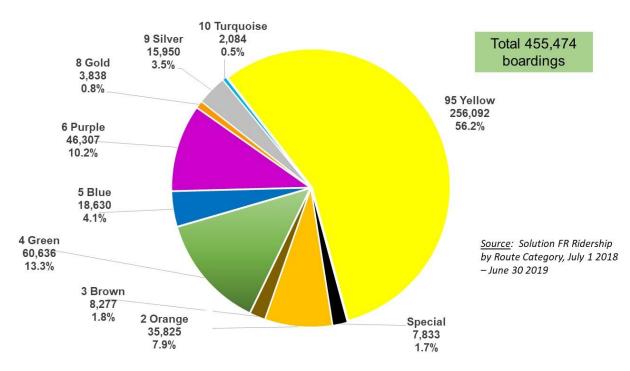


Exhibit 5.16. Ridership Distribution by Route, FY 2019

FY 2019 service productivity by route is displayed in Exhibit 5.17. Productivity is skewed with just two of 10 routes operating above the system average of 12.4 passengers per revenue hour. Moreover, five routes are substantially less productive than the system average.

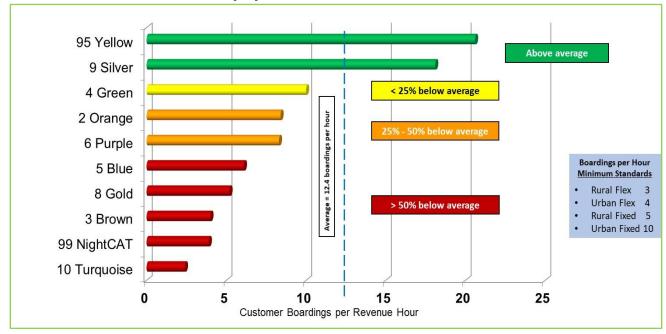


Exhibit 5.17. Service Productivity by Route, FY 2019

5.5.4 Route Analysis

This section documents a detailed evaluation of YCAT weekday fixed route service at a route segment level. The data used for this exercise was compiled from YCIPTA's automatic passenger counting (APC) data collected over an eight-month period from July 1, 2019 through February 29, 2020. Compiled boardings and alightings by route and direction are presented in tabular format in Appendix C.

The results intentionally reflect customer traffic volumes that are 10%-15% higher than the calculated average weekday ridership that assumes the same ridership activity every day. The purpose is to more accurately show where boarding and alighting activity occurs, including at those bus stops that may not generate ridership activity every day. While boarding and alightings are rounded to the nearest whole number, in fact the larger sample size afforded by APC data causes fractional ridership most bus stops in the system. In effect, the data presents ridership activity as it likely occurs on the busiest ridership days of the year.

Orange 2 - Central Yuma - East Yuma - AWC/NAU/UA

Orange 2 operates 12 westbound and 11 eastbound trips on hourly headways between the DYTC (Gila @ 3rd) and the AWC/NAU/UA transfer hub (E 24th Street east of S Avenue 8E). Weekday service averages just under five boardings per one-way trip, as shown in Exhibit 5.18. Customer travel is characterized by greater eastbound travel toward the colleges on morning trips, and westbound travel back to central Yuma in the afternoon.

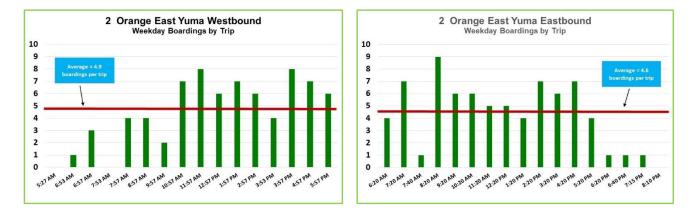


Exhibit 5.18. Orange 2 Weekday Boardings by One-way Trip

Weekday ridership activity by direction and bus stop is displayed in Exhibit 5.19. These graphs show the distribution of total daily boardings (green bars) and alightings (blue bars) occurring sequentially along the route, as well as the total number of customers on board over the course of the trip (red line). Two-thirds of weekday ridership activity occurs at the route terminals. Boarding patterns reflect the strong influence of the colleges as a primary destination and account for at least one-third of total westbound boardings and eastbound alightings. A significant portion of the boarding and alighting activity at the DYTC is attributable to transfers to other YCAT bus routes including 4/A Green, 5 Blue and 10 Turquoise. The data suggests that the operational interlining of Routes 2 Orange and 95 Yellow through Downtown Yuma is used by some customers who need to ride both routes to complete their one-way trip.

The maximum load point for westbound service occurs at the bus stop on Castle Dome Avenue north of Yuma Palms Parkway. This stop serves Yuma Palms Shopping Center and the Greyhound bus stop. The maximum load for eastbound service occurs at the DYTC. Late afternoon westbound trips attract customers traveling back from Yuma Palms to central Yuma. Except for college-related customer traffic, there appears to be little purpose to operating beyond 16th Street and Pacific Avenue. Ridership activity is minimal along 24th Street, Avenue 3E, and 32nd Street where there is limited development.

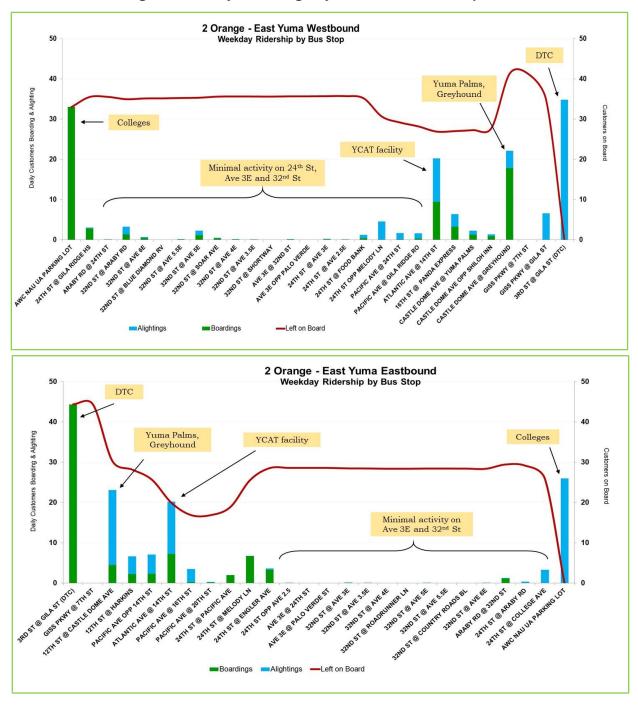


Exhibit 5.19. Orange 2 Weekday Boardings by Directional Bus Stop

Brown 3 - Fortuna Foothills / Gold 8 - I-8 / Wellton

These routes appear on a common timetable because both cover a common alignment between the Yuma County Library Foothills Branch (I-8 South Frontage Road east of the Foothills Boulevard interchange) and the AWC/NAU/UA campus (E 24th Street east of S Avenue 8E). Brown 3 operates nine round trips on hourly headways between the two terminals. Route 8 Gold operates one morning westbound trip originating in Wellton via Dome Valley, and one afternoon round trip between Wellton and the AWC/NAU/UA campus. Weekday service averages just under five boardings per one-way trip as shown in Exhibit 5.20. Ridership activity is relatively constant across the service day with the morning trip from Wellton generating eight boardings, and afternoon trips between 3:00 pm and 5:00 pm also generating ridership above the daily average.

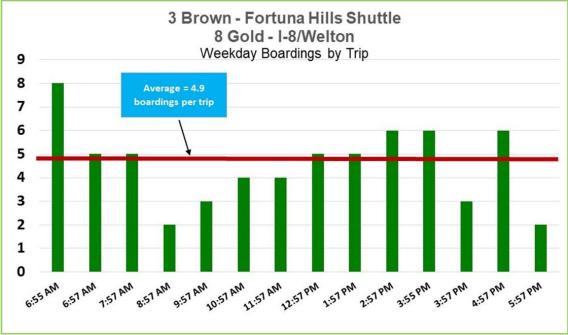


Exhibit 5.20. Brown 3 / Gold 8 Weekday Boardings by One-way Trip

Weekday ridership activity by direction and bus stop is displayed in Exhibit 5.21. Two-thirds of weekday ridership activity occurs at the two route terminals. Walmart is a significant intermediate A significant portion of the customer boarding and alighting activity at the AWC/NAU/UA campus is attributable to transfers to/from Routes 2 Orange for continuing travel to central Yuma, and 9 Silver for direct travel to southern Yuma County. The maximum load point in both directions occurs immediately east of the AWC/NAU/UA campus. Average weekday ridership east of the Library to/from Wellton is estimated at three boardings on the morning trip and four alightings on the afternoon trip.

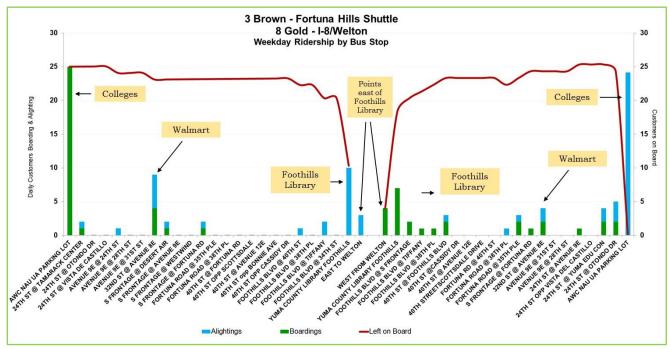


Exhibit 5.21. Brown 3 / Gold 8 Weekday Boardings by Directional Bus Stop

Green 4/4A – Central Yuma Circulator

Green 4/4A follows a nearly 17-mile loop alignment through central Yuma via the Downtown Yuma and West Yuma transfer hubs. The weekday schedule consists of 12 clockwise and 11 counterclockwise trips. Weekday service averages 13 boardings per clockwise trip and nearly 15 boardings per counterclockwise trip as shown in Exhibit 5.22. Customer traffic is spread across the service day with most trips operating before 5:00 pm generating 10 or more boardings per trip.

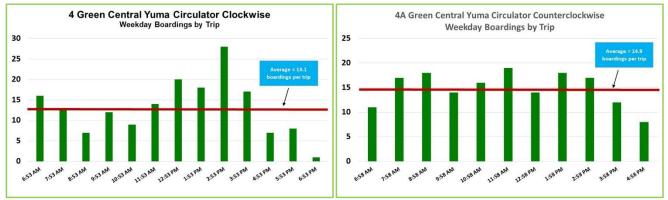


Exhibit 5.22. Green 4/4A Weekday Boardings by One-way Trip

Weekday ridership activity by direction and bus stop is displayed in Exhibit 5.23. The maximum load point in both directions is near the West Yuma transfer hub, which accounts for 29% of total weekday boarding and alighting activity. The DYTC accounts for 11% of total activity. Other significant trip generators include:

- Vista High School (Avenue A @ 32nd Street)
- Big Curve retail district centering on 32nd Street and South 4th Avenue
- Yuma International Airport terminal (32nd Street at Pacific Avenue)
- 3rd Street @ 15th Avenue (MLK Youth Center, Adult Day Care)
- Avenue B and 8th Street (Walmart Neighborhood Market)
- YPIC High School (16th Street @ Avenue C)

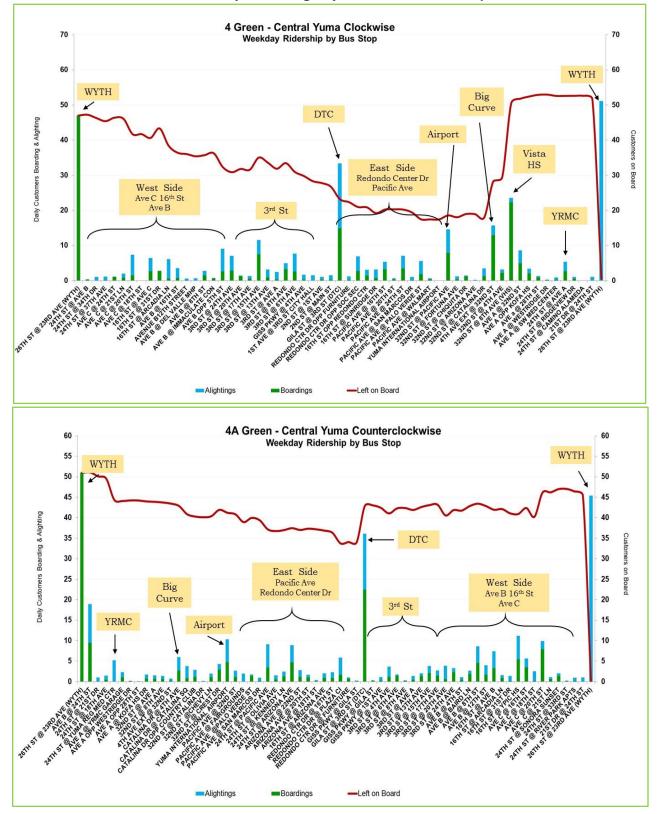


Exhibit 5.23 Green 4/4A Weekday Boardings by Directional Bus Stop

<u>Blue 5 – Yuma-Paradise Casino-Winterhaven-Quechan Reservation</u> <u>Turquoise 10 – Yuma-Quechan Reservation-El Centro</u>

These routes could appear on a common timetable because both serve common destinations including the DYTC, Winterhaven Center, and Quechan Casino Resort. Blue 5 operates 11 round trips on hourly headways between the DYTC and the Andrade Port of Entry. Alternating trips terminate at the Quechan Casino Resort and use the time saved to offer flexible pickup and drop-off service on the Reservation by customer request. Weekday service averages 7.3 boardings per one-way trip as shown in Exhibit 5.24. Ridership activity is evenly over the course of the service day.



Exhibit 5.24. Blue 5 Weekday Boardings by One-way Trip

Weekday ridership activity by direction and bus stop is displayed in Exhibit 5.25. One-third of total weekday ridership activity occurs at the DYTC, and the Andrade Port of Entry accounts for 15% of total activity. The maximum load point in both directions is in downtown Yuma. Other significant trip generators include:

- Quechan Casino Resort
- Paradise Casino
- Winterhaven Center (Railroad Avenue)
- Pipa Market (Quechan Drive @ Sapphire Lane)
- Indian Hill Road
- Ironwood Community Center

Route Turquoise 10 operates two round trips on Mondays, Wednesdays and Fridays between the DYTC and the El Centro Bus Terminal via the Paradise Casino, Winterhaven Center, and Quechan Casino Resort. Average daily ridership is 14 boardings. Ridership activity by bus stop was not available for this analysis.

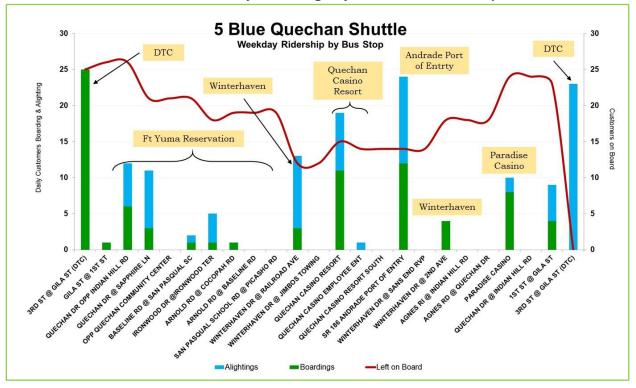


Exhibit 5.25. Route 5 Blue Weekday Boardings by Directional Bus Stop

Purple 6A – Cocopah Reservation via Central Yuma and Somerton

Route Purple 6A is designed to connect the three separate areas (North, South and West) of the Cocopah Reservation via central Yuma and WYTH. Weekday service averages 10 boardings per one-way trip, as shown in Exhibit 5.26. Customer traffic is nominally higher on afternoon trips but otherwise spread evenly across the day.



Exhibit 5.26. Purple 6A Weekday Boardings by One-way Trip

Weekday ridership activity by direction and bus stop is displayed in Exhibit 5.27. Ridership is higher on the southern portion of the line between the South Reservation and WYTH. The maximum load point in both directions occurs between Somerton and the Cocopah Casino. The West Yuma transfer hub accounts for 20% of total weekday boarding and alighting activity. Other significant trip generators include Somerton (15%) and the Cocopah Casino (10%).

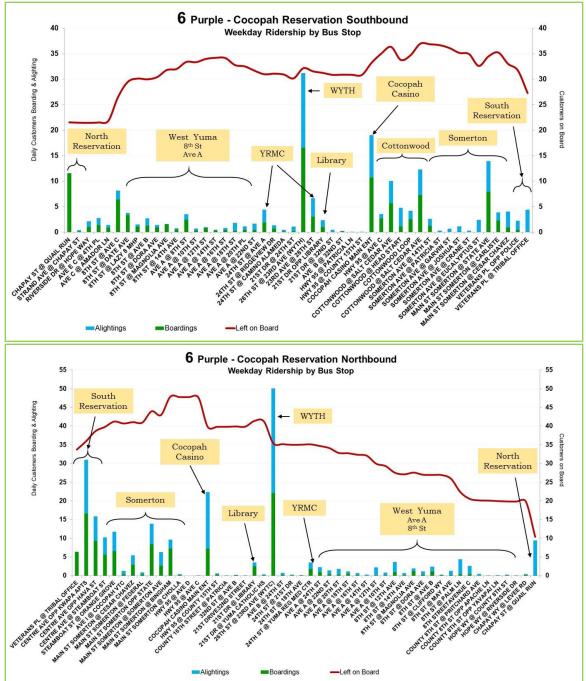


Exhibit 5.27. Purple 6A Weekday Boardings by Directional Bus Stop

Silver 9 - San Luis-AWC/NAU/UA

Silver 9 provides a direct one-seat ride between southern Yuma County communities and the AWC/NAU/UA campus in east Yuma It operates Monday through Thursday only when the colleges are in session.

- The academic year schedule consists of three northbound trips in the morning and two southbound trips in the afternoon.
- The summer schedule consists of one trip in each direction when AWC is closed but NAU and UA are in session. Travel east of 8th Avenue in San Luis requires a 30-minute advance reservation.

Compiled data reflecting Silver 9 ridership and productivity by service day, one-way trip and bus stop were unavailable for this analysis. The route attracted 10,512 boardings in FY 2020, compared to 15,950 in boardings in FY 2019. FY 2020 pre-pandemic average weekday ridership during the academic year ranged between 90 - 115 boardings. The service is relatively productive at 15.6 boardings per revenue hour or 26% above the system average.

Yellow 95 - Yuma-East Cocopah-Somerton-Gadsden-San Luis

Yellow 95 operates 17 round trips on 30-minute headways between the DYTC (Gila @ 3rd) and the City of San Luis at the Mexican border. It is by far YCAT's dominant route averaging over 31 customer boardings per one-way trip, as shown in Exhibit 5.28. Customer travel is characterized by greater northbound travel toward centra Yuma on morning trips, and southbound travel back to central Yuma in the afternoon.

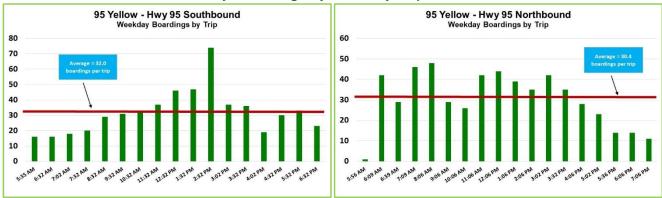


Exhibit 5.28. Yellow 95 Weekday Boardings by One-way Trip

Weekday ridership activity by direction and bus stop is displayed in Exhibit 5.29. Ridership is distributed among route segments commensurate with the population density and land development patterns along the line. The maximum load point in both directions occurs near the northern gateway to the City of San Luis.

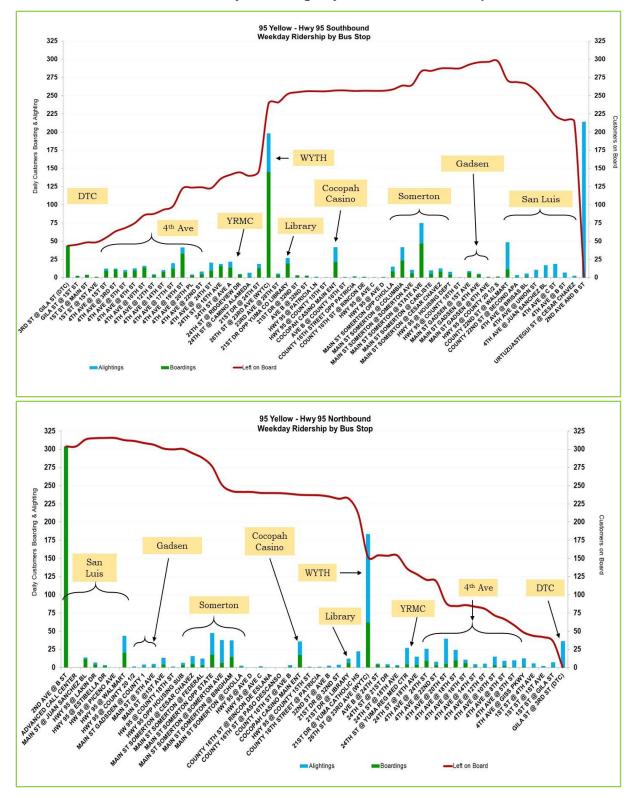


Exhibit 5.29. Yellow 95 Weekday Boardings by Directional Bus Stop

5.5.5 Revenue Analysis

Fares are collected on board all YCAT routes. Accepted fare media include cash, day pass, 10-ride pass, and 31-day pass. No paper transfers are issued. Current YCAT fare types and rates are summarized in Exhibit 5.30.

All YCAT buses feature new **GFI Genfare Fastfare fareboxes**. When a vehicle pulls into the yard, it is probed, farebox information is downloaded, and the farebox unlocks. The farebox is then removed from the vehicle and dumped into the vault. This takes place daily. At no time does the driver or utility worker have access to the fare revenue. Each morning, a dispatcher and road supervisor get money bags, empty the vault, run a report, put the report in with the cash, seal the bags, and put the bags in the safe in the money room, which is equipped with cameras. Loomis armored car service picks up the money and takes it to be counted.

Fare Type	Adult Fare	Discount Fare
Cash	\$2.00	\$1.00
Deviation (Routes 3, 6A, 5, 8, 10 in El Centro)	\$2.00	\$2.00
Route 10 Cash only	\$2.00	\$2.00
Day pass	\$5.00	\$2.50
10-Ride Pass	\$17.50	\$7.50
31-day pass	\$60.00	\$30.00
Child (age 5 & under) – up to four	NA	Free
Child (age 5 & under) – fifth or more	NA	\$1.00
AWC/NAU/UA	Free w/ ID	Free w/ ID
Cocopah Tribal member	Free w/ ID	Free w/ ID
High School	NA	\$1.00 w/ID
Class Pass	NA	\$45.00

Exhibit 5.30. YCAT Fare Structure and Rates, June 2020

Additionally, several customer segments are prepaid through separate fare agreements with the Cocopah Tribal Government, Arizona Western College, Northern Arizona University/University of Arizona, Aztec High School, Vista High School and Yuma Private Industry Council Charter High School. These agreements allow tribal members and school employees, faculty and students to avoid onboard fare payment and instead show a valid ID upon boarding.

A distribution of fixed route customer boardings by fare media used are highlighted in Exhibit 5.31. Cash is the most common form of payment used by 41% of total boardings. Customer segments covered by fare agreements comprise 26% of total boardings; including AWC and NAU/UA students, faculty and employees (11%), Cocopah Tribal members (7.4%), Vista High School (4.4%), Aztec High School (1.9%) and YPIC High School (1.2%) students. Prepaid passes account for 22% of total boardings, including with Day passes (14%) and 31-day passes (6%) commonly used. Use of single ride and 10-ride passes is negligible at 0.5% of total boardings. Fare-free boardings mostly include children under five years of age (8.6%). Greyhound tickets (1.9%) are accepted on YCAT routes to the ultimate city or town shown on the ticket based on routes that connects with the Greyhound bus stop located at 1275 Castle Dome Avenue in Yuma.

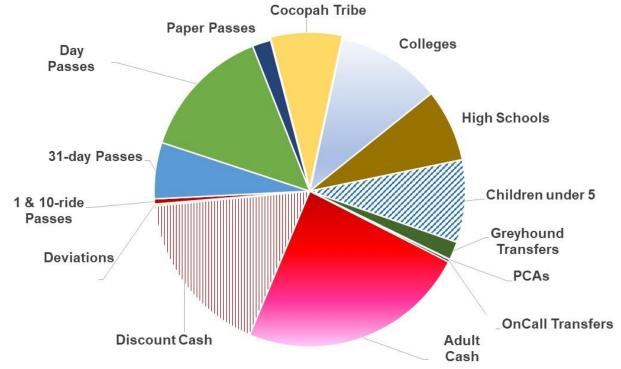


Exhibit 5.31. YCAT Boarding Distribution by Fare Type, FY 2020 (11 months)

Source: Solutions Ridership by Category report

Fare Type	Number	Percent		
Adult Cash	86,675	23.8%		
Discount Cash	62,474	17.2%		
Deviation Cash	702	0.2%		
Day Passes	50,871	14.0%		
31-day Passes	21,248	5.8%		
, 1&10-ride Passes	1,914	0.5%		
Paper Passes	6,983	1.9%		
Children under 5	31,186	8.6%		
PCAs	184	0.1%		
Greyhound Transfers	6,854	1.9%		
OnCall transfers (ID)	858	0.2%		
Aztec	7,024	1.9%		
YPIC	4,265	1.2%		
Colleges	39,533	10.9%		
Cocopah	27,032	7.4%		
Vista	16,108	4.4%		
TOTAL	363,911	100.0%		

5.6 OnCall Demand Response Service



YCAT "OnCall" demand responsive service provides door-to-door service for persons eligible for the service under the federal Americans with Disabilities Act (ADA) of 1990. OnCall operates demand response transportation for individuals who have a disability that prevents them from using regularly scheduled fixed route bus service. OnCall service is "door to door" meaning that the vehicle comes to the curb in front of the

pick-up point at a prearranged time. Upon request, YCAT drivers can assist customers between the curb and the door of an origin or destination. Customers requiring more assistance beyond the door may have an attendant or personal care attendant ride fare-free.

The OnCall service area is the same as the fixed route network, including the incorporated City of Yuma and selected corridors in Yuma County AZ and Imperial County CA that are covered by fixed route service. Corridor boundaries are defined within ³/₄-mile of the fixed route. OnCall service is not available along Brown 3, Blue 5 or Gold 8 as these routes offer flexible service to all customers. Service is not available in the corridors of limited-schedule commuter routes Silver 9 and Turquoise 10. Service area coverage is displayed in Exhibit 5.32.

OnCall customers can make reservations for next-day service and up to seven days in advance of desired travel, or on a subscription (recurring) basis to the extent that capacity allows. Reservations are accepted by telephone between 8:00 am and 4:30 pm on weekdays and Saturdays. OnCall service is available from 5:27 a.m. until 8:15 p.m. on weekdays and from 9:30 a.m. until 6:45 p.m. on Saturday. No service is provided on Sundays and nine annual holidays (New Year's Day, Dr. Martin Luther King Day, President's Day, Memorial Day, Independence Day, Labor Day, Veterans Day, Thanksgiving Day and Christmas Day.) Vehicles are dispatched on a strictly as-needed basis, operating only when trip reservations have been made.

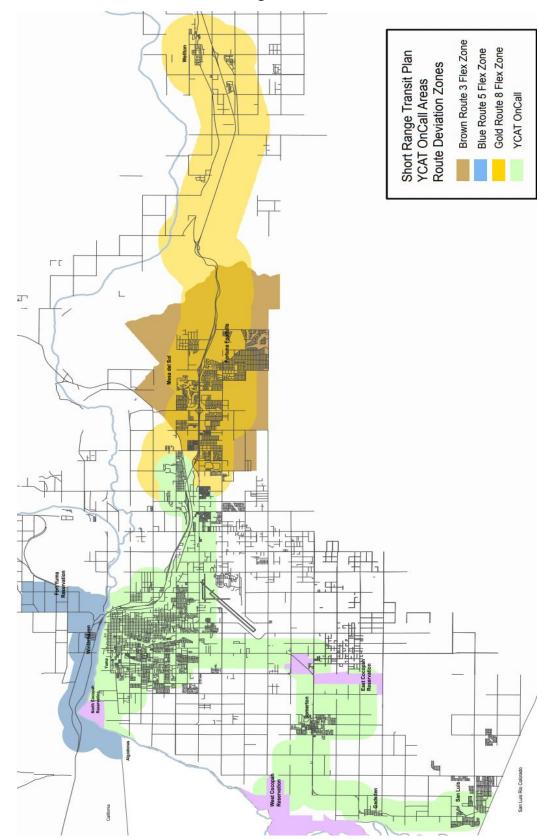


Exhibit 5.32. OnCall Service Area Coverage, June 2020

⁷⁴ 122

5.6.1 OnCall System Performance

OnCall summary operating statistics and key performance indicators for the past five years are compiled in Exhibit 5.33. YCAT OnCall provided 10,438 rides in FY 2019, with daily ridership averaging 44 boardings per weekday and 12 boardings per Saturday.

Exhibit 5.33. OnCall System Performance, FY 2016 – FY 2020

Annual O	perating Sta	atistics								
FY	Total Operating	Fare Revenue	Net Operating	Annual	Passenger	Revenue	Revenue	Peak	Service Area	
0010	0031		Cost	Boardings	Miles	Vehicle Hours	Vehicle Miles	Vehicles	Population	
2016	\$200,155	\$7,949	\$192,206	7,505	52,856	4,198	65,856	3	195,751	
2017	\$205,910	\$9,338	\$196,572	8,696	72,780	4,181	76,145	3	195,751	
2018	\$233,870	\$6,778	\$227,092	7,933	71,720	4,260	68,964	3	195,751	
2019	\$239,203	\$2,754	\$236,449	11,722	105,498	5,117	96,824	4	195,751	
2020	\$230,957	\$1,094	\$229,863	10,438	93,942	4,244	82,744	4	195,751	
Key Perfo	rmance Inc	dicators								
FY	Total Cost per Boarding	Average Fare	Farebox Recovery	Net Cost per Boarding	Net Cost per Revenue Hour	Boardings per Revenue Hour	Annual Boardings per 100 Residents	Annual Boardings per Peak Vehicle	Average Trip Length	
2016	\$26.67	\$1.06	4.0%	\$25.61	\$45.79	1.8	3.8	2,502	0.8	
2017	\$23.68	\$1.07	4.5%	\$22.60	\$47.02	2.1	4.4	2,899	1.0	
2018	\$29.48	\$0.85	2.9%	\$28.63	\$53.31	1.9	4.1	2,644	1.0	
2019	\$20.41	\$0.23	1.2%	\$20.17	\$46.21	2.3	6.0	2,931	1.1	
2020	\$22.13	\$0.10	0.5%	\$22.02	\$54.16	2.5	5.3	2,610	1.1	
Operating	Statistics b	by Service	Day							
	Aver	age Daily Ride	rship	Da	aily Revenue Ho	urs	Daily Peak Vehicles			
FY	Average Weekday	Average Saturday		Average Weekday	Average Saturday		Weekday	Saturday		
2016	28	6		15	5		3	1		
2017	33	5		15	6		3	1		
2018	30	8		16	4		3	1		
2019	44	12		19	6		4	1		
2020	39	10		16	4		4	1		
Performa	nce Indicato	ors by Serv	ice Day							
		ership Product		V	ehicle Productiv	ity		Operating Days		
FY	Average Weekday	Average Saturday		Average Weekday	Average Saturday		Weekday	Saturday		
2016	1.9	1.2		9.3	6.0		256	51		
2017	2.2	0.8		11.0	5.0		251	53		
2018	1.9	2.0		10.0	8.0		253	52		
2019	2.3	2.0		11.0	12.0		251	52		
2020	2.4	2.5		9.8	10.0		253	52		

Source : National Transit Database Annual Agency Profiles, FY 16-19; NTD Report (rev. 5), FY 20

Recent ridership trends are reflected in complementary key performance indicators – total annual boardings and total annual passenger miles traveled. Shown in Exhibit 5.34 both total boardings and passenger miles traveled trended positive since FY 2016. Total boardings increased 56% between FY 2019 four years through FY 2019, averaging 14% annually.

FY 2020 ridership increased 4.6% through the initial eight months of FY 2020 (February 2020); however, the COVID-19 emergency triggered a sharp decline with year-over-year monthly decreases of 21% in March, 61% in April 2020, 56% in May, and 43% in June 2020. Total FY 2020 ridership of 10,438 boardings reflect an 11% decline from the prior year FY 2019. Similarly, total passenger miles traveled increased proportionately from FY 2016 to FY 2019 but declined

in FY 2020. Exhibit 5.35 offers a first look at the decline of OnCall ridership beginning in March and extending through the end of FY 2020.



Exhibit 5.34. OnCall Ridership and Passenger Miles Traveled, FY 2016 – FY 2020

Exhibit 5.35. YCAT OnCall Ridership by Month, FY 2019 and FY 2020



Service productivity trends are reflected in complementary performance indicators – Per capita transit ridership (*i.e.*, annual transit trips per 100 service area residents) and ridership productivity (*i.e.*, average number of boardings per revenue service hour). Shown in Exhibit 5.36, both indicators trended positive from FY 2016 through FY 2019. While the Covid-19 emergency had a dampening effect on ridership per capita in FY 2020, service productivity continued to improve to 2.5 boardings per revenue hour; a 38% improvement over FY 2016.

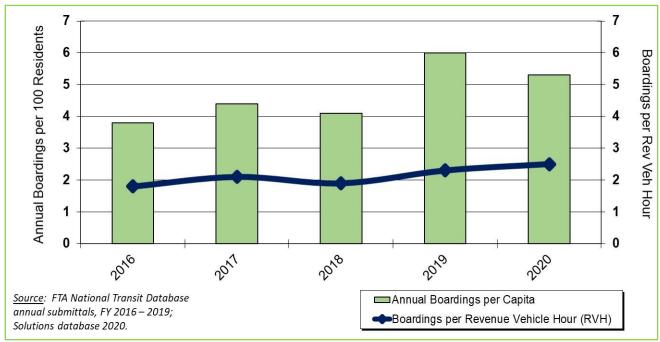


Exhibit 5.36. OnCall Service Productivity per Capita and Revenue Hour, FY 2016 – FY 2020

Operating cost trends are reflected in complementary performance indicators – Net cost per revenue vehicle hour and net cost per boarding. Shown in Exhibit 5.37, OnCall net cost per revenue hour trended higher by 4.5% annually between FY 2016 and FY 2020, while the net cost per customer boarding trended slightly lower (positive) by 2.2% due to rising OnCall ridership during the last five years.

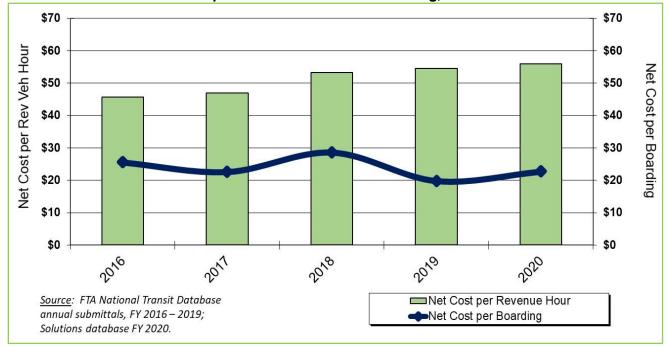


Exhibit 5.37. OnCall Net Cost per Revenue Hour and Boarding, FY 2016 - FY 2020

The sufficiency of operating revenues is reflected in complementary performance indicators – Average fare paid and farebox recovery (*i.e.*, the percentage of total operating cost recovered by farebox revenues). Shown in Exhibit 5.38, the average fare declined significantly in FY 2018 to \$0.85 compared with \$1.07 in FY 2017. Meanwhile, farebox recovery declined as total operating costs typically rise from year to year while fare revenues are limited to ridership growth in years following a fare increase. The current fare structure was adopted in 2015.

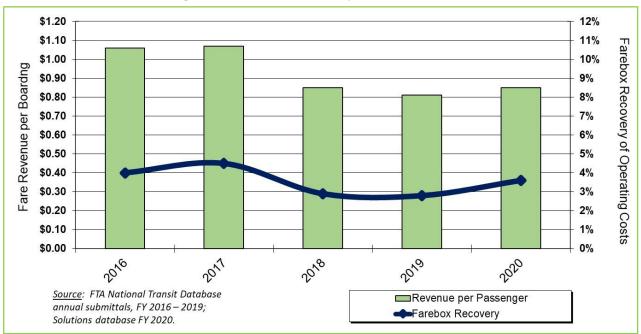


Exhibit 5.38. OnCall Average Fare & Cost Recovery, FY 2016 - FY 2020

5.6.2 OnCall Ridership and Productivity

YCIPTA Transit Service Evaluation Guidelines adopted in 2013 provides minimum performance thresholds desired for the key performance indicators applied to the assessment of OnCall service.

- Productivity minimum 2.5 boardings per hour this standard was achieved in FY 2020.
- Net Cost per Boarding \$25 this standard was achieved in FY 2020.
- Farebox Recovery 5% this standard was not attained in FY 2020.

5.6.3 OnCall Revenue Analysis

Current OnCall fare types and rates are summarized in Exhibit 5.39. Accepted fare media include cash and a 10-ride pass. Personal care attendants and children under five years of age board fare-free.

Fare Type	Fare
One-way	\$4.00
10-Ride Pass	\$35.00
Buddy Fare (5+ traveling together)	\$2.00 per person
Personal Care Attendant	Free
Child under 5 years old (up to four)	Free
Child under 5 years old (fifth or more)	\$2.00

Exhibit 5.39. OnCall Fares, June 2020

A distribution of OnCall customer boardings by fare media used are highlighted in Exhibit 5.40. The prepaid 10-ride pass is the most common form of payment used for 71% of total boardings in FY 2020. The pass provides a 12.5% discount off the one-way cash fare. Cash is used for 10% of total boardings, plus Buddy Fares are paid in cash. Nearly one in five OnCall customers board fare-free, including PCAs, guests, transfers from YCAT fixed routes, and children under five years of age accompanied by an adult.

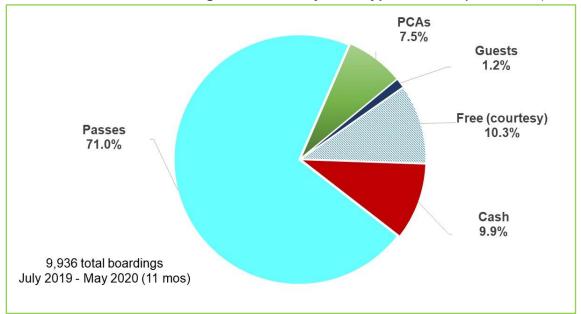


Exhibit 5.40. OnCall Boarding Distribution by Fare Type, FY 2020 (11 months)

5.7 Vanpool Program

Operating since 2013, YCAT Vanpool provides branded vehicles to groups of seven to 15 commuters with similar origins and destinations traveling together.

One or more vanpool members are designated as primary and alternate drivers. Drivers are subject to qualification based on driving record and credit check. Vanpool participants determine exact routing, pick-up times and



drop-off locations. Vans are leased month-to-month with a 30-day notice required to terminate a lease. The monthly van lease cost is divided among the riders. The lease cost includes insurance, maintenance, vehicle repair, 24-hour roadside assistance, taxes and registration, and customer service. Vans must originate, terminate or travel through Yuma County to be eligible for up to a \$300 per month subsidy per vanpool.

Vans with insurance included are leased from Commute with Enterprise. There are a variety of vehicles for seven to 15 passengers. Bench or luxury seating available. Vehicles equipped with bicycle racks and a wheelchair lift are available for an additional fee.

Vanpool program summary operating statistics and key performance indicators for the past five years are compiled in Exhibit 5.41. Total FY 2020 ridership was 68,423 commuters. The data reflects a stable program in terms of ridership and level of service. Currently, Yuma Proving Ground (YPG) employees are the largest market served by the YCAT vanpools program. All YPG vanpools currently travel to/from the Yuma Proving Ground operated by the U.S. Army. The Yuma Proving Ground appears to be an ideal market for vanpools with its relative isolation, fixed work schedules, lack of midday travel demand, and the dispersed origins of vanpool commuters.

-										
Annua		g Statistic	S							
FY	Total Operating Cost	Fare Revenue	Net Operating Cost	Annual Boardings	Passenger Miles	Revenue Vehicle Hours	Revenue Vehicle Miles	Peak Vehicles	Service Area Population	
2016	\$346,651	\$230,680	\$115,971	65,434	2,019,565	8,090	360,817	34	195,751	
2017	\$482,080	\$336,499	\$145,581	66,813	2,420,684	9,113	413,436	38	195,751	
2018	\$374,182	\$369,539	\$4,643	67,622	2,203,991	10,274	463,782	34	195,751	
2019	\$207,730	\$335,101	-\$127,371	67,922	1,971,108	9,833	388,856	33	195,751	
2020	\$251,682	\$398,013	-\$146,331	68,423	1,911,685	10,698	394,412	35	195,751	
Key Pe	erformanc	e Indicato	ſS							
FY	Total Cost per Boarding	Average Fare	Farebox Recovery	Net Cost per Boarding	Net Cost per Revenue Hour	Boardings per Revenue Hour	Annual Boardings per 100 Residents	Annual Boardings per Peak Vehicle	Average Trip Length	
2016	\$5.30	\$3.53	66.5%	\$1.77	\$14.34	8.1	33.4	1,925	5.6	
2017	\$7.22	\$5.04	69.8%	\$2.18	\$15.98	7.3	34.1	1,758	5.9	
2018	\$5.53	\$5.46	98.8%	\$0.07	\$0.45	6.6	34.5	1,989	4.8	
2019	\$3.06	\$4.93	161.3%	-\$1.88	-\$12.95	6.9	34.7	2,058	5.1	
2020	\$3.68	\$5.82	158.1%	-\$2.14	-\$13.68	6.4	35.0	1,955	4.8	
Opera	ting Statis	tics by Sei	vice Day							
		age Daily Ride		Dai	y Revenue Ho	ours	Daily Peak Vehicles			
FY	Weekday	Saturday	Sunday	Weekday	Saturday	Sunday	Weekday	Saturday	Sunday	
2016	251	0	0	31	0	0	34	0	0	
2017	284	3	0	40	2	0	38	2	0	
2018	257	12	15	39	3	2	34	4	1	
2019	258	16	12	37	3	2	33	3	1	
2020	258	9	8	40	2	2	35	2	1	
Perfor	mance Ind	dicators by	Service D	ay						
	Ride	ership Product	ivity	Ve	hicle Producti	vity	C	perating Day	/S	
FY	Weekday	Saturday	Sunday	Weekday	Saturday	Sunday	Weekday	Saturday	Sunday	
2016	8.1	0.0	0.0	7	0	0	261	2	0	
2017	7.1	1.5	0.0	7	2	0	261	21	0	
2018	6.6	4.0	7.5	8	3	15	260	40	20	
2019	7.0	5.3	6.0	8	5	12	260	42	20	
2020	6.5	4.5	4.0	7	5	8	262	49	40	

Exhibit 5.41. Vanpool Program Performance, FY 2016 – FY 2020

Source: National Transit Database Annual Agency Profiles, FY 16-19; NTD Report (rev. 5), FY 20

5.8 Financial Analysis - Funding

The Yuma County Intergovernmental Public Transportation Authority (YCIPTA, Authority) relies on a variety of funding sources to operate and sustain its public transit services to the community. As an intergovernmental public transportation authority formed by the Yuma County Board of Supervisors pursuant to Arizona Revised Statutes – Title 28 Transportation in December 2010, YCIPTA administers, plans, operates and maintains public transit services throughout Yuma County. The public transit system operates under the name of Yuma County Area Transit (YCAT) in the Cities of Yuma, San Luis, Somerton, Town of Wellton and the unincorporated areas of Yuma County.

Transit planning and programming efforts are coordinated with the Yuma Metropolitan Planning Organization (YMPO). YMPO prepares a 20-year Long-Range Transportation Plan that includes all transportation projects funded with federal funds and any other major project that might affect the regional modelled network, regardless of funding source. YMPO also prepares a much more detailed 5-year Transportation Improvement Program that breaks down projects into the development phases and is much more detailed regarding funding sources identified and committed.

The Authority receives its funding from direct operation of the transit system in the form of fares and advertising as well as from non-operating sources such as Greyhound ticket commissions, YCIPTA member contributions, as well as contributions from federal formula grant subsidy programs. This financial analysis cites funding sources derived from the federal National Transit Database reports, YCIPTA's Comprehensive Annual Financial Reports and from the latest adopted budgets supporting operations and capital. Exhibits 5.42 and 5.43 encapsulate the funding sources received from FY 2015-16 through FY 2018-19. The data for FY 2020 shows budgeted amounts and actuals through March 2020.

5.8.1 Local Transit Funding Sources

Direct Operating Revenues

Farebox Revenues from YCAT: The largest direct local revenue source is derived from YCAT's farebox, which helps support operations and meet state-required performance measures. Farebox revenues are composed of cash fares and multi-day and ride passes. Discount fares and passes are sold to seniors age 65 and older, persons with disabilities, Medicare card holders, persons certified under the Americans with Disabilities Act of 1990 (ADA), and students ages 5 to 18 with student identification.

The National Transit Database (NTD) categorizes farebox revenues from three contract-operated service modes: demand-response, general public fixed route and vanpools. YCIPTA does not receive vanpool revenue and is only an authorized reporter for the purposes of the NTD. Farebox revenues comprise 8% of YCIPTA's revenues.

Advertising Revenue: Another source of transit revenue is through the sale of advertising space on transit vehicles and transit-related infrastructure. YCIPTA allows for advertising on the exterior and interior of its buses, the YCAT webpage, on the Wi-Fi homepage, inside the YCAT Rider's Guide and on transit bus shelters and benches throughout the YCAT service area.

Annual revenue generated from advertising fluctuated from \$16,580 in FY 2016 to \$794 in FY 2019. YCIPTA generally budgets \$16,000 in advertising revenue annually.

Direct Non-Operating Revenues

YCIPTA Member Fee Contributions: Membership of YCIPTA is composed of nine member agencies representing the County of Yuma, the Cities of Yuma, Somerton and San Luis, the Town of Wellton, Quechan Indian Tribe, and the Cocopah Indian Tribe. YCIPTA receives a total of \$516,739 annually in dues from member agencies and comprise 10% of revenues received.

Revenue Contributions from Public Entities and In-Kind Support Revenues: YCIPTA receives local match contributions through Memorandums of Understanding implemented with

Western Arizona Council of Governments (WACOG), Northern Arizona University - Yuma, Arizona Western College, PPEP Tech, AZTEC, Vista High School, Yuma Private Industry Council, Talecris Plasma Resource/GRIFOLS and Imperial County Transportation Commission and additional in-kind support from Greyhound Lines, Inc, Quechan Indian Tribe, and the City of Yuma.

The Cocopah and Quechan Indian Tribes are member agencies of YCIPTA and as such contribute to the operations of the public transit system. In 2013, YCIPTA, in cooperation with the Quechan Indian Tribe and ICTC, entered into a Memorandum of Understanding (MOU) for YCIPTA to operate the YCAT's Turquoise Route 10, which operates three days per week between Yuma, Fort Yuma Indian Reservation, Winterhaven and El Centro, California. The MOU is reviewed and amended on an annual basis. The three entities meet quarterly to address and review service performance. Operating costs are fully allocated per revenue service hour. Based on the data reported in the FY 2020 NTD, Public Entity Contributions were \$715,995 or 12% of total revenues and In-Kind Support Contributions were \$222,167 or 4% of total revenues.

California Transportation Development Act - Local Transportation Fund: YCIPTA has also benefited from California's Transportation Development Act (TDA) program, which supports YCAT's Turquoise Route 10. The Imperial County Transportation Commission (ICTC) and the Quechan Indian Tribe are identified as having supporting roles related to the operation of the route. Both entities provide technical and policy guidance to YCIPTA, marketing assistance, and financial support through the California Transportation Development Act (TDA) Local Transportation Fund Article 8(c) program.

The TDA revenues are derived from a one-quarter cent sales tax, which is collected by the California Board of Equalization but administered locally through ICTC, which then allocates the revenue to the Quechan Tribe as the claimant. The TDA revenues received by YCIPTA are included in the contributions from public entities.

Greyhound Ticket Commissions: YCIPTA also sells Greyhound tickets to over 3,400 destinations throughout the United States, Canada, and Mexico. Tickets can be purchased at the YCAT Bus Facility, 2715 East 14th Street, Yuma. In addition, YCAT accepts Greyhound tickets on board YCAT routes to the ultimate city or town shown on the ticket based on routes that connects with the Greyhound bus stop located at 1275 Castle Dome Avenue in Yuma with no additional fare required. Commissions on tickets sales averaged \$24,596 annually based on a four-year average (FY 2016-FY 2019).

5.8.2 Federal Revenue Sources

Federal funding comprises approximately 65% of YCIPTA's funding based on the average receipts. The Federal Transit Administration (FTA) provides financial and technical assistance to local public transit systems. Since 1964, FTA has partnered with state and local governments to create and enhance public transportation systems, investing more than \$11 billion annually to support and expand public transit services. FTA provides annual formula grants to transit agencies nationwide as well as discretionary funding in competitive processes.

The most recent development concerning the provision of federal transportation funding support has been the passage of The Fixing America's Surface Transportation Act (FAST Act), signed into law by President Obama on December 4, 2015. The FAST Act is the first law enacted in more than a decade that provides long-term funding certainty for transportation. In FY 2016, the FTA had a funding allocation of \$11,789 billion, which it disperses to states and other recipients through a combination of formula and discretionary grants. Retroactively effective on October 1, 2015, the FAST Act authorizes transit program funding for five years through September 30, 2020.

The following table lists the formula and competitive discretionary grant opportunities under the FAST Act:

Formula	Discretionary
Section 5307: Urbanized Area Formula Funding Program	Sections 5303, 5304, and 5305: MPO/Statewide/Non-MPO Transportation Planning
Section 5310: Enhanced Mobility of Seniors and Individuals with Disabilities	Section 5309: Capital Investment Grant program (New Starts, Small Starts, Core Capacity)
Section 5311: Rural Formula Programs	Section 5337: State of Good Repair (High Intensity Fixed Guideway and High Intensity Motorbus)
Section 5329: Public Transportation Safety and Oversight	Section 5339: Bus and Bus Facilities and No and Low Emission

Source: FTA

FTA Section 5307 Urbanized Area Formula Funding Program: The Urbanized Area Formula Funding Program makes federal resources available to urbanized areas for transit capital and operating assistance, and for transportation planning and related planning in urbanized areas. An urbanized area is a Census-designated area with a population of 50,000 or more as designated by the US Department of Commerce, Bureau of the Census. Because YCIPTA operates in a small urbanized area between 50,000 and 200,000 people, the Authority has used these funds for both operating and capital expenditures. FTA Section 5307 operating funds approximately 38 % of revenues.

Surface Transportation Block Grant (STBG) Program: The STBG program is the largest potential source of flexible funds. It can be used for a broad array of highway purposes, and flexibly used for major capital purposes such as bus procurement. STBG Capital funds comprise 3% of revenues.

FTA Section 5310 Enhanced Mobility for Seniors and Individuals with Disabilities: The program supports transportation services planned, designed, and carried out to meet the special transportation needs of seniors and individuals with disabilities. FTA Section 5310 funds received by YCIPTA are used for travel training.

The FTA Section 5310 program moved to a two-year application cycle beginning in 2019. Applicants are required to apply for both years in the same application.

FTA Section 5311 Rural Area Formula Funding Program: The Rural Area Formula Funding Program provides capital, planning, and operating assistance to states and federally recognized Indian tribes to support public transportation in rural areas with populations less than 50,000. YCIPTA qualifies for such funding since it serves communities outside of the urbanized area and uses this funding to support operations. The Job Access and Reverse Commute (JARC) program has been merged into the Section 5311 program. Projects formerly eligible under the JARC program are eligible under the Section 5311 program.

Revenue from the sale of advertising and concessions may be used as local match. Recipients may now use up to 20% of their FTA Section 5311 allocation (previously 10%) for the operation of paratransit service if certain conditions are met. YCIPTA submits an annual Program of Projects for its FTA Section 5311 allocation, which it uses for operations and capital procurement. FTA Section 5311 funding comprise 24% of YCIPTA's revenues.

Future Revenue Considerations – COVID-19 & CARES Act: The recent COVID-19 pandemic has had profound impacts on public transit systems around the country with ridership declining from 60 to 90%. YCAT also has seen a decrease in ridership and fare revenue due to service reductions and stay at home orders. Social distancing mitigation measures have included implementation of free fares and rear door entry.

On March 27, 2020, President Trump signed the Coronavirus Aid, Relief, and Economic Security (CARES) Act into law. The CARES Act provides emergency assistance and health care response for individuals, families and businesses affected by the COVID-19 pandemic and provide emergency appropriations to support Executive Branch agency operations during the COVID-19 pandemic.

Under the CARES Act, FTA is allocating \$25 billion to recipients of urbanized area and rural area formula funds, with \$22.7 billion allocated to large and small urban areas and \$2.2 billion allocated to rural areas. Funding will be provided at a 100% federal share, with no local match required, and will be available to support capital, operating, and other expenses generally eligible under those programs to prevent, prepare for, and respond to COVID-19.

Exhibit 5.42. Transit Funding Sources – FY 2015–16 through FY 2018–19

Revenues	FY 2015-16	FY 2016-17	FY 2017-18	FY 2018-19 ⁽³⁾	% Change FY 2015-16 -FY 2018-19	4-Year Average	% of Total Revenues
Farebox							
Fixed Route	\$531,536	\$418,124	\$416,688	\$423,446	-20.3%	\$447,449	10%
On-Call Demand Response	\$7,949	\$9,338	\$6,778	\$6 <i>,</i> 663	-16.2%	\$7,682	0%
Total Farebox Revenues ⁽²⁾	\$539,485	\$427,462	\$423,466	\$430,109	-20.3%	\$455,131	11%
Audited Farebox Revenues ⁽¹⁾	\$406,428	\$427,761	\$423,467	n/a			
Advertising ⁽¹⁾	\$16,580	\$20,598	\$3,967	\$16,000	-3.5%	\$14,286	0%
Greyhound Commissions ⁽¹⁾	\$24,105	\$31,563	\$22,685	\$31,200	29.4%	\$27,388	1%
YCIPTA Member Fees ⁽¹⁾	\$516,739	\$516,739	\$516,739	\$516,739	0.0%	\$516,739	12%
Public Entity Contributions ⁽¹⁾	\$462,253	\$428,402	\$464,470	\$494,023	6.9%	\$462,287	11%
Federal Grants							
FTA Section 5307	\$1,511,877	\$1,325,432	\$1,186,310	\$2,578,918	70.6%	\$1,650,634	38%
FTA Section 5310	\$53,968	\$17,859	\$29,305	\$3,719	\$3,719 - 93.1%		1%
FTA Section 5311	\$898,178	\$1,020,911	\$1,175,762	\$977 <i>,</i> 014	8.8%	\$1,017,966	24%
STP Capital Grant	\$150,697	\$150,721	\$150,519	\$149,980	-0.5%	\$150,479	3%
Total Federal Grants ⁽²⁾	\$2,614,720	\$2,514,923	\$2,541,896	\$3,709,631	41.9%	\$2,845,293	66%
Audited Federal Grant Revenues ⁽¹⁾	\$3,369,314	\$2,377,363	\$3,405,036	n/a			
Total YCIPTA Revenues	\$4,173,882	\$3,939,687	\$3,973,223	\$5,197,702	24.5%	\$4,321,124	

Revenues	FY 2019-20 (Budgeted)	FY 2019-20 (YTD 3/2020)	FY 2020-21 (Budgeted)	% Change FY 2019-20 – FY 2020-21
Farebox				
Fixed Route	\$455,748	\$323,232	\$341,811	-25.0%
On-Call Demand Response	\$3,600	\$1,094	\$2,700	-25.0%
Total Farebox Revenues	\$459,348	\$324,326	\$344,511	-25.0%
Advertising	\$16,000	\$189	\$16,000	0.0%
Greyhound Commissions	\$26,400	\$12,631	\$26,400	0.0%
YCIPTA Member Fees	\$516,739	\$516,739	\$516,739	0.0%
Public Entity Contributions	\$557,628	\$477,302	\$702,757	26.0%
Federal Grants				
FTA Section 5307	\$6,046,633	\$870,252	\$11,363,548	87.9%
FTA Section 5310	\$25,000	\$17,794	\$35,384	41.5%
FTA Section 5311	\$1,157,552	\$953,364	\$3,299,242	185.0%
STBG Capital Grant	\$149,051	\$173,247	\$277,974	86.5%
Total Federal Grants	\$7,378,236	\$2,014,656	\$14,976,148	103.0%
Total YCIPTA Revenues	\$8,954,351	\$3,345,844	\$16,582,555	85.2%

Exhibit 5.43. Transit Funding Sources (Budgeted/Year-to-Date) – FY 2019–20 through FY 2020–21

Sources:

(1) YCIPTA Comprehensive Annual Financial Reports (FY 2016 - FY 2018)

(2) National Transit Database

(3) FY 2019 YCIPTA Budget

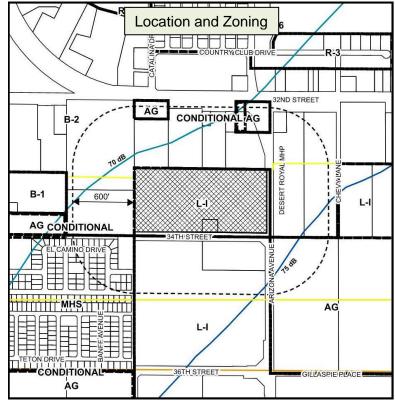
5.9 YCAT Maintenance Facility, Offices, and Bus Yard

A new Yuma County Area Transit maintenance facility, offices and bus yard will be constructed at the northwest corner of Arizona Avenue and 34th Street, Yuma.

In July 2020, the Yuma Planning and Zoning Commission approved a conditional use permit that allows construction and operation of the YCAT facilities in the Light Industrial/Airport Overlay (L-I/AD)District. The principal purpose of the Airport Overlay District is to promote the public health, safety and general welfare in the vicinity of the Marine Corps Air Station and the Yuma International Airport

YCIPTA plans to build a 4,280-squarefoot office and a 9,228-square-foot maintenance facility with a wash bay,

vehicle training area, and fueling stations and storage. It will also have a bus parking area for off hours. In the future, YCAT may add vehicle canopies with solar on top, but definite plans for this project have not yet been developed.





BONEAV VNOZISV 값 ł 3 1 Martin LANDSCAR ANDSOLA INVESTIGATION IN 85 BISS83 HO 1110 NULA NUT Town PU PUT IN A NUT NAME Office & Maintenance THEFT **Bus Yard** THE MILLOU DUS YAUD TIME The A real of the second secon THE MARLES In the second -N LAND . . LAND PARCELA PARCELA Fuel Storage & ÷ Dispensing FUE STORAGIND DEPDENG ACUTTS North New York A CONTRACT ON STOLEN ALL ALL AND ADDR A 100 KE WARRANG TO A 100 KE WARRANG W Training Yard TEANNALSAARD Approximation of the second se -10.000 A. LEWISSON

Site Plan

5.10 Hotel Del Sol Multimodal Transportation Center



As part of Yuma's drive to develop the north end of Yuma, preserver its history, culture, transportation needs, and future urban needs, the Multimodal Transportation Center (MMTC) will incorporate Amtrak's cross-country rail services, Greyhound's regional intercity bus lines, and YCAT local bus services.

Based on the Yuma Metropolitan Planning Organization's 1995 - 2015 Countywide Transportation Study, the MMTC addresses the needs for improved transportation for residents and visitors to the greater Yuma area. The study

recognized the need for public transportation service in addition to the existing private inter-city bus services. It also recommended improved facilities at the current Yuma Amtrak station to provide a safe and convenient place to accommodate rail passengers.

The MMTC will provide a local transportation center that links these diverse existing and potential transportation services.

Project Goals:

Goal 1: Improve mobility. Facilitate the improvement of mobility throughout the community and the entire region.

Goal 2: Stimulate economic development and redevelopment of adjacent areas. The MMTC should be a part of a larger plan to help stimulate overall redevelopment, including economic development, either in downtown or wherever the facility is located.

Goal 3: Help preserve and enhance the local historic and architectural heritage. The MMTC can be an important part of local historic preservation and redevelopment activities by providing a place for artwork, museums, and other visitor activity, including potential use as a visitor's information center.

Goal 4: Raise the image and profile of transportation services. The MMTC can be an important first step in promoting and increasing the visibility of other modes of transportation such as Amtrak, Greyhound, and local public transit services.

This project is funded, sponsored and managed by the City of Yuma - Capital Improvement Program Division.

6.0 PEER REVIEW and MoD INNOVATIVE PRACTICES

This chapter presents an overview of peer properties highlighting YCIPTA's operational and financial performance relative to a select number of peer agencies (Section 6.1). Section 6.2 presents a brief discussion of Mobility on Demand (MoD) Innovative Practices.

6.1 **Peer Review**

Operating and Financial Performance: For comparative purposes, exhibits 6.1 (a) and (b) presents salient operating and financial characteristics of YCIPTA performance relative to a select number of peer/comparable size transit agencies.

Key observations from this comparison include:

YCIPTA's:

- ✓ Fixed route provides a comparable number of fixed route trips per hour at a cost per trip of one-third the cost of the peer agency average.
- Fixed route provides less than one-third the number of fixed route trips per capita at a cost per capita (indicative of the amount of investment in transit) at less than one-half of the peer agency average.
- ✓ Demand response services are provided at a cost per trip the same as that of the peer agency average. Productivity (trips per hour) is 60% less than the peer agency average.

Exhibit 6.1 (a): YCIPTA Operating Performance Relative to Peer Agencies

City / Agency	Type of Service	Service Population	Vehicles Operated at Maximum	Annual Vehicle Revenue	Unlinked Pas	senger Trips	Vehicle Revenue Hours		
	Service	Fopulation	Service (VOMS)	Hours (VRH)	Fixed Route	Demand- Response	Fixed Route	Demand- Response	
YCIPTA		195,751	20	41,668	434,472 7,933		37,408	4,260	
Morongo Basin Transit Authority (MBTA), Joshua Tree, CA	DO	68,800	17	32,446	262,374	17,789	25,457	6,989	
Imperial County Transportation Commission (ICTC), El Centro, CA		107,672	18	61,100	747,878	35,461	44,012	17,088	
Fresno County Rural Transit Agency (FCRTA), Fresno, CA	PT	950,000	86	71,697	93,575	297,560	20,101	51,596	
Mendocino Transit Authority (MTA), Ukiah, CA	DO	90,000	23	44,245	257,939	33,217	35,722	8,522	
Humboldt Transit Authority (HTA), Eureka, CA	DO	135,000	16	46,666	595,981	N/A	46,666	N/A	
Cottonwood Area Transit (CAT), City of Cottonwood (AZ)	DO	40,000	10	23,485	135,577	18,216	15,181	8,304	
Central Arizona Regional Transit (CART), City of Coolidge, AZ	DO	75,000	11	15,022	26,347	10,060	10,073	4,949	
Northern Arizona Intergovernmental Public Transportation Authority (NAIPTA), Flagstaff, AZ		71,957	25	81,829	2,541,353	19,765	75,265	6,564	
Peer City Average		192,304	26	47,061	582,628	61,724	34,060	14,859	

Source: 2018 FTA National Transit Database (NTD) Reports

City / Agency		Total Operating Expenses			Fixed Route Fixed Route Trips per Cost per		Trips per (Revenue) Hour			Cost per Trip			
		Fixed Route Demand- Response			Capita		Capita	Fixed Route	Demand- Response	Fixe	d Route		emand- sponse
YCIPTA	\$	3,091,017	\$	233,870	2.22	\$	15.79	11.61	1.86	\$	7.11	\$	29.48
Morongo Basin Transit Authority (MBTA), Joshua Tree, CA	\$	2,497,173	\$	379,152	3.81	\$	36.30	10.31	2.55	\$	9.52	\$	21.31
Imperial County Transportation Commission (ICTC), El Centro, CA	\$	3,833,252	\$	1,865,751	6.95	\$	35.60	16.99	2.08	\$	5.13	\$	52.61
Fresno County Rural Transit Agency (FCRTA), Fresno, CA	\$	1,374,244	\$	3,526,770	0.10	\$	1.45	4.66	5.77	\$	14.69	\$	11.85
Mendocino Transit Authority (MTA), Ukiah, CA	\$	2,941,758	\$	929,668	2.87	\$	32.69	7.22	3.90	\$	11.40	\$	27.99
Humboldt Transit Authority (HTA), Eureka, CA	\$	3,635,006		N/A	4.41	\$	26.93	12.77	N/A	\$	6.10		N/A
Cottonwood Area Transit (CAT), City of Cottonwood (AZ)	\$	1,195,609	\$	352,105	3.39	\$	29.89	8.93	2.19	\$	8.82	\$	19.33
Central Arizona Regional Transit (CART), City of Coolidge, AZ	\$	675,846	\$	260,297	0.35	\$	9.01	2.62	2.03	\$	25.65	\$	25.87
Northern Arizona Intergovernmental Public Transportation Authority (NAIPTA), Flagstaff, AZ	\$	7,539,502	\$	1,030,246	35.32	\$	104.78	33.77	3.01	\$	2.97	\$	52.12
Peer City Average	\$	2,961,548.75	\$	1,191,998.43	7.15	\$	34.58	12.16	3.07	\$	10.53	\$	30.16

Exhibit 6.1 (b): YCIPTA Operating and Financial Performance Metrics Relative to Peer Agencies

Source: 2018 FTA National Transit Database (NTD) Reports

6.2 Mobility on Demand Innovative Practices

As the mobility landscape continues to evolve, connected travelers, continued advancements in transportation technologies, and private sector involvement present unprecedented opportunities for improving public transportation. In recent years, concepts such as microtransit and mobility-on-demand have helped agencies fill first and last mile gaps by developing and integrating unconventional modes into their services, engaging the private sector in the form of transportation network companies (TNCs), car-share, bike-share and other modes as alternative to private vehicles. However, while transit agencies continue to experiment with new business models, new suppliers, and new technologies, there remain challenges related to providing cost-effective, efficient, and equitable service to all people.

Mobility on Demand (MoD) is an innovative user-focused approach which leverages mobility services, integrated transit networks, and real-time data, to give users an easier and smoother traveling experience from origin to destination.

Mobility on Demand may expand customer travel opportunities and offer customers spontaneity of travel. The service model may be enabled by private companies (such as Uber, Lyft, taxis, private microtransit), or the agency, and used to facilitate first-mile/last-mile solutions, paratransit, and travel within low-density zones where it is not economically feasible to

provide conventional transit service. Further, MoD may be used as an offering for same day specialized/paratransit and rural transit services.

MoD options in rural and small urban areas, while not growing as rapidly as MoD options in urban centers, are improving through changes to existing options that may make both existing and newer options more approachable for travelers (e.g. changing the way demand-responsive transportation is provided), the introduction of new options (such as shared micro-mobility

services), and shifting cultural factors (individuals more willing to share a ride in a vehicle with strangers).

In a scan of dozens of small urban and rural mobility-on-demand examples, the options that emerged as the most promising or as having the most useful lessons for Yuma County's operating environment include:

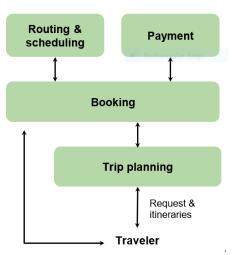
- volunteer driver programs,
- modern hitch-hiking,
- on-demand transit,
- shared micro-mobility,
- shared cars,
- community ridesharing, and
- the use of TNCs to fill gaps in or replace service.

Within these options, several strategies stand out as good practice for Yuma County:

- Integrating planning, booking, and payment for travelers,
- Providing travelers with online, app-based, and phone-based information,
- Servicing a mixture of private pay and subsidized rides,
- Focusing resources on the most critical needs first, and
- Starting small and growing the program over time to ensure sustainability.

Transit agencies in the United States have been partnering with private sector entities including TNCs and private microtransit companies, and real-time routing and dispatching software providers for several years, particularly since the launching of USDOT's MoD Sandbox initiative.







However, transit agencies are still assessing how best to position themselves in the shifting paradigm of mobility. Throughout this time agencies have experimented with replacing existing services, complementing current services, and adding new services. Given that most of the operating cost in the transit industry is attributed to direct driver employment and vehicle ownership, agencies have experimented with a variety of models, where they: 1) operate a service on their own; 2) use a contractor to run their services; or 3) partner with TNC or taxis and subsidize the trip cost as well as fares.

There is no clear conclusion on the best model, and it varies largely on the type of service being provided and the ridership demography. The experiments continue.

Information gleaned from nation-wide examples of next-generation mobility (operations, service delivery and technology) informs on potential applications in Yuma County. Chapter 7 presents a framework for discussion of opportunities for advancing MoD/next-generation solutions to address identified transit/mobility needs in multiple locations in the YCIPTA service area.

Exhibit 6.3 summarizes a select number of service alternatives and briefly describes service design attributes. Presented service alternatives include:

- Personal Mobility on Demand (PMoD)
- Scheduled Microtransit
- Flexible Microtransit
- Modern Hitch-Hiking
- Vehicle Sharing

Exhibit 6.3. Service Alternatives

		Service Design Attributes								
Service Alternative		Service Description	Vehicle Types	<u>When</u> Can I Use It?	<u>How</u> Do I Use It?	How Much Might It <u>Cost</u> ?				
	Personal Mobility on Demand	Low-capacity - individuals or small groups. On- demand (next vehicle available) +/or advanced booked	sedans, minivans, taxis, transportation network companies (TNCs) - like Uber, Lyft	lexible: commuter peak hrs., tte night "owl" service, 24/7. ypically 15 to 30 minute esponse time.		Typically subsidized taxi/TNC service. Fare may be \$1. or \$2.				
	Scheduled Microtransit	Moderate capacity - fixed route, set schedule (shuttles, circulators) Like regular transit.	vans, shuttle buses	Flexible: span & frequency range from defined periods (commuter peaks) to fixed route operating hrs. Primarily as feeders. Typically would run every 30 to 60 minutes.	Walk-up service. No booking.	Typically - regular transit fare				
	Flexible Microtransit	Demand Response / On Demand - Moderate capacity, dynamic itinerary.	vans, shuttle buses	Flexible: span & frequency range from defined periods (commuter peaks) to transit operating hrs. Dynamic in response to demand. Typically 30 to 60 minute response time.	Reservations required: app based +/or phone call center	Typically - regular transit fare				
	Modern Hitch-Hiking	Demand response / On Demand - Moderate capacity, dynamic itinerary. Typically, pre- register/membership based	private passenger vehicles	Flexible: span and frequency based on availability of ride- matching	Examples report that riders typically wait 5 to 10 minutes for pick-up.	May be membership fee basis.				
	Vehicle Sharing	Bike share, car share, and ride share services - expand reach of fixed- route transit services	Bicycles, electric scooters, sedans	Flexible. Typically available 24/7.	Typically walk-up service. May be reservation based.	Typically - market rates.				

7.0 RECOMMENDED SERVICE PLAN

This chapter presents a phased five-year transition plan to redesign existing transit services to better respond to the mobility expectations and preferences of Yuma region residents, employees and visitors.

The YCIPTA and YMPO Project Steering Committee considered a range of service alternatives for possible inclusion in the preferred five-year service plan described in this chapter. Initially, broad concepts were presented in narrative and tabular formats to build consensus regarding the direction, magnitude and pace of potential service improvements. Among the options considered were relatively minor adjustments targeting individual routes and schedules, as well as sector-based and systemwide restructuring consistent with changes implemented in 2014-2015 based on the prior SRTP.

- <u>Targeted improvements</u> address specific concerns typically affecting a single route or limited coverage area; for example: Overcrowding; chronic lateness; schedule gap; low frequency. The primary objective of targeted improvements is to keep the present system operating smoothly and maintaining defined standards for safety, reliability, and convenience.
- <u>System redesign</u> applies adopted service standards and industry best practices to improve multiple routes and many more YCAT customers. Preferred outcomes include: Faster transit travel times; expanded coverage; more direct routes patterned on the regional arterial street network; high frequency service on selected lines; and wider deployment of flexible microtransit and PMoD services to provide "first-last mile connections" to the fixed route system and increase mobility in unserved areas. The main objective of system redesign is to attract higher ridership and improve productivity by enhancing transit service quality.

The unique conditions caused by the Covid-19 pandemic are an important consideration and have a strong influence on the current short-range planning cycle. The pandemic triggered a dramatic ridership decline in the fourth quarter of FY 2020 and continuing into FY 2021; as well as new operational demands impacting YCAT personnel and budget. As of this writing, it is anticipated that pandemic conditions will continue through the end of FY 2021 and into FY 2022. Accordingly, the five-year preferred service plan recognizes these constraints by offering a relatively modest array of targeted service improvements during the initial two years FY 2022-2023, followed by several sector-based service redesign concepts for further consideration post-pandemic.

7.1 Targeted Service Improvements - FY 2022-2023

These improvements focus on fine-tuning the existing system while YCAT customers, employees and other stakeholders remain under pressure during the pandemic. The changes proposed do not require intensive pre-implementation resources and generally do not present have adverse effects on YCAT customers. Incremental service improvement strategies include:

- Modify / expand FLEX service coverage to reach more potential customers
- Restore late afternoon schedule reliability on selected routes

- Prevent chronic overcrowding and customer pass-ups at schools or other locations
- Simplify customer information and system functionality

7.1.1 Orange 2 FLEX Zone Modification

Proposed changes to FLEX coverage area served by Orange 2 are shown in Exhibit 7.1. The proposal would create new FLEX deviation coverage one mile south of E 32nd Street to the US Marine Corps Air Station (MCAS) main gate on Avenue 3E, and concurrently discontinue existing FLEX deviation coverage to the YCAT office in the Gila Industrial Park.

However, discontinuation of FLEX coverage to the YCAT office is contingent on relocating the pass sales function to one or more interim locations until the new downtown transit center in the renovated Hotel del Sol building is completed. Currently, transit passes may be purchased online (YCIPTA website), or in-person at the YCAT office and Food City stores throughout Yuma County. Prepaid fare media should be more widely available in locations convenient to YCAT customers. These include proximity to WYTH *(i.e.,* on-street bus stop on W 26th Street between 21st and 23rd Drive), which is the most active bus stop in the system with 650 boardings and alightings per average weekday (pre-pandemic); other potential outlet locations include downtown San Luis, Somerton Main Street, and the AWC/NAU/UA campus.

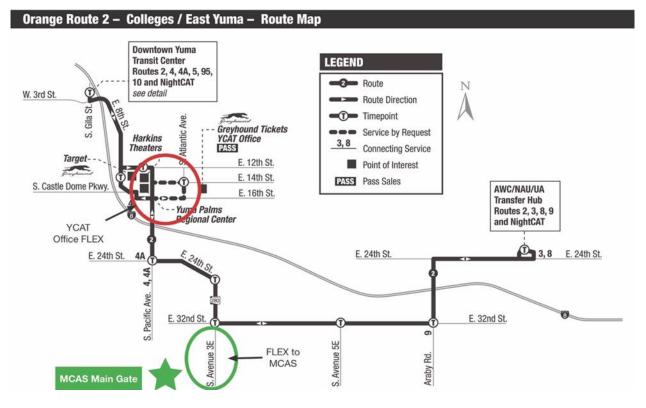


Exhibit 7.1. Proposed Orange 2 FLEX Zone Modification

This proposal has three preferred outcomes:

 To provide near-term future transit access to a potentially large trip generator at MCAS without deploying additional service hours or vehicles to the current operation of Orange 2;

Marine Corps Air Station (MCAS) Yuma

"There are currently 14 commands that serve aboard MCAS Yuma, for a total of 6,592 military, with at least 5,531 family members and 2,151 civilian personnel, a total population onboard of 11,955, plus an additional 10,146 rotational transients." Military Installations webpage - militaryonesource.mil

- 2. To enhance customer convenience and expand the use of pre-paid fare media by YCAT customers by making pass sales more accessible; and,
- 3. To make most efficient use of limited time available in the Orange 2 schedule to fulfill deviation requests.

<u>Impact on Existing Customers</u> – Discontinuation of deviation service to the YCAT office would not impact existing customers to the extent that pre-paid fare media is available for sale at other locations accessible to the fixed route network. Pre-pandemic weekday ridership averaged 16 boardings and 24 alightings at the deviation stop on Atlantic Avenue at 14th Street. This stop is 1,000 feet west of the YCAT operating facility where transit passes are sold. YCAT operating personnel confirm that the deviation activity in this area is due to Greyhound ticket and YCAT pass sales (approximately two-thirds of which are for Greyhound tickets).

<u>New Ridership Potential</u> – Community survey findings indicate potential demand for service to the MCAS main gate on the west side of Avenue 3E one mile south of 32nd Street. The MCAS community has a population of over 22,000 persons. Potential transit markets include civilian employees commuting to the base, military family members going off-base, and personnel on rotational assignment in Yuma who are less likely to have personal vehicles than resident personnel. A more focused outreach effort is needed to accurately estimate transit demand.

<u>Impact on Operating Cost</u> – The proposal would have a minimal effect on Orange 2 operating expenses and revenues; assuming no change in the number of buses required to operate current hourly headways and continuation of the interline with Yellow 95 through the DYTC.

7.1.2 Green 4A Catalina Loop Conversion from Fixed Route to FLEX

This proposal would change the weekday service mode on Catalina Drive from fixed route to FLEX route deviation by request. Green 4A follows a nearly 17-mile one-way (clockwise) loop through central Yuma, including W/S Catalina Drive for 0.5 mile between S 4th Avenue and W 32nd Street. Covering to the three bus stops located on this segment requires a 1.0-mile "safety pin loop" that consumes three to five minutes of running time per trip. The affected segment is shown within the red circle in Exhibit 7.2.

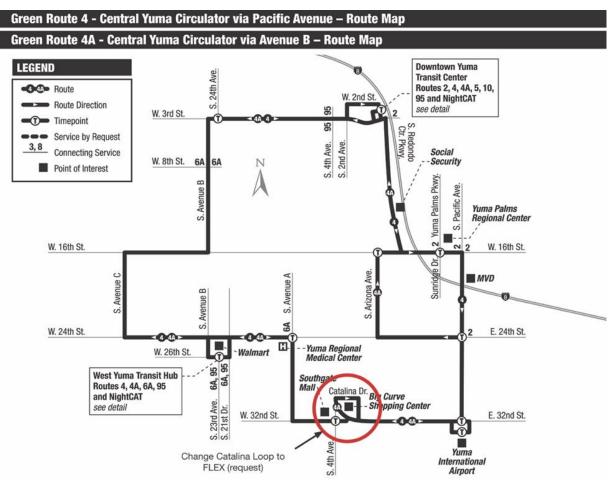


Exhibit 7.2. Proposed Green 4A Catalina Loop

The purpose of this proposal is to restore schedule reliability on an important local route in central Yuma. YCAT operating personnel have observed that Green 4A service runs progressively further behind schedule on weekday afternoons due to insufficient recovery time between trips. Chronic schedule delays expose customers to longer wait times at bus stops and disrupt late afternoon service, including transfer connections. It was noted that Green 4, which operates in the opposite direction but does not cover Catalina Drive, has fewer schedule adherence concerns than does Green 4A. The preferred outcome is to incrementally reduce mileage and time commitment to preserve the existing schedule cycle without requiring additional resources or a headway reduction.

<u>Impact on Existing Customers</u> – The vast majority of Green 4A customers are either unaffected or would benefit from this change through shorter onboard travel time and/or improved schedule reliability. A small number of existing customers would be affected by the change from fixed route to FLEX deviation by request service mode. The three bus stops on Catalina Drive generated two (2) boardings and six (6) alightings per average weekday, as follows:

• W Catalina Drive at 4th Avenue - 1 on, 3 off

- Catalina Square Apartments 1 on, 2 off
- S Catalina Drive opposite Country Club Drive 0 on, 1 off

Less than one percent of Green 4A customers who currently receive fixed route service would need to request FLEX deviation service at least one hour in advance of desired travel.

<u>Impact on Operating Cost</u> – The proposal would have a minimal effect on Green 4A operating expenses and revenues; assuming no change in the number of buses required to operate current hourly headways. Implementation would nominally increase dispatch volume to accommodate FLEX boarding requests.

7.1.3 Yellow 95 – School Day Capacity Increase

This proposal would add a southbound afternoon departure from WYTH to supplement line capacity on school days. Pre-pandemic ridership data indicates overcrowding on southbound trips departing WYTH at 2:56 pm with potential for passing up waiting customers.

<u>Impact on Existing Customers</u> - Mostly student customers traveling between Yuma Union High School to Somerton would benefit from additional service capacity along with positive assurance of not being passed up due to overcrowding.

<u>New Ridership Potential</u> - Offering additional school day capacity provides the opportunity to carry more students from primarily Kofa and other central Yuma high schools to Somerton, East and West Cocopah.

<u>Impact on Operating Cost</u> - First-year net operating cost is estimated at \$29,563; assuming two hours per day, 180 operating days (school days only), and net incremental operating cost of \$82.12 per RVH.

7.1.4 Blue 5 and Turquoise 10 – Schedule Coordination

These routes serve common population and largely similar alignments on the Reservation and should appear on a common timetable for customer convenience. Turquoise 10 scheduled arrival and departure times should be slightly adjusted to even the spacing between Blue 5 trips in the morning and afternoon. Turquoise 10 westbound departures from the DYTC should be shifted from 7:30 am to 7:49 am (summer), and from 1:30 pm to 1:49 pm to create an even 30-minute headway. Similarly, Turquoise 10 eastbound departures from the Quechan Casino Resort should be shifted from 10:00 am to 10:15 am (summer) and from 4:00 pm to 4:15 pm. El Centro arrival and departure times should be adjusted accordingly.

<u>Impact on Existing Customers</u> - The proposal is mildly favorable to existing customers who may be unaware of the two routes currently operating on separate timetables. Turquoise 10 customers need to be specifically informed of proposed schedule adjustments.

<u>New Ridership Potential</u> - This proposal is slightly favorable to new ridership given simplification to the single timetable.

Impact on Operating Cost – No additional RVHs are required for schedule coordination.

7.1.5 Quechan Reservation Service Improvements

This proposal addresses mobility needs on the Fort Yuma Quechan Indian Reservation and neighboring communities in eastern Imperial County.



Potential sources of new transit ridership stem from key aspects of this proposal:

- Improving the Blue 5 headway to the Andrade Port of Entry to hourly (currently every two hours);
- Expanding the reach of the fixed route services on the Reservation with PMoD feeder connections;
- Introducing on-demand subsidized shared ride taxi/TNC service on the Reservation to reduce dependence on personal vehicles and supplement YCAT bus service; and,
- Increasing Turquoise 10 service to El Centro to five days per week (currently three days).

A multi-year service plan is recommended including modifications to the existing fixed routes and two pilot projects to demonstrate the **Background/Context:** Blue 5 service between the DYTC and the Quechan Casino Resort via Fort Yuma and Winterhaven began in 2012 and was extended to the Andrade Port of Entry in 2013. Blue 5 covers a 13-mile alignment extending north from the DYTC via the Fort Yuma Quechan Reservation, Winterhaven and I-8 west to the Quechan Casino Resort on Algodones Road. Buses run hourly between 7:19 am and 6:11 pm on weekdays, between 10:19 am and 4:11 pm on Saturdays. Alternating westbound trips (i.e., every two hours) continue south two miles to the Port of Entry.

Turquoise 10 service between the DYTC and the El Centro bus terminal began in 2013. Initially service operated on Mondays, Wednesdays and Saturdays; however, Saturday service was discontinued in 2016 due to low fare box recovery. Friday service began in 2018, restoring the schedule to three days per week. The daily schedule consists of two round trips per day.

The Fort Yuma Quechan Reservation is home to approximately 3,200 tribal members living on 68.8 square miles in southeastern Imperial County, California, and western Yuma County, Arizona. Blue 5 and Turquoise 10 combined generated 19,100 annual customer boardings (pre-pandemic). Blue 5 operating six days per week attracted 55 average daily boardings, and Turquoise 10 operating three days per week attracted 14 average daily boardings. Ridership patterns focus on travel to and from the Reservation. For example, 31% of Blue 5 boardings occur at the DYTC, 15% at the Andrade Port of Entry, 14% at the Quechan Casino Resort, 12% in Winterhaven, and 10% at the Paradise Casino. Most of the remaining boardings occur along Quechan Drive at Indian Hill and Sapphire Lane, and on Ironwood Drive. These data indicate that YCAT currently has a very small share of the local travel market on the Reservation.

viability of flexible microtransit feeder and personal mobility on demand (PMoD) services on the Reservation. Suggested phasing is contingent on attainment of post-pandemic conditions such as ridership restoration, sufficient personnel resources, and financing.

The additional cost of the proposed Quechan Reservation targeted and near-term service improvements is presented in Exhibit 7.3.

Quechan Reservation Service Improvements	Description	Cost	Cost Assumptions
Blue 5 Improved Headway	to Andrade Port of Entry	\$0	No additional RVH required
Blue 5 FLEX Microtransit Feeder	Subsidize max 25 one-way trips up to \$5.00	\$38,375	25 trips x 307 operating days x \$5.00 avg subsidy per trip
Quechan PMoD	On demand shared ride taxi service direct on Reservation	\$153,500	50 trips x 307 operating days x \$10.00 avg subsidy per trip
Turquoise 10	Add Tuesday and Thursday service	\$45,000	6 RVH x 100 days x \$75 per hour

Exhibit 7.3. Additional Cost of The Proposed Quechan Reservation Service Improvements

7.2 Near Term Improvements – FY 2023 – 2024

As described herein, the following near-term improvements are targeted for implementation in FY 2023-2024: Blue 5 Improved Headway to Andrade Port of Entry; and a FLEX Microtransit Feeder Demonstration.

7.2.1 Blue 5 Improved Headway to Andrade Port of Entry

Currently six of 11 westbound trips extend two miles beyond the Quechan Casino Resort to the Andrade Port of Entry and adjacent long-term parking lot. Despite the two-hour headway, the border stop generates more ridership than any other stop except the DYTC. This proposal would extend the remaining five scheduled trips that currently terminate at the Quechan Casino Resort to the Port of Entry border, resulting in hourly headways on all route segments. Fixed route deviation service currently offered on these trips would be discontinued but replaced as described below.

<u>Impact on Operating Cost</u> – The extension of all Blue 5 trips to the Andrade Port of Entry would not significantly affect net operating expenses; assuming that minimal increases in fuel and vehicle maintenance costs would be offset by additional farebox revenue; and that Blue 5 would no longer offer deviation service as part of the fixed route. Additionally, selected replacement of low productivity fixed route segments (*e.g.*, San Pasqual, Ironwood, Baseline) with PMoD feeder service should be considered. Consolidation of two timetables into a single timetable would minimally lower customer information costs.

7.2.2 On-Demand/Consumer Choice (Microtransit) Feeder Demonstration

A pilot project to determine the viability of "first-last mile" microtransit feeder service on the Quechan Reservation replaces the limited-capacity deviation service operated by the five short Blue 5 trips. Currently the fixed route bus will deviate up to 3/4-mile from the published route to provide first-last mile service within a narrow corridor. Alternatively, an On-Demand/Consumer Choice feeder service would be available on demand anywhere on the Reservation south of Mission Wash. The On-Demand/Consumer Choice service model assumes third-party operation by taxi and transportation network companies (TNC) operating in the region. Most providers use sedans, SUVs, or vans to provide service. On-demand vehicle hailing, and fare payment would occur primarily via branded phone app to be developed under YCIPTA sponsorship, and via Internet website or telephone. Customer requests for next-bus

SRTP Community Survey Finding

Forty-three percent (43%) of respondents who do not ride YCAT cited *"routes not being direct enough"* as the primary reason.

Taxi and TNC Financial Validation

Taxi (representative rates)

- \$1.75 pick-up
- \$1.75 per mile
- Example: 3 mile trip = \$7.00

TNC (trip estimator)

- \$2.00 base fare
- \$2.30 booking fee
- \$1.75 per mile
- Example: 1.5 mile trip = \$7.00

available service will be scheduled around YCAT fixed route schedules at key bus stops such as Fort Yuma Health Care Clinic, Quechan Community Services, Ironwood Community Center, Paradise Casino, Pipa Market, San Pascual Valley Elementary School, and Winterhaven Post Office.

Impact on Operating Cost - First-year subsidy cost is estimated at \$38,375; assuming maximum 25 subsidized trips per day, \$5.00 average subsidy per trip (\$7. trip minus \$2. fare), and 307 operating days (253 weekdays and 52 Saturdays). It is assumed that PMoD feeder service would be provided in non-dedicated small vehicles ranging from sedans to SUVs or small vans operated by third-party vendors such as taxis and TNCs (Uber, Lyft).

7.3 Short-Range Improvements - FY 2025 – 2026

7.3.1 Personal Mobility on Demand (PMoD) Demonstration

A pilot project to determine the viability of on-demand shared ride taxi service on the Quechan

Reservation would introduce a new direct travel option within the YCAT service area if either the trip origin or destination is on the Quechan Reservation. This service responds to the preference of many Reservation residents for taxi service and the coverage limitations of fixed route transit in low density areas. The PMoD service model assumes third-party operation by taxi and transportation network



companies (TNC) operating in the region using sedans, SUVs and/or vans. On-demand vehicle hailing, and fare payment will occur primarily via a branded phone app to be developed under YCIPTA sponsorship. YCIPTA's principal roles would be to subsidize a portion of the cost of the trip to ensure sustainability, and to monitor performance relative to service standards. Service policies should encourage channeling of demand to increase the potential for ride sharing.

<u>Impact on Operating Cost</u> - First-year subsidy cost for Quechan PMoD is estimated at \$153,500; assuming maximum 50 subsidized trips per day, \$10.00 average subsidy per trip, and 307 operating days (253 weekdays and 52 Saturdays). Net cost of service assumes a flat subsidy per one-way trip. Customer pays an initial fare equivalent to a regular transit fare; followed by the subsidy; after which the customer is responsible for the cost of longer trips.

7.3.2 Expand Turquoise 10 Service Span

Five-day per week should be considered to expand access from eastern Imperial County to lifeline destinations in El Centro including County and State Courts, Department of Motor Vehicles, Public Health Department, and El Centro Regional Medical Center.

Impact on Operating Cost – First-year net operating cost is estimated at \$49,272; assuming six RVH per day, 100 operating days, and net incremental operating cost of \$82.12 per RVH.

7.3.3 Central Yuma Route Restructuring

This proposal would complete the grid network of routes in the YCAT core service area to provide a solid foundation for future service span and frequency upgrades.

Service Redesign: A "Dual Hub Grid Network" is presented midrange service concept for the YCAT fixed route system in Central Yuma. The dual hub recognizes aspect the significance of the West Yuma Transit Hub (WYTH) to YCAT customers and constructs a grid network around two transit and with centers а high frequency connection (i.e., 15 minutes) via 4th Avenue and 24th Street. Key components of the redesign include:

1) 4th Avenue Transit Corridor

 Reroute Purple 6 from Avenue A to 4th Avenue between 8th and 24th **Background/Context:** The route network in central Yuma consists of three linear routes running mostly north-south on 4th Avenue (Yellow 95), Avenue A (Purple 6), and Castle Dome Avenue (Orange 2); and a bi-directional circulator (Green 4/4A) that loops the central city with north-south coverage on Avenues B and C, and east-west coverage on Atlantic and Pacific Avenues.

The existing network facilitates north-south transit travel; however, eastwest transit is significantly less convenient with coverage limited to segments of 1st, 3rd, 8th, 24th and 32nd Streets (all Green 4/4A). Crosstown travel times can be excessive for many east-west trips as customers are compelled to travel out-of-direction on the circulator to reach preferred destinations. Other service-related comments identified through public outreach include:

- Provide coverage on 4th Avenue between 24th and 32nd Streets;
- Access to the Yuma Civic Center located west of Avenue A between 32nd and 40th Streets;
- Access the Marine Air Station (MCAS) on S Avenue 3E;
- Deviation service to the Sunglow Ranchettes area west of US 95 centering on County 14th and Avenue C.

WYTH is the busiest bus stop in the YCAT system with 650 boardings and alightings on an average weekday pre-pandemic. The on-street stop on W 24th Street westbound between S 21st and 23rd Drive is minimally equipped with three shelters provide limited covered waiting area and seating. DYTC is the second busies stop with over 275 boardings and alightings per weekday.

Example: Customer pays the first \$2.00 of taxi/TNC market-based fare (currently \$2.00); sponsor(s) pay a flat \$10.00 subsidy; customer pays any amount above a \$12.00 one-way ride.

Streets. Coordinate Purple 6 and Yellow 95 operating schedules on 4th Avenue to maintain even spacing between trips.

- Add a Yellow 95 bus between DYTC and WYTH. Reschedule the line with 1 Purple and 3 Yellow 95 trips per hour to operate even 15-minute headways on 4th Avenue between 8th Street and 24th Street; and average 20-minute headways north of 8th Street to the DYTC.
- Focus capital improvements at the two transit centers and 10 priority bus stop locations in transit corridor. Customer amenities envisioned include real-time bus arrival display, expanded waiting area, larger thematic shelters, benches, solar lighting, or other amenities at the following locations:

SRTP Community Survey Finding

Fifty-six percent (56%) of respondents cited "more shelters or benches at bus stops" as priority among desired YCAT system improvements.

- Five southbound bus stops on 4th Avenue at 3rd, 8th, 10th, 19th, and 24th Streets
- Two northbound bus stops on 4th Avenue at 18th and 24th Streets; and
- Two westbound bus stops on 24th Street at Avenue A and 21st Drive.

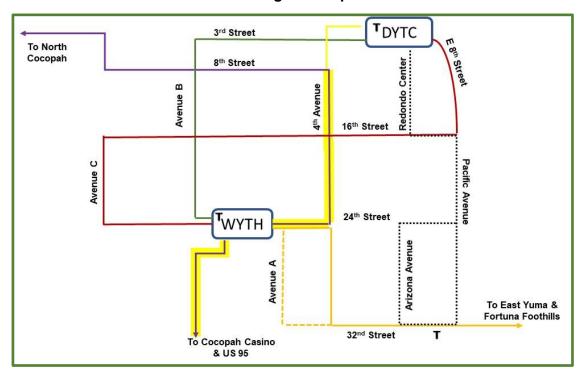
2) Complete Grid Network

Shown in Exhibit 7.4, linear alignments replace Green 4/4A loop circulator to complete the transit grid with east-west lines on 3rd/8th, 16th, 24th and 32nd Streets; and north-south lines on E 8th Street/Castle Dome Avenue, Pacific Avenue, 4th Avenue, Avenues B and C. Proposed modifications as follows:

- Reroute Orange 2 via 32nd Street and 4th Avenue to WYTH.
 - School-day exception trips operate via Avenue A to serve Kofa High School at bell times.
 - Expanded FLEX zone south of E 32nd Street.
 - 120-minute schedule cycle / 60-minute headway (2 buses)
- Reroute Purple 6 via 4th Avenue between W 8th and W 24th Streets
 - Discontinue coverage on Avenue A.
 - No effect on resource requirements
- Add Yellow 95 with additional bus north of WYTH
 - Reschedule line with 15-minute headway on 4th Avenue.
- Restructure Green 4 (Pacific / Avenue B)
 - Interlined through DYTC
 - 120-minute schedule cycle / 60-minute headway (2 buses)
- Initiate new Red 7 via 16th Street

¹⁰⁵

o 60-minute schedule cycle / 60-minute headway (1 bus)





7.3.4 US 95 South Corridor Service Integration

This multi-year proposal would integrate three YCAT routes into a common schedule based on a *"trunk and branch"* service design in the service area south of WYTH. Key short-range objectives are to achieve more even headway spacing, shorter customer waiting times and balanced passenger load at commonly served destinations including the Cocopah Casino

Perceived Benefits of Redesign

- ✓ Reduces customer wait times with more even headways
- ✓ Balances onboard passenger loads between trips
- ✓ Invests resources in YCAT's most successful market.

Resort and City of Somerton. Maintaining the present 60-minute headway and direct connections (*i.e.*, a one-seat ride) between North, East and West Cocopah Reservation lands is a key assumption in formulating future schedules. The short-range proposal includes expanded availability of FLEX deviation service on the Reservation.

Background

Currently three YCAT routes operate on partially overlapping alignments in the US 95 corridor in southern Yuma County:

- Yellow 95 operates 30-minute headways between WYTH and San Luis via Gadsden and Somerton.
- Purple 6 operates 60-minute headways between WYTH and areas of the Cocopah Reservation East and West.
- Silver 9 operates one trip in each direction between San Luis and the AWC/NAU/UA campus. Schedules operate independently of the other

Schedules are partially coordinated through these areas and further improvements are possible to even the spacing between trips.

Service Redesign

Integrate Purple 6 and Yellow 95 into a common line between WYTH and South County destinations including Cocopah Casino, Somerton, East and West Cocopah Reservations; Gadsden and San Luis. The design concept in shown in Exhibit 7.5. Proposed modifications as follows:

1) Integrated Schedule

Initially operate 20-minute headways between WYTH and commonly served destinations; notably Cocopah Casino Resort and Maini Street Somerton.

- San Luis branch Two trips per hour
- Cocopah Reservation branch One trip per hour serving Cocopah Casino Resort, East Cocopah (Cottonwood Drive), Main Street Somerton, and West Cocopah Reservation.

2) Improve Cocopah Branch Headways

Looking toward the horizon of the five-year short-range planning period and possibly beyond, the objective is to upgrade level of service in the US 95 corridor from three to four trips per hour to provide 15-minute weekday headways on the trunk line (*i.e.*, commonly served segments) and 30-minute headways on each of the two branches, Cocopah and San Luis. This frequency upgrade would facilitate seamless through-routing of all trips to the 4th Avenue transit corridor in both directions at WYTH.

3) Expand FLEX Deviation Service Availability

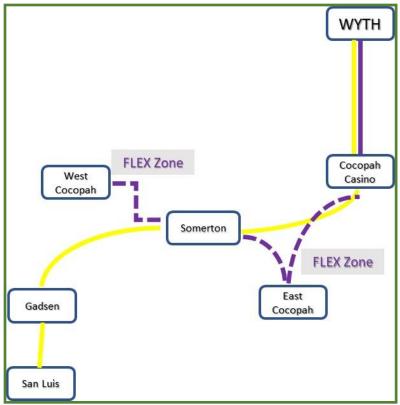
This proposal would scale back fixed route coverage on East and West Cocopah Reservation lands to make more time available to accommodate FLEX deviations, and to reduce unnecessary bus circulation when there is no demand. Currently Purple 6 buses will deviate up to ³/₄-mile from the published route to provide first-last mile service on Cocopah Reservation lands.

4) Discontinue Silver 9

Existing Silver 9 operations would be discontinued concurrently with the proposed rerouting of Orange 2 to WYTH as discussed in the foregoing section. It is noted that implementation is fully contingent on relocating the western terminus of Orange 2 to West Yuma, where a new transfer connection between Yellow 95 and Orange 2 buses would be created. This new connection forms an alignment comparable to the Silver 9, with only slightly longer end-to-end travel times than provided by Silver 9.

This proposal involves a trade-off between the direct connection offered by a limited Silver 9 schedule and the expanded service span and schedule frequency offered by a two-seat ride on Orange 2 and Yellow 95 with a timed transfer at WYTH. The proposed change would provide greater flexibility for current YCAT customers, and potentially would attract new riders by offering more convenient service.

The existing Silver 9 schedule, which operates Monday through Thursday when classes are in session, is limited to two morning arrivals to campus at 7:44 am and 9:15 am, and one departure from campus at 3:15 pm. Alternatively, regular hourly service to and from campus would be available using Yellow 95 and Orange 2. Although a transfer would be required, it is estimated that end-to-end transit travel time between Downtown San Luis and the AWC/NAU/UA campus would be less than 10 minutes longer than via the existing Silver 9 direct alignment.





7.3.5 East County Redesign

This proposal would consolidate three east-side routes (Orange 2, Brown 3, Gold 8) into a common line providing all-day local in the 32nd Street corridor and peak period limited stop service on the I-8 Freeway.

Background

¹⁰⁸

Three routes covering East Yuma (Orange 2), Fortuna Foothills, (Brown 3), Ligurta and Wellton (Gold 8) collectively generate just 10% of system ridership. The route structure focuses on the AWC/NAU/UA campus, which is the predominant trip generator in a service area otherwise dominated by lower density residential subdivisions and a commercial strip straddling the I-8 Freeway. Brown 3 also provides flexible route deviations within a zone encompassing Fortuna Hills and Mesa del Sol. Gold 8 can flex off route to pick up or drop off customers up to 1.5 miles on either side of the published fixed route.

The existing service design provides direct (*i.e.*, a one-seat ride) to the campus, but requires a transfer to get to Downtown Yuma, and two transfers to reach many destinations in central Yuma. The results in long transit travel times that are not competitive with travel in a personal vehicle. Purely fixed route service leaves many residents and businesses beyond walking distance to a bus stop. This is reflected in low ridership on Orange 2 along E 24th & E 32nd Streets between Engler Avenue and Araby Road; for example, average weekday ridership (pre-pandemic) was three boardings and three alightings at 13 bus stop pairs on this segment. Similarly, Brown 3 service on 40th Street between S Fortuna Road and S Foothills Boulevard generated two boardings and one alighting at six eastbound and five westbound bus stops.

Gold 8 ridership from Wellton and Ligurta is limited both by its limited schedule and western terminus at the campus transfer point. The present schedule includes one eastbound and two westbound trips on weekdays with no midday service. Scheduled travel time from Wellton to the WAC/NAU/UA campus is 57 minutes; to DYTC 93 minutes; and to WYTH nearly two hours. Average weekday ridership (pre-pandemic) east of Foothills Branch Library to Wellton was three boardings and four alightings.

Yuma Proving Ground (YPG) is a US Army facility with 3,000 mostly civilian employees making it the largest employer in Yuma County. The main gate is located on the west side of US 95 approximately 16 miles north of the AWU/NAU/UA transfer hub. YPG already is a primary destination for YCAT vanpools. Community survey results suggest potential demand for service

to the YPG (based on comment received: Q5. The types of YCAT transit service improvements that I would like to see). Further research would be needed to assess the prospects for YCAT fixed route transit or flexible microtransit service, including the itineraries of the vanpools currently operating to YPG.

Service Redesign

A "local with express overlay" service concept is presented as an alternative to the existing YCAT route network covering eastern Yuma County. Key components of the redesign include:

1) Orange 2 Local

Perceived Benefits of Redesign

- A fresh product design may stimulate ridership by improving connectivity and reducing transit travel times.
- ✓ Direct (one-seat, no transfer) rides to more destinations.
- ✓ Expanded flex zone includes MCAS and Ocotillo subdivision.
- ✓ FLEX feeder service model improves fixed route operating speeds.

- Consolidate Orange 2 and Brown 3 into a common line operating between the Foothills Branch Library and WYTH via primarily E 32nd Street and the AWC/NAU/UA campus.
- Replace current Brown 3 route deviation option with on-demand FLEX feeder service demonstration (see below) at designated feeder points:
 - Foothills Branch Library
 - AWC/NAU/UA campus
 - Cielo Center Walmart on E 32nd street at S Avenue 8E
 - Yuma International Airport
- Cover Yuma Palms with Pacific Avenue local (see central Yuma redesign).

2) Gold 2X Express

- Rebrand existing Gold 8 and extend from AWC/NAU/UA campus to DYTC via I-8 and Redondo Center Drive.
- Replace deviation option west of Foothills Branch Library with FLEX feeder service at designated feeder points:
 - Foothills Branch Library
 - AWC/NAU/UA campus
 - Cielo Center Walmart on E 32nd street at S Avenue 8E
 - Redondo Center Drive and E 16th Street

3) FLEX Microtransit Feeder Demonstration

SRTP Community Survey Finding

Transit demand requested to MCAS Yuma and the Ocotillo subdivision bounded by E County 12th Street (north), Araby Road (east), E County 13th Street (south), and S Avenue 6E (west).

A pilot project to determine the viability of on-demand

"first-last mile" feeder service in an expanded coverage area would replace currently limitedcapacity deviation service operated by Brown 3 in the Fortuna Foothills / Mesa del Sol FLEX zone. The operating mode changes to an on-demand microtransit feeder connection within a 48-square mile zone bounded north-south by 24th and 32nd Streets, and east-west by Avenues 3E and 15E. Proposed FLEX zone boundaries are shown in Exhibit 7.6.

The FLEX service model assumes third-party operation by taxi and transportation network companies (TNC) operating in the region using sedans, SUVs and/or vans. On-demand vehicle hailing, and fare payment will occur primarily via a branded phone app to be developed under YCIPTA sponsorship. Customer requests for next-bus available service will be scheduled around YCAT fixed route schedules at key bus stops such as the Foothills Branch Library, WAC/NAU/UA campus, Cielo Center Walmart on E 32nd street at S Avenue 8E, and at the Yuma International Airport for MCAS feeder trips.

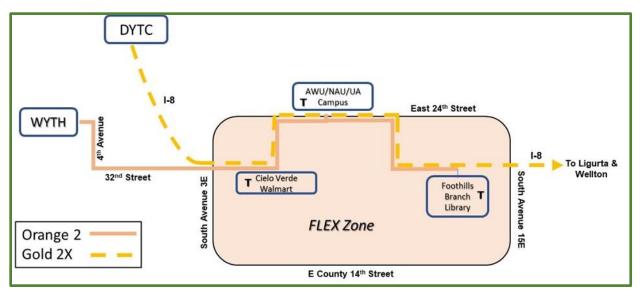


Exhibit 7.6. East County Redesign Concept

7.4 Cost Estimates and Total Revenue Vehicle Hours for Service Improvements

Exhibits 7.7 and 7.8 presents cost estimates of the proposed service improvements and the total revenue vehicle hours (RVH) by route and day of week, respectively.

Exhibit 7.7. Additional Cost of Proposed Service Improvements

Route	Description	Cost	Cost Assumptions
Targeted Improvements			
Orange 2	FLEX Zone Modification	\$0	No additional RVH required
Green 4A	Convert Catalina Loop from fixed route to FLEX deviation	\$0	No additional RVH required
Yellow 95	School Day Capacity Increase	\$29,563	2 hours x 180 days x \$82.12 per hour; assumes vehicle availability
Blue 5 / Turquoise 10	Schedule Coordination	\$0	No additional RVH required
Quechan Reservation Service Improvement	<u>ts</u>		
Blue 5 Improved Headway	to Andrade Port of Entry	\$0	No additional RVH required
Blue 5 FLEX Microtransit Feeder	Subsidize max 25 one-way trips up to \$5.00	\$38,375	25 trips x 307 operating days x \$5.00 avg subsidy per trip
Quechan PMoD	On demand shared ride taxi service direct on Reservation	\$153,500	50 trips x 307 operating days x \$10.00 avg subsidy per trip
Turquoise 10	Add Tuesday and Thursday service	\$49,272	6 RVH x 100 days x \$82.12 per hour
Central Yuma Route Restructuring			
4th Avenue Transit Corridor			
Reroute Purple 6	Between Avenue A to 4th Avenue	\$0	No additional RVH required
Add bus to Yellow 95 - Weekdays	DYTC to WYTH	\$249,316	12 hours x 253 weekdays x \$82.12 per RVH
Add bus to Yellow 95 Saturdays	DYTC to WYTH	\$34,162	8 hours x 52 Saturdays x \$82.12 per RVH
Complete Grid Network			
Reroute Orange 2	1 bus on hourly headway	\$0	No additional RVH required
Restructure Green 4/4A	2 buses on hourly headway	\$0	No additional RVH required
New Red 7	1 bus on hourly headway (Adds 1 bus)	\$283,478	12 RVH x 253 weekdays + 8 RVH x 52 Saturdays @ \$82.12 per RVH
US 95 South Corridor Service Integration	1		
Integrated Schedule	Reschedule Purple 6 and Yellow 95	\$0	No additional RVH required
Improve Cocopah branch headways	Adds 1 bus south of WYTH	\$262,677	11 RVH x 253 weekdays + 8 RVH x 52 Saturdays @ \$82.12 per RVH
Cocpah FLEX Deviation Capacity	Convert fixed route to deviation	\$0	No additional RVH required
Discontinue Silver 9	Replaced by Yellow 95 - Orange 2 connection at WYTH	-\$90,332	5.5 RVH x 200 days (M-Th) x \$82.12
East County Redesign			
Orange 2 Local	Foothils Branch Library to WYTH via Campus	\$0	Includes Brown 3 vehicle and RVH
Gold 2X Express	Redesign Gold 8	\$41,603	Adds 2 RVH x 253 weekdays x \$82.12 per RVH
FLEX Microtransit Feeder	Subsidize max 25 one-way trips up to \$5.00	\$76,750	50 trips x 307 operating days x \$5.00 avg subsidy per trip
	Subtotal, Additional Operating Cost	\$1,128,364	
Capital Improvements	WYTH transit center development	\$100,000	WYTH (\$100,000) & 10 bus stop locations x \$25,000
	DYTC Transit Center	TBD	
	4th Ave Corridor Bus Stops	\$250,000	10 locations x \$25,000 per location
	Subtotal, Additional Capital Cost	\$350,000	
	Total Operating and Capital Cost	\$1,478,364	

		Weekday			Saturday		Operating Days		Annual R	Annual Revenue Vehicle Hours (2021)	
Route	RVH	DH	түн	RVH	DH	түн	Weekday	Saturday	Weekday	Saturday	Total
Orange 2	15.7	2.0	17.7	6.1	0.0	6.1	253	52	3,972	317	4,289
Brown 3	8.6	0.6	9.2	3.9	0.9	4.8	253	52	2,176	203	2,379
Green 4	12.5	0.7	13.2	6.4	0.7	7.1	253	52	3,163	333	3,495
Green 4A	11.1	0.7	11.8				253		2,808		2,808
Blue 5	11.5	0.7	12.2	7.0	0.4	7.4	253	52	2,910	364	3,274
Purple 6	22.2	1.8	24.0	6.2	0.8	7.0	253	52	5,617	322	5,939
Red 7											
Gold 8	3.0	0.7	3.7				253		759		759
Silver 9	5.5	4.5	10.0				200		1,100		1,100
Turquoise 10	6.0	1.0	7.0				153		918		918
Yellow 95	46.0	5.9	51.9	25.0	4.5	29.5	253	52	11,638	1,300	12,938
Night CAT	3.0	0.7	3.7				200		600		600
Quechan Feeder											
Quechan PMoD											
East Side Feeder											
Total	145.1	19.3	164.4	54.6	7.3	61.9			35,660	2,839	38,499

8.0 FINANCIAL PLAN

This chapter provides a financial plan projected through FY 2025-26 supporting implementation of the recommended service plan, which is a phased five-year transition to redesign existing transit services. The system redesign encompasses initial targeted service improvements during the first two years of the SRTP (FY 2022-FY 2023) designed to increase capacity on already highly productive routes such as the Yellow 95, followed by several sector-based service redesign concepts for further consideration during the later years.

The purpose of developing a financial plan is twofold: it allows YCIPTA to determine how much service and how many of the SRTP recommendations can be funded in a constrained manner, and it provides YCIPTA with a forecast of the operating and capital funding needs necessary to support those transit services. All cost and revenue projections are provided in year of expenditure dollars.

This financial plan represents the adjustment of projected annual operating and capital costs into alignment with identified financial resources. Consequently, it is through the development of the SRTP's financial plan that transit agencies determine which service improvements can be realistically achieved and when those service improvements should be implemented. Revenue assumed is further categorized by federal, state, and local funding sources to further assess necessary project commitments, match percentages, and capital reserves.

Exhibit 8.1 presents YCIPTA's proposed capital project plan. Presented are a listing and description of capital projects and reference to funding source, presented by fiscal year. As presented, projects include vehicle replacement; development of the West Yuma Transit Hub (WYTH); development of the DYTC at the historic Hotel del Sol; and bus stop improvements.

Exhibit 8.2 presents YCIPTA's operations financial plan to FY 2026 including revenues and expenditures. The financial plan for transit operations and the capital program is prepared to ensure that there is sufficient funding for the proposed service, development, maintenance, and replacement of capital assets.

Following are summary descriptions of the funding sources and assumptions for the financial plan. The assumptions are conservative in recognition of shifts in general economic conditions that impact actual revenue generation and the competitiveness of discretionary transit grant programs. Funding sources had previously been identified and described in an earlier chapter. This chapter presents the financial plan tables and revenue strategies. The latter reflects transit's financial condition and meets performance standards.

8.1 Operating and Capital Expenditures

YCIPTA relies on a variety of funding sources to operate and sustain its public transit services to the community. Fares comprise approximately 8% of net operating costs. The net cost of operations is funded through a combination of local and federal grant subsidy programs (including pass-through grants from ADOT). Actual and projected transit operating revenues and expenses through FY 2026 are compiled in Exhibit 8.2.

Operating expenditures are inclusive of administration, purchased transportation, maintenance, and operations. The financial plan uses data derived from YCIPTA's FY 2019-20 YCIPTA budget

and the National Transit Database (NTD) reports as a baseline. Expenditures are forecasted to increase at 3.2% annually indexed to inflation and cost-of-living adjustments (COLA).

Capital expenditures encompass vehicle replacement, bus stop and shelter improvements, transit center development in West Yuma and at the historic Hotel del Sol in downtown Yuma. The financial plan uses FY 2019-20 budget data as a baseline as well as projected capital forecasts based on YCIPTA's fleet purchasing and capital improvement plans.

8.2 Local Transit Funding Sources

8.2.1 Fare Revenues

Fare revenues will continue to be an important revenue source that help support operations and meet performance measure mandates. Farebox revenues are composed of cash fares and multiday and ride passes. Discount fares and passes are sold to seniors age 65 and older, persons with disabilities, Medicare card holders, persons certified under the Americans with Disabilities Act of 1990 (ADA), and students ages 5 to 18 with student identification.

The National Transit Database (NTD) categorizes farebox revenues from three contract-operated service modes: demand-response, general public fixed route, and vanpools. YCIPTA does not receive vanpool revenue and is only an authorized reporter for the purposes of the NTD. Farebox revenues comprise 8% of YCIPTA's revenues.

The five-year service plan envisions the integration of alternative fare structures proposed under the On-Demand/Consumer Choice Feeder (microtransit model) and the Personal Mobility on Demand (PMoD) demonstration pilot. On-demand vehicle hailing, and fare payment will occur primarily via a branded phone app to be developed under YCIPTA sponsorship. YCIPTA's principal roles would be to subsidize a portion of the cost of the trip to ensure sustainability, and to monitor performance relative to service standards.

The FY 2019-20 YCIPTA budget provides base year data for the fare revenues. The financial plan projects a 3% annual growth rate in passenger fare revenues. Fare collection was suspended in response to the COVID-19 pandemic in March 2020 and has extended into FY 2021. YCIPTA announced the return to it full schedule on March 22, 2021. As the pandemic is brought under control, it is anticipated that fare collection would resume in FY 2022 and continue through FY 2026.

8.2.2 Advertising Revenue

Another source of transit revenue is through the sale of advertising space on transit vehicles and transit-related infrastructure. YCIPTA allows for advertising on the exterior and interior of its buses, the YCAT webpage, on the Wi-Fi homepage, inside the YCAT Rider's Guide and on transit bus shelters and benches throughout the YCAT service area. YCIPTA generally budgets \$16,000 in advertising revenue annually. After accounting for zero advertising revenues received or anticipated through FY 2023, the financial plan projects annual revenues to be half of what is normally budgeted from FY 2024 through FY 2026.

8.2.3 Direct Non-Operating Revenues

YCIPTA Member Fee Contributions: Membership of YCIPTA is composed of nine member agencies representing the County of Yuma, the Cities of Yuma, Somerton and San Luis, the Town of Wellton, Quechan Indian Tribe, and the Cocopah Indian Tribe. YCIPTA receives a total of \$516,739 annually in dues from member agencies and comprise 10% of revenues received. Member fee dues have remained consistent and the financial plan projects no increase in dues.

Agency	Funding	Percentage
Yuma County	\$ 154,960	29.99%
City of Yuma	\$ 200,000	38.70%
City of Somerton	\$ 29,919	5.79%
Town of Wellton	\$ 14,499	2.81%
City of San Luis	\$ 70,573	13.66%
Cocopah Indian Tribe	\$ 41,031	7.94%
Quechan Indian Tribe	\$ 5,757	1.11%
Total	\$ 516,739	100.00%

Contributions from Public Entities - In-Kind Support Revenues: YCIPTA receives local match contributions through Memorandums of Understanding implemented with Western Arizona Council of Governments (WACOG), Northern Arizona University - Yuma, Arizona Western College, PPEP Tech, AZTEC, Vista High School, Yuma Private Industry Council (YPIC), Talecris Plasma Resource/GRIFOLS and Imperial County Transportation Commission and additional in-kind support from Greyhound Lines, Inc, Quechan Indian Tribe, and the City of Yuma.

The Cocopah and Quechan Indian Tribes are member agencies of YCIPTA and as such contribute to the operations of the public transit system. In 2013, YCIPTA, in cooperation with the Quechan Indian Tribe and ICTC, entered into a Memorandum of Understanding (MOU) for YCIPTA to operate the YCAT's Turquoise Route 10, which operates three days per week between Yuma, Fort Yuma Indian Reservation, Winterhaven and El Centro, California. The MOU is reviewed and amended on an annual basis. The three entities meet quarterly to address and review service performance. Operating costs are fully allocated per revenue service hour. Contributions from public entities are summarized below based on data derived from the FY 2020 National Transit Database:

Agency	Funding	Percentage
Arizona Western College	\$100,080	21.55%
Northern Arizona University	\$5,000	1.08%
AZTEC High School	\$7,800	1.68%
YPIC	\$4,200	0.90%
Talecris Plasma Resource	\$2,500	0.54%
Vista High School	\$15,400	3.32%
PPEP Tech	\$15,000	3.23%
WACOG	\$8,750	1.88%
Yuma County Public Health	\$100	0.02%

Agency	Funding	Percentage
Cocopah Indian Tribe - Purple Route	\$153,082	32.96%
Quechan Indian Tribe - Blue/Turquoise Routes	\$152,504	32.84%
Total	\$464,416	100.00%

Source: FY 2020 National Transit Database – F-10

Greyhound Ticket Commissions: YCIPTA also sells Greyhound tickets to over 3,400 destinations throughout the United States, Canada, and Mexico. Tickets can be purchased at the YCAT Bus Facility, 2715 East 14th Street, Yuma. In addition, YCAT accepts Greyhound tickets on board YCAT routes to the ultimate city or town shown on the ticket based on routes that connects with the Greyhound bus stop located at 1275 Castle Dome Avenue in Yuma with no additional fare required. Commissions on tickets sales averaged \$24,596 annually based on a four-year average (FY 2016-FY 2019).

8.3 Federal Revenue Sources

The Federal Transit Administration (FTA) provides financial and technical assistance to local public transit systems. Since 1964, FTA has partnered with state and local governments to create and enhance public transportation systems, investing more than \$11 billion annually to support and expand public transit services. The FTA provides annual formula grants to transit agencies nationwide as well as discretionary funding in competitive processes. The financial plan shows funding from three FTA programs. Most of the federal funding will be applied towards operating expenditures.

The most recent development concerning the provision of federal transportation funding support has been the passage of The Fixing America's Surface Transportation Act (FAST Act), signed into law by President Obama on December 4, 2015. The FAST Act is the first law enacted in more than a decade that provides long-term funding certainty for transportation. In FY 2016, the FTA had a funding allocation of \$11,789 billion, which it disperses to states and other recipients through a combination of formula and discretionary grants. Retroactively effective on October 1, 2015, the FAST Act authorizes transit program funding for five years through September 30, 2020. On September 22, 2020, the United States House of Representatives passed its Continuing Resolution, which included a one-year extension of the FAST Act. The Continuing Resolution was signed into law by President Trump on October 1, 2020.

YCIPTA receives pass-through funding from the Multimodal Planning Division (MPD) of the Arizona Department of Transportation (ADOT), which administers formula grants for the Coordinated Mobility Program under FTA Section 5310 and the Rural Public Transit Program under FTA Section 5311 Program. ADOT pass-through funding comprises approximately 25% of YCIPTA's funding based on the average receipts.

On March 27, 2020, President Trump signed the Coronavirus Aid, Relief, and Economic Security (CARES) Act into law. The CARES Act provides emergency assistance and health care response for individuals, families and businesses affected by the COVID-19 pandemic and provide emergency appropriations to support Executive Branch agency operations during the COVID-19 pandemic.

Under the CARES Act, FTA is allocating \$25 billion to recipients of urbanized area and rural area formula funds, with \$22.7 billion allocated to large and small urban areas and \$2.2 billion allocated to rural areas. Funding will be provided at a 100% federal share, with no local match required, and will be available to support capital, operating, and other expenses generally eligible under those programs to prevent, prepare for, and respond to COVID-19.

Operating expenses incurred beginning on January 20, 2020 for all rural and urban recipients, even those in large urban areas, are also eligible, including operating expenses to maintain transit services as well as paying for administrative leave for transit personnel due to reduced operations during an emergency.

During the first round of CARES Act funding, under the amounts apportioned to State Governors for Urbanized Areas 50,000 to 199,999 in Population, the Yuma region was apportioned \$8.1 million. The funding received is based off a formula that FTA uses for regular FTA Section 5307 apportionments. In addition, YCIPTA was awarded \$1.92 million in FTA Section 5311 formula grant funding for rural areas through ADOT as part of the CARES Act.

CARES Act funding has been allocated to cover operating expenses. After discussions with the FTA regarding capital expenses, YCIPTA received authorization to submit an amendment to reallocate a portion of its CARES Act funding to cover capital expenses. The purchase of eight replacement vehicles under this arrangement would not require the standard 20% local match.

Two additional rounds of Federal stimulus funding were enacted during the fourth quarter of 2020 and the first quarter of 2021. The Coronavirus Response and Relief Supplemental Appropriations Act of 2021 (CRRSAA) was signed by President Trump on December 27, 2020 and included \$14 billion in federal funding allocations to public transit systems. YCIPTA and hundreds of other small urban and rural providers did not receive any of the \$14 billion funds appropriated under CRRSAA. Only 39 of the nation's 320 small-urbanized areas (population between 50,000-200,000) received CRRSAA funding.

The latest round of federal COVID assistance was passed by both houses of Congress as the American Rescue Plan Act of 2021 (ARP) in March 2021. On March 11, 2021, President Biden signed the ARP Act into law. The ARP provides \$30.46 billion administered by the FTA to transit. The relief funds being distributed at 100% federal share included \$26.1 billion allocated under the FTA Section 5307 urbanized formula program; \$317.2 million under the FTA Section 5311 rural area and tribal government programs; \$1.675 billion under the FTA Section 5309 Capital Investment Grants program; and \$50 million under the FTA Section 5310 program.

ARP transportation funds allocated through ADOT are estimated at \$421 million. FTA mass transit grants are available until September 30, 2024. Based on the Arizona State Legislature analysis, YCIPTA stands to receive approximately \$500,000 in ARP funding through ADOT under the FTA Section 5307 urbanized formula program.

8.3.1 FTA Section 5307 Urbanized Area Formula Funding Program

The Urbanized Area Formula Funding Program makes federal resources available to urbanized areas for transit capital and operating assistance, and for transportation planning and related planning in urbanized areas. An urbanized area is a Census-designated area with a population of 50,000 or more as designated by the US Department of Commerce, Bureau of the Census.

Because YCIPTA operates in a small urbanized area between 50,000 and 200,000 people, the Authority has used these funds for both operating and capital expenditures. FTA Section 5307 operating funds comprise one-third of revenues. The initial large increase in FY 2021 FTA Section 5307 funding is attributed to the CARES Act allowing a 100% federal share. FTA Section 5307 revenues fund transit services within the Yuma Urbanized Area. The financial plan projects consistent FTA Section 5307 revenues from FY 2022 through FY 2026 based on the pre-pandemic allocations.

8.3.2 Surface Transportation Block Grant (STBG) Program

The STBG program is the largest potential source of flexible funds. It can be used for a broad array of highway purposes, and flexibly used for major capital purposes such as bus procurement. STBG Capital funds comprise 3% of revenues.

8.3.3 FTA Section 5310 Enhanced Mobility for Seniors and Individuals with Disabilities

The program supports transportation services planned, designed, and carried out to meet the special transportation needs of seniors and individuals with disabilities. FTA Section 5310 funds received by YCIPTA are used for travel training.

The FTA Section 5310 program moved to a two-year application cycle beginning in 2019. Applicants are required to apply for both years in the same application. The financial plan projects continued FTA Section 5310 support toward mobility management activities.

8.3.4 FTA Section 5311 Rural Area Formula Funding Program

The Rural Area Formula Funding Program provides capital, planning, and operating assistance to states and federally recognized Indian tribes to support public transportation in rural areas with populations less than 50,000. YCIPTA utilizes FTA Section 5311 funding to operate all transit routes outside the Yuma urbanized area. The Job Access and Reverse Commute (JARC) program has been merged into the Section 5311 program. Projects formerly eligible under the JARC program are eligible under the Section 5311 program.

Revenue from the sale of advertising and concessions may be used as local match. Recipients may now use up to 20% of their FTA Section 5311 allocation (previously 10%) for the operation of paratransit services, provided certain conditions are met. YCIPTA submits an annual Program of Projects for its FTA Section 5311 allocation, which it uses for operations and capital procurement. FTA Section 5311 funding approximately 24% of YCIPTA's revenues.

The initial large increase in FY 2021 FTA Section 5311 funding is attributed to the CARES Act allowing a 100% federal share. FTA Section 5311 revenues fund services outside of the Yuma Urbanized Area. The financial plan projects stable but lower FTA Section 5311 allocations from FY 2022 through FY 2026.

8.4 Transportation Management Area Designation Implications

A Transportation Management Area (TMA) is designated by the U.S. Secretary of Transportation for an urbanized area that has reached a population threshold of 200,000 or greater. The Yuma Metropolitan Planning Organization (YMPO) was established in 1983 based on the 1980 U.S. Census data, which designated Yuma region as an urbanized area as the population reached 50,000. The development of this SRTP coincides with the 2020 U.S. Census count. Based on the

2010 Census data, the city of Yuma had a population of 93,064 and the Yuma Metropolitan Statistical Area (MSA), which encompasses Yuma County, had a population of 195,751. The Yuma MSA is characterized by a large retired and seasonal population as well as an influx of year-round residents.

There are presently two TMAs in Arizona: Maricopa Association of Governments (MAG) and the Pima Association of Governments (PAG). MAG operates in the Phoenix Metropolitan Area and PAG operates in the Tucson Metropolitan Area. Although the release of the 2020 U.S. Census data is pending as of this analysis, it is plausible that the Yuma MSA could exceed the 200,000 threshold and become a designated TMA within the next two to three years. Once that occurs, an agreement between Arizona's governor and the cities and towns within the Yuma MSA would be made. TMAs are governed by boards that serve as policy committees composed of representatives from state and local governments, tribal governments (Cocopah and Quechan Tribes), regional planning agencies, business groups and public transit operators (YCIPTA) as defined in the TMA organization's bylaws.

A TMA designation would allow YMPO to receive its funding either from the federal government or through ADOT that would include State Planning and Research (SPR) and Surface Transportation Block Grant (STBG) program funds. Some programs may not require YMPO to go through ADOT for funding, thus enabling YMPO to apply directly to the federal government. In addition, as a TMA, the Yuma MSA would have a *dedicated allocation* of federal formula funding providing far more predictability to the YMPO in being able to count on receiving those funds than MPOs in non-TMAs. Planning would also be an eligible activity under the STBG and FTA Section 5307 programs.

Each MPO, including the TMA, signs a Grant Agreement with ADOT that outlines annual responsibilities outlined in the Unified Planning Work Program (UPWP). In addition to the UPWP, a TMA designation would require YMPO to produce the following planning documents:

- Metropolitan Transportation Plan
- Transportation Improvement Program (TIP)
- Public Participation Plan
- Title VI Plan
- Regional Coordination Plan
- Air Quality Plan (only for non-attainment areas)
- Congestion Management Process

YMPO already produces most of the aforementioned documents such as the TIP, Title VI Plan, Regional Coordination Plan, and a Long-Range Transportation Plan. In addition, YMPO would be subject to a Certification Review every four years. The purpose of the Review is to evaluate the TMA's transportation planning process for compliance with the Federal requirements of 23 USC 134(k)(5) and 49 USC 5303(k)(5). The Federal Highway Administration (FHWA) Divisions and the FTA must jointly develop a report of findings and submit a transmittal letter documenting the final certification decision as to whether the YMPO is fully meeting the requirements. This certification determination is the basis for providing ongoing allocations of federal funds.

8.5 Conclusion

Over the next five years, YCIPTA expects modest expansion and restructuring of the service offered through further frequency increases on core routes and flex options in other parts of the service area. All expansions will be associated with changes to the funding sources that will support such sustained growth.

For capital expenditures, YCIPTA will remain focused on keeping its fleet right sized and in a state of good repair. Major capital investments will focus on vehicle procurement for both the revenue and support fleet as well as expand passenger amenities directly associated with the preferred service plan implementation. Reliance on Federal revenue and the recent COVID-19 stimulus will remain for capital investment in the short-term, along with Federal participation at the current rates at a minimum.

Project Name	Project Description	FY 2020-21	FY 2021-22	FY 2022-23	FY 2023-24	FY 2024-25	FY 2025-26	Total	Federal	Local
Vehicle Replacement	Replace Vehicles #126, #129 & #130 (Chevy C5500); #137, #138, & #149 (1997 New Flyer); #142 & #144 (Freightliner - Trolley)	\$3,950,000	\$0	\$0	\$0	\$0	\$0	\$3,950,000	\$3,160,000	\$790,000
Vehicle Replacement	Replace Vehicles #150, #151, #152 & #153 (2016 ARBOC)	\$0	\$0	\$1,320,000	\$0	\$0	\$0	\$1,320,000	\$1,056,000	\$264,000
Vehicle Replacement	Replace Vehicle #302 (2020 Ford E350 Starcraft)	\$0	\$0	\$0	\$0	\$0	\$70,000	\$70,000	\$56,000	\$14,000
Vehicle Replacement	Replace Vehicle #303 (2020 Ford E350 Starcraft)	\$0	\$0	\$0	\$0	\$0	\$70,000	\$70,000	\$56,000	\$14,000
Vehicle Replacement	Replace Vehicles #350 & #351 (2020 Ford E350 Starcraft)	\$0	\$0	\$0	\$0	\$0	\$180,000	\$180,000	\$144,000	\$36,000
Total Vehicle Re	eplacement	\$3,950,000	\$0	\$1,320,000	\$0	\$0	\$320,000	\$5,590,000	\$4,472,000	\$1,118,000
Support Vehicle Replacement	Replace Vehicles #146, #147, & #148 - 2015 Dodge Vans & 2014 Braun	\$0	\$150,000	\$0	\$0	\$0	\$0	\$150,000	\$120,000	\$30,000
Support Vehicle Replacement	Replace Vehicles #133, #134 & #135 - 2013 Ford Focus	\$0	\$54,000	\$0	\$0	\$0	\$0	\$54,000	\$43,200	\$10,800
Support Vehicle Replacement	Replace Shop Service Truck #1100 - 2019 Ford F250	\$0	\$0	\$0	\$0	\$0	\$45,000	\$45,000	\$36,000	\$9,000
Support Vehicle Replacement	Replace Pick Up Trucks #1101 & #1102 - 2019 Ford F250	\$0	\$0	\$0	\$0	\$0	\$60,000	\$60,000	\$48,000	\$12,000

Exhibit 8.1: Capital Project Plan – FY 2020–21 through FY 2025–26

¹²² 170

Project Name	Project Description	FY 2020-21	FY 2021-22	FY 2022-23	FY 2023-24	FY 2024-25	FY 2025-26	Total	Federal	Local
Total Support V	ehicle Replacement	\$0	\$204,000	\$0	\$0	\$0	\$105,000	\$309,000	\$127,200	\$31,800
Multi-Modal Transportation Center	Hotel Del Sol	\$1,183,965	\$1,183,965	\$0	\$0	\$0	\$0	\$2,367,930	\$1,894,344	\$473,586
Bus Stop Improvements	Bus Shelters	\$243,471	\$0	\$0	\$0	\$0	\$0	\$243,471	\$194,777	\$48,694
West Yuma Transit Hub Improvements	Preferred Service Plan Improvement	\$0	\$0	\$0	\$0	\$100,000	\$0	\$100,000	\$80,000	\$20,000
Bus Stop Improvements	Preferred Service Plan Improvement: 10 bus shelters/bus stop amenities @ 25K	\$0	\$0	\$250,000	\$0	\$0	\$0	\$250,000	\$200,000	\$50,000
Total Infrastruct	ture Investments	\$1,427,436	\$1,183,965	\$250,000	\$0	\$100,000	\$0	\$2,961,401	\$2,369,121	\$592,280

Revenues	FY 2019-20	FY 2020-21	FY 2021-22	FY 2022-23	FY 2023-24	FY 2024-25	FY 2025-26
YCAT Fixed Route Fares	\$325,094	\$0	\$334,847	\$344,892	\$355,239	\$365,896	\$376,873
YCAT On Call Fares	\$1,094	\$0	\$1,127	\$1,161	\$1,195	\$1,231	\$1,268
Advertising Revenue	\$189	\$0	\$0	\$0	\$8,000	\$8,000	\$8,000
Greyhound Ticket Commissions	\$7,940	\$26,400	\$27,192	\$28,008	\$28,848	\$29,713	\$30,605
Interest	\$3,231	\$1,200	\$1,236	\$1,273	\$1,311	\$1,351	\$1,391
Miscellaneous Revenues	\$2,408	\$2,000	\$2,000	\$2,000	\$2,000	\$2,000	\$2,000
Member Agency Dues	\$516,739	\$516,739	\$516,739	\$516,739	\$516,739	\$516,739	\$516,739
Local Public Entity Contributions	\$557,628	\$715,995	\$702,757	\$702,757	\$702,757	\$702,757	\$702,757
FTA Section 5310 (ADOT Pass-Thru)	\$25,000	\$21,798	\$25,000	\$25,000	\$25,000	\$25,000	\$25,000
FTA Section 5311 (ADOT Pass-Thru)	\$1,157,552	\$1,880,736	\$1,500,000	\$1,500,000	\$1,500,000	\$1,500,000	\$1,500,000
FTA Section 5307 (Including Federal Stimulus)	\$6,046,633	\$11,363,548	\$3,200,000	\$2,700,000	\$2,700,000	\$2,700,000	\$2,700,000
Surface Transportation Block Grant (STBG) Capital	\$150,519	\$149,980	\$150,000	\$150,000	\$150,000	\$150,000	\$150,000
Total Revenues	\$8,794,027	\$14,678,396	\$6,460,898	\$5,971,830	\$5,991,090	\$6,002,688	\$6,014,633
		ſ					
Expenditures							
YCIPTA Salaries & Wages	\$340,592	\$380,780	\$392,965	\$405,540	\$418,517	\$431,910	\$445,731
Fringe Benefits	\$110,657	\$144,135	\$148,747	\$153,507	\$158,419	\$163,489	\$168,721
ADA Paratransit	\$117,081	\$145 <i>,</i> 836	\$136,600	\$140,698	\$144,919	\$149,267	\$153,745
Accounting & Audit	\$0	\$38,000	\$39,216	\$40,471	\$41,766	\$43,102	\$44,482
Vanpool Subsidy	\$125,294	\$126,000	\$130,032	\$134,193	\$138,487	\$142,919	\$147,492
Advertising	\$53,797	\$80,000	\$82 <i>,</i> 560	\$85,202	\$87,928	\$90,742	\$93 <i>,</i> 646
Legal Services	\$19,309	\$36,000	\$37,152	\$38,341	\$39,568	\$40,834	\$42,141
Cash Handling/Payroll Processing	\$12,037	\$24,000	\$24,768	\$25,561	\$26,379	\$27,223	\$28,094
IT Support/Web Development	\$47,727	\$36,000	\$37,152	\$38,341	\$39,568	\$40,834	\$42,141
Temporary Help	\$2,441	\$3,000	\$3,096	\$3,195	\$3,297	\$3,403	\$3,512
Purchased Transportation (Contractor)	\$3,075,390	\$3,307,396	\$3,363,735	\$3,471,375	\$3,582,459	\$3,697,097	\$3,815,404

Exhibit 8.2: Operations Financial Plan – FY 2019–20 through FY 2025–26

Expenditures	FY 2019-20	FY 2020-21	FY 2021-22	FY 2022-23	FY 2023-24	FY 2024-25	FY 2025-26
Contract Costs (Solutions for Transit)	\$35,985	\$100,000	\$103,200	\$106,502	\$109,910	\$113,428	\$117,057
Equipment Maintenance	\$3,035	\$20,000	\$20,640	\$21,300	\$21,982	\$22,686	\$23,411
Office Equipment Repair	\$845	\$3,000	\$3,096	\$3,195	\$3,297	\$3,403	\$3,512
Vehicle Maintenance	\$65,195	\$231,747	\$239,163	\$246,816	\$254,714	\$262,865	\$271,277
Building Maintenance	\$19,859	\$12,000	\$12,384	\$12,780	\$13,189	\$13,611	\$14,047
Communications/Radio Service	\$121,937	\$130,000	\$134,160	\$138,453	\$142,884	\$147,456	\$152,174
Grounds Keeping/Pest Control	\$718	\$1,500	\$1,548	\$1,598	\$1,649	\$1,701	\$1,756
Software Updates/Maintenance	\$33,260	\$55,000	\$56,760	\$58,576	\$60,451	\$62,385	\$64,382
Bus Cleaning Services	\$0	\$72,000	\$74,304	\$76,682	\$79,136	\$81,668	\$84,281
Security Services	\$669	\$1,000	\$1,032	\$1,065	\$1,099	\$1,134	\$1,171
Fuel, Oil & Lubricants	\$338,790	\$460,000	\$474,720	\$489,911	\$505 <i>,</i> 588	\$521,767	\$538,464
Office Supplies	\$9,775	\$20,000	\$20,640	\$21,300	\$21,982	\$22,686	\$23,411
Postage	\$1,219	\$1,500	\$1,548	\$1,598	\$1,649	\$1,701	\$1,756
Printing	\$19,256	\$30,000	\$30,960	\$31,951	\$32,973	\$34,028	\$35,117
Miscellaneous Materials & Supplies	\$13,770	\$130,000	\$133,900	\$137,917	\$142,055	\$146,316	\$150,706
Utilities	\$18,704	\$26,500	\$27,348	\$28,223	\$29,126	\$30,058	\$31,020
Casualty & Liability Insurance	\$9,670	\$12,000	\$12,384	\$12,780	\$13,189	\$13,611	\$14,047
Miscellaneous Expenses	\$115,312	\$160,097	\$165,220	\$170,507	\$175 <i>,</i> 963	\$181,594	\$187,405
Leases & Rentals	\$50,400	\$50,400	\$52,013	\$53,677	\$55,395	\$57,168	\$58,997
Total Operations	\$4,762,724	\$5,837,891	\$5,961,043	\$6,151,255	\$6,347,538	\$6,550,086	\$6,759,097
Multi-Modal Transit Center (Hotel Del Sol)	\$132,463	\$1,183,965	\$1,183,965	\$0	\$0	\$0	\$0
West Yuma Transit Hub Improvements	\$0	\$0	\$0	\$0	\$0	\$100,000	\$0
Bus Stop Improvements	\$0	\$243,471	\$0	\$250,000	\$0	\$0	\$0
Support Vehicle Replacement	\$0	\$0	\$204,000	\$0	\$0	\$0	\$105,000
Vehicle Replacement	\$1,500,000	\$3,950,000	\$0	\$1,320,000	\$0	\$0	\$320,000
Total Capital	\$1,632,463	\$5,377,436	\$1,387,965	\$1,570,000	\$0	\$100,000	\$425,000
Total Expenditures	\$6,395,187	\$11,215,327	\$7,349,008	\$7,721,255	\$6,347,538	\$6,650,086	\$7,184,097
Balance: Revenues minus Expenditures	\$2,398,840	\$3,463,069	-\$888,110	-\$1,749,426	-\$356,449	-\$647,398	-\$1,169,464

9.0 Technology

Technologies specific to public transportation are changing the way people interact with transit service, as well as increasing the efficiency of providing that service for public transportation agencies.

This chapter presents a discussion of salient transit technologies as a primer for future possibilities for YCIPTA. Such possibilities may be considered with

the context of YCIPTA's current successful deployments of the following three key technology enhancements:

- New <u>fare collection system</u>. An automated fare collection (AFC) system, in YCIPTA's case automatically counts the cash and/or coin fares deposited. All YCAT buses feature new GFI Genfare Fastfare fareboxes.
- 2. <u>Automated passenger counter</u> (APC) is an electronic device installed on YCIPTA buses which records boarding and alighting data. Combined with automatic vehicle location capabilities (a means for automatically determining and transmitting the geographic location of a vehicle), APC technology can improve the accuracy and reliability of tracking transit ridership over traditional methods of manual accounting by drivers or estimation through random surveying.
- 3. YCAT is now <u>NextBus enabled</u> (*catTRAX System*) NextBus is a public transit vehicle tracking system which uses global positioning satellite information to predict when the next vehicle will arrive at any given transit

stop, which attempts to reduce wait times and reliance on schedules.

Customers can find out when their next bus will come by texting or calling YCIPTA and entering and providing the bus stop number.

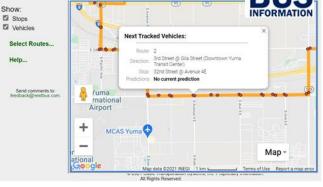
The following commentary on select technologies is presented under the following broad categories:

- Trip planning and passenger communications
- Multi-modal trip planning
- Electronic ticketing and fare collection systems
- Operations and fleet management

Trip Planning and Passenger Communications: A major hurdle for many potential public transportation riders is access to easy-to-understand bus schedules and routes. Technologies to address this challenge are proliferating rapidly and are ever more available on mobile devices.







Websites with scheduling information allow passengers to plan a trip, reduce wait times, and coordinate transfers. An ever-increasing number of people have access to the internet and are using it to get directions and other transportation information. Smart phones are quickly outpacing traditional computers for activities such as directions, and studies have reported that smart phone usage in the United States is higher among populations who are minorities than other groups. In addition, conventional public transportation timetables and maps can be confusing to many riders. As a result, it is important that public transportation schedule and geographic information be user-friendly and easy to navigate – even for those with limited reading ability or English language proficiency. GTFS (General Transit Feed Specification which defines a common format for public transportation schedules and associated geographic information) enables this type of information to be provided by Google Maps or other third party mapping applications. YCIPTA makes transit stop and schedule data available in the General Transit Feed Specification (GTFS) format, subject to the YCIPTA Transit Feed License Agreement.

Real-time Travel Information: Providing real-time information on mobile devices allows customers throughout the public transportation network to conveniently plan their trip, reduce wait times, and improve transfers. Real time information requires transit vehicles to be outfitted with GPS automatic vehicle location (AVL). GTFS real-time is an open source feed specification that allows public transportation agencies to provide application developers with real-time updates about their fleet. To be included in Google Maps or other mapping applications, arrival predictions and service advisories would need to be published using GTFS-real-time format.

Multimodal Trip Planning: Most public transportation trips begin or end with another mode – and increasingly, millennials and others want to consider multiple transportation options. The ability to include other modes, such as bike share and TNCs in trip planning software, represents a major opportunity. There is as yet no comprehensive app that includes all modes, although more limited versions exist. One of the barriers to comprehensive multimodal journey planners is the lack of standardized data format for all modes.

Demand Responsive (Flex and OnCall) Transit: Demand responsive transit services (DRT) can be difficult to use due to the need to schedule trips in advance. Several public transportation agencies are planning projects to allow DRT services described in GTFS-flex to be included in their OpenTripPlanner. In addition, web-portal access for trip booking, cancellations, confirmations, vehicle arrival, etc. will further enhance the customer experience and reduce the administrative burden on dispatch staff.

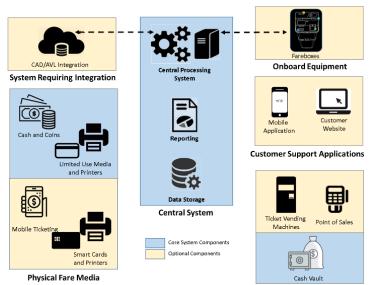
Electronic Ticketing and Fare Collection Systems: The inconvenience of purchasing tickets or lack of understanding of fares can be a barrier to public transportation use.

A major industry trend over the past decade has been implementing smartcard fare collection systems, also known as Automated Fare Collection (AFC) systems. Two fundamental architectures for how AFC systems operate are: "card-based" and "account-based". In card-based systems, user and account information are stored on the smartcard. In account-based systems, the card serves as an account identifier and the account information is stored at a back office. Open Payment, which leverages an account-based architecture, allows using bankcards issued by financial institutions as a means for payment. There is also a trend to allow NFC (Near Field Communication) -enabled smartphones to act as fare media for transactions, allowing

customers to pay with their smart phone. However, given the limited penetration of NFC-enabled smartphones, agencies still accept barcodes as mobile tickets.

Regardless of the system architecture, AFC systems enable functionality that is attractive to customers and that simplifies data reconciliation and financial operations. Customers may purchase fare media online or over the telephone and have it added directly to their smartcard. This reduces costs associated with printing fare media and dealing with cash transactions,

from home.



while allowing customers to buy passes Example

Customer Support Applications

Example of a Typical Fare Collection System Architecture

AFC systems constitute a key element in transit technology deployments. They streamline agency fare collection business processes and greatly reduce operating costs. Major vendors of fare collection systems include Cubic, Delerrok, SPX-Genfare, Scheidt and Bachmann, Trapeze, Vix Technology, and Conduent. There is a bigger pool of vendors providing mobile payment solutions and include Masabi, Bytemark, Token Transit, Passport and Moovel.

Electronic payment systems, while offering numerous customer and agency benefits, have also raised equity concerns, including the lack of a smart phone, a bank account, or difficulty in understanding new systems for certain riders. Mitigation measures include maintaining the ability to purchase paper tickets and receive paper transfers at no added cost.

Operations and Fleet Management: Implementation of automated vehicle location (AVL) and computer aided dispatch (CAD) systems can improve public transportation system reliability, coordinate transfers and reduce passenger wait times. Data from AVL/CAD systems and automatic passenger counter systems and other technologies can assist in the planning of new and modified public transportation services. In-vehicle self-diagnostic equipment can automatically alert maintenance personnel of potential problems.

Automated Vehicle Locators/Computer Aided Dispatch Automatic vehicle location (AVL) and computer aided dispatch (CAD) systems facilitate the management of public transportation operations, providing up-to-date information on vehicle locations to assist transit dispatchers as well as inform travelers of bus status. AVL, combined with dispatching and reservation technologies, facilitates the implementation of flexible public transportation routing and scheduling. Many agencies have implemented these types of systems and also use the information they provide in route planning.

The cost of demand-responsive operational software and computer-aided dispatching systems can range from \$10,000 to greater than \$50,000 per deployment. Low-end systems can facilitate scheduling, accounting, and report generation activities. Higher-end systems provide more

advanced transit demand management features including automated passenger registration, real-time trip scheduling, communications with digital mobile messaging systems, and data exchange with GIS and AVL fleet management systems.

Appendix A: Community Survey Instrument



Enter for Your Chance to Win a Valuable Gift Certificate

YCAT Transit Survey

We Need Your Input!

Yuma County Area Transit (YCAT) is conducting a *Short-Range Transit Plan* to define the future of transit in our community. This survey is one way for residents who may or may not use the bus to provide input about the system. We want to know your thoughts on transit services and areas for improvement that may be important to you and our community.

For additional information on YCAT services please visit <u>https://www.ycipta.org</u> or call 928-783-2235. Title VI and Limited English Proficiency Information is available at <u>https://www.ycipta.org/title-vi.html</u>.

We understand that in this COVID-19 environment of sheltering at home and social distancing that your use of transit and/or travel patterns may not be representative of your 'normal' travel. In responding to this survey, please think about how you traveled and/or your use of YCAT transit services back in January or February of this year.

What you have to say is important in helping to make improvements and plan for the future. Thank you for your participation.

PLEASE TELL US ABOUT YOUR USE OF TRANSIT AND YOUR TRAVEL PATTERNS.

1. What is the Zip Code of your residence? \Box

2. What type of transportation do you or other members of your household use in a typical week and for what purpose? Please check all that apply.

			Social /		Doctor /	School/	
		Work	Recreational	Shopping	Medical	Education	Other
a.	Personal vehicle (as Driver or Passenger)						
b.	YCAT Fixed Route Bus Service						
C.	YCAT On-Call Service						
d.	YCAT Vanpool						
e.	YCAT NightCAT Service						
f.	Regular Taxi or Ride Share Service (i.e. Uber, Lyft, etc.)						
g.	Bicycle						
h.	Walk						
i.	Other (specify)						

3. a) If you now use YCAT bus service or have used it in the past, we want to know what you think of the transit service: (If you have never used YCAT transit bus service, please go to Question 4).

	Almost always	Often	Unsure	Not very often	Almost never
a. Service is convenient and easy to use					
b. The travel times are reasonable					
c. I feel safe on the transit service					
d. Transit information is readily available					
e. Transit arrives on schedule (is punctual)					
f. Transit fares are reasonable					
g. Transfers are convenient					
h. Overall, I am satisfied with the transit service					



3.b) How do you typically le	ocate informatio	on about YCAT	transit servio	es?				
Transit Customer Service	e 🗌 Website	E Faceboo	ok 🗌 Ride	rs Guide 🗌	From the dri	ver		
At the bus stop	Other (specify)							
4. If you do <u>NOT</u> use YCAT	transit service	, why not? (Plea	ase check <u>all</u>	that apply)				
Infrequent service		☐ I don't know what bus to take			☐ I would not feel safe and secure on			
It doesn't go close enough travel to and from		3us routes aren't enough	public transit or waiting for transit Other (please state)					
It is too expensive		ransit doesn't op						
It takes too long to travel by		hours of the day or the days of week that I want to			I would not take transit under any circumstances			
Buses are too crowded		travel. Specify_						
5. The types of YCAT trans apply)	it service impro	vements that I v	vould like to	see: (Please	check all th	at		
Better information on how to use transit			☐ More s	helters or ber	nches at bus	stops		
Extended weekend service. Specify			E Fewer	transfers requ	uired			
Later weeknight service. Specify			🗌 A mobi	A mobile phone app for real-time information				
Earlier weekday morning service			There was WIFI/wireless Internet access on the buse					
On-demand ride hailing service (concept of subsidized, shared-ride sedan or van service requested through a Smart phone or tablet app)			bus Improved bus service to - specify location(s)					
More bus stops	Other (Other (please state)						
More frequent bus service				,				
6. Please indicate how likel Question 5 above were a		vould use YCA	transit if the	e improveme	nts you note	əd in		
Based on the improvements noted in Q.5- above	Would Certainly Use	Would Likely Use	Might Use	Not Very Likely Use	Would Never Use	Would Not Make a Difference		
IN THIS SECTION PLEASE 7.a) How many people live 8. Which of the following ca Under \$20,000 \$2 9. Which of the following ag Under 18	in your househ ategories best n 1-\$34,000 ge categories m	old? natches your ar \$35-\$50,000 atches <u>your</u> ag	7. b) Ho nual <u>househ</u>] over \$50,0	w many cars told income? 00	/vehicles? _	nswer		

180



COMMENTS:

OPTIONAL

Enter for Your Chance to Win a Valuable Gift Certificate from Local Shops & Restaurants

Name: _____

Email: _____

Phone: _____

Appendix B: Consultation/Engagement Meeting Notes and Presentation Material

Public Outreach – Focus Group Meeting #1

Tuesday, August 18, 2020 @ 9:00 a.m.

Microsoft Teams

Participants:

- Dr. Michael Sabath, Associate Vice President & Campus Executive Officer Northern Arizona University (NAU), Yuma campus
- Susanna Zambrano, Associate Dean for South County Services Arizona Western College (AWC)

Staff:

• Shelly Kreger, Transit Director – YCIPTA

Consultant Team:

- Steve Wilks, IBI Group
- Rick Williams, Michael Baker International

Comments:

- South County routes are the busiest look at expansion in order to provide better access in the community.
- Be more aggressive at outreach. There are still a number of households without Internet access.
- Newer YCAT are very clean. Air conditioning issues during the summer. Ensure that the ride is comfortable.
- The Silver Route goes to the Yuma AWC campus. Need better connectivity to other campuses as well as to major retail centers such as Walmart.
- Eliminate the fear of using transit. Come up with more unique way of marketing and communication. Use images and videos.
- High demand on the Yellow Route (95) to/from San Luis and Somerton.
- A segment of the community sees the value of technology. Students would benefit from using a transit app.
- A step-by-step transit tutorial is needed.
- NAU students come from South County.
- The Yellow Route (95) is very important.
- San Luis is one the fastest growing cities in Arizona.
- The Chamber of Commerce is interested in connecting the Marine Corps Air Station (MCAS) Yuma to downtown. Young military personnel need outlet beyond the MCAS. Mental health issues due to social isolation.

Address parking challenges:

- Parking constraints at the South County school campuses in San Luis and Somerton
- Overflow parking at local high school and middle school campuses.

Online learning impacts due to COVID-19 quarantine measures:

- In-person instruction works better
- AWC is looking to expand in the South County. The COVID-19 situation has caused delays.
- Serve on the AWC Facilities Master Plan Committee. *Would expansion take place within the 5year horizon of the SRTP Update?*
- Remote/Distance learning will change how education is delivered.

Next-Gen/Mobility-on-Demand:

- There's potential. TNC rides are more expensive in the Yuma market. However, there are rideshare possibilities for the student population.
- The YCIPTA Board is very pragmatic and is open to solutions that are practical.
- There are a number of bike advocates/enthusiasts in Yuma.
- In favor of any type of interface that improves the transportation system. The Board would be receptive.

Market Segments:

Are there other markets?

- Snowbirds and year-round retirees.
- Persons with disabilities.
- Assisted living communities How to reach?

Public Outreach – Focus Group Meeting #2

Tuesday, August 18, 2020 @ 11:00 a.m.

Microsoft Teams

Participants:

• Lynne Pancrazi, Member Yuma County Board of Supervisors, District 5

Staff:

• Shelly Kreger, Transit Director – YCIPTA

Consultant Team:

- Steve Wilks, IBI Group
- Rick Williams, Michael Baker International

Comments:

- Yuma region has a huge seasonal population. Would like to see automated vehicles.
- YCAT does a good job getting students to class and riders to the International Border.
- Look at serving medical tourism market in Algodones, Mexico (dental patients).
- Consider service to the local Indian casinos (large senior market)
- Service to the Yuma Proving Grounds (YPG) and the Marine Corps Air Station (MCAS) Yuma.
- Agricultural industry provides its own transportation.
- Lots of off-base (MCAS) housing. Residents could use transit to access grocery shopping and onbase services.
- Many seniors live in the Fortuna Foothills. Potential market to provide service.
- The existing bus stop below the Yuma Regional Medical Center is hard to access. Consider relocating stop to the front of the Medical Center and Cancer Center.
- The Walmart Supercenter on South Avenue B is a very popular stop.
- Runs take too long on certain routes. This is an impediment to using transit.
- More shaded bus stops would help generate ridership. (passenger amenities). There are shaded bus stops at Target and the Yuma Palms Shopping Center.
- Most people have mobile/smartphones. Riders can access free Wi-Fi. Consider on-board Wi-Fi.
- Tried on-board Wi-Fi. Few passengers used it. Cost-prohibitive.
- YCAT is implementing NextBus technology.

Market Segments:

- MCAS to the Yuma Palms Shopping Center.
- Run shuttle service to public events, e.g. Taco Festival, benefit concerts, etc.

Public Outreach – Focus Group Meeting #3

Wednesday, August 19, 2020 @ 9:00 a.m.

Microsoft Teams

Participants:

• No participants joined the chat

Staff:

• Shelly Kreger, Transit Director – YCIPTA

Consultant Team:

- Steve Wilks, IBI Group
- Rick Williams, Michael Baker International

Public Outreach – Focus Group Meeting #4

Wednesday, August 19, 2020 @ 11:00 a.m.

Microsoft Teams

Participants:

• Brian Golding, Sr., EDA Director, Fort Yuma – Quechan Indian Tribe

Staff:

• Shelly Kreger, Transit Director – YCIPTA

Consultant Team:

- Steve Wilks, IBI Group
- Rick Williams, Michael Baker International

Comments:

- No-touch pay systems are in high-demand.
- Recent Eastern Imperial County Transit Coordinating Committee meeting revealed:
 - 50 percent drop in ridership on the Blue and Turquoise Routes (5 & 10) since the COVID-19 pandemic outbreak.
 - YCAT stopped charging fares.
 - Taxi service still busy on the Fort Yuma Reservation.
 - More employees working from home is a key factor in the drop in ridership. Casino and Tribal government employees were furloughed with pay.
 - Tribal government was closed.
- Strong propensity among tribal members to prefer convenience of taxi service over the fixed route bus.
- Develop a service strategy that would subsidize taxis or support a Mobility on Demand (MoD) service component.
- Role of technology: accessible trip planning tools, touchless payment and real-time bus info (NextBus).
- Bus stops located on the Fort Yuma Reservation are based on trip generators and rider surveys.
- Perhaps split routes into two alternating bi-directional loops that would run on the hour or halfhour with fewer stops.
- The Quechan Tribe has been more pro-active in pursuing transit funding and resources.
 - \circ $\;$ Received discretionary funding from FTA for bus shelters.
 - Collaboration with YCIPTA for bus procurement.
- Consider alternating routes during periods of low demand.
- TNCs (Lyft/Uber) don't have much of any impact on travel demand on the Reservation. Tend to operate "under the radar."
 - The Tribe has a business permit law requirement \$150/annually.
 - Presents regulatory challenges for TNC drivers, who are independent contractors.

- The Q Casino has been interested in running a shuttle on Friday and Saturday evenings between downtown Yuma and the casino until 2:00 a.m.
 - Courtesy shuttle
 - $\circ~$ Looked at the implementation of extended hours on YCAT's Blue Route 5.

Any Unmet Needs?

• Have not heard any.

First Mile/Last Mile Issues:

• Have not heard any.

Public Outreach – Focus Group Meeting #5

Wednesday, August 19, 2020 @ 1:00 p.m.

Microsoft Teams

Participants:

- Manny Sotelo, Transportation Director, Saguaro Foundation
- Amber Cygan, Registrar, Yuma Private Industry Council (YPIC) Charter High School
- Shawnita Miranda, Home Modification Manager/Advocate, SMILE Independent Living Center

Staff:

• Shelly Kreger, Transit Director – YCIPTA

Consultant Team:

- Steve Wilks, IBI Group
- Rick Williams, Michael Baker International

Comments:

- Saguaro Foundation provides ADA paratransit services for the elderly/handicapped, who can't access the YCAT fixed route.
- Contracts with brokers to provide transportation to dialysis treatments and medical appointments.
- Also provide transport for persons with developmental disabilities.
- Saguaro does not offer mobility training but does offer a reduced rate to members.
- Some clients do use the YCAT service as well other methods of transportation. Use YCAT to the grocery store and to access other retail.
- Our students (Ages 16-21) quite often rely on YCAT. Our students face many barriers.
- We recapture second chance students that use their pass to get wherever they need to go -not just school. We've had occasional issues with the Green 4/4A Route but Carol (at YCAT) is a rockstar and figures things out for us.
- Issues with late arrivals/pick-ups and transfers on both sides of West 16th Street.
- Will Route 4A resume service?
 - *Shelly:* It would depend upon the COVID-19 situation and school reopenings.
- SMILE works with the elderly, disabled and veterans as in an advocacy role.
- Provides PPE boxes and meal delivery.
- Administer independent living program for youth.
- Offer on-demand mobility training.

- Clients have experienced issues with the transit system, in particular with YCAT OnCall paratransit.
 - Challenges with wheelchair access.
 - ADA application process is too cumbersome.
- Hard to access bus in the evenings. Client attending evening meeting could not access the bus because service stopped early. Had to get ride from someone else.
 - Extend hours of service in the evenings.
- Extend service to Tacna? Wellton?
 - Shelly: Wellton is served by the Gold Route (8)
- Is there a way to condense the ADA application and screening process? Less paperwork.
 Shelly: YCAT offers courtesy rides for applicants to obtain their photo ID.
- Wheelchair students are unable to access YCAT bus stops due to sand along the shoulder of the roads. Students have to navigate wheelchairs on the road. *Safety and accessibility issue.*

Role of Technology:

- Current use RouteMatch dispatching and scheduling software to track trips. There's an option for riders to track trips. Still working out the bugs.
- An app would be outstanding! Our kids are very tech savvy and would save calls to YCAT and me hopping on TripPlanner.

COVID-19 Pandemic Impacts:

- The pandemic has had a major impact on ridership. There have been a number of late cancellations.
- We stay at about 110 students.
- We offer live streaming, independent online, packets with support and one-on-one tutoring until we are able to open up to a limited number of students. We do have about five students that are coming in person, but they have learning disabilities. We are still not sure when we will re-open to more.
- We are allowing our students and their families to choose how to blend these options, but they are all coming in at least once a week.

Public Outreach – Focus Group Meeting #6

Wednesday, August 19, 2020 @ 3:00 p.m.

Microsoft Teams

Participants:

- Karen Watts, N.P., PLC, Deputy Mayor, City of Yuma
- Chris Hagen, Management Analyst, City of San Luis

Staff:

• Shelly Kreger, Transit Director – YCIPTA

Consultant Team:

- Steve Wilks, IBI Group
- Rick Williams, Michael Baker International

Comments:

- Has family nurse practitioner medical office located on West 24th Street. See patients waiting in the hot sun for the bus.
- Need for more shelters and passenger amenities for the most vulnerable populations.
- Have several patients who use the OnCall paratransit service to access dialysis treatments.
- As Deputy Mayor, receive emails from constituents about empty buses, who don't normally use transit.

Role of Technology:

- Are there mobile apps?
 - *Shelly:* NextBus. Will be installing an upgrade.
- Any future developmental impacts on transit usage?

COVID-19 Pandemic Impacts:

- Open to Mobility on Demand (MoD) service options.
- Hope to keep the YCAT going.

Public Outreach – Public Meeting #1

Thursday, August 20, 2020 @ 2:00 p.m.

Microsoft Teams

Participants:

- Gene Dalby, President, Yuma Regional Bicycle Coalition
- Daniel Landesman, Academic Youth Specialist, Yuma Private Industry Council (YPIC) Charter High School
- Mary McClendon, Associate Director, Catholic Community Services
- Gina Thompson, Superintendent, Yuma Union High School District
- Elizabeth Auturi, WIOA Programs Coordinator, Arizona Western College (AWC)
- Marty Rubino, Managing Principal, Big Cat Advertising (YCAT advertising vendor)
- Gary Knight, Councilmember, City of Yuma and Arizona State Transportation Board Member

Staff:

• Shelly Kreger, Transit Director – YCIPTA

Consultant Team:

- Steve Wilks, IBI Group
- Rick Williams, Michael Baker International

Comments:

- Home is located across the street from the Yuma Civic Center (*South Avenue A and 37th Street*); not able to find a direct bus connection to City Hall as per the YCAT route map.
 - Steve: enhanced trip planning tools and look at streamlining of routes?
- Consider time factor for waiting and traveling by bus 30 minutes.
- Bikes present a wonderful opportunity to meet the First Mile/Last Mile gap. There's lots of potential.
 - May is Bike Month Encourage biking to work.
 - Would be open to transporting bike on the bus to San Luis and ride through the Wetlands. *Steve: see opportunities for collaboration with YCAT.*
- Educating the public is key. See the trends of non-auto ownership/usage among Millennials.
- Transit is viewed as just being for the transit dependent and disabled.
- Incentivize transit usage: "You get to do this if you leave your cat at home."
 - Offer promotions and prizes to attract choice riders.
 - Steve: offer wi-fi, more direct routes, passenger amenities and bus shelters.
- Timing issues: Offer later running times weekend service and early morning runs.
- Most students take courses/enrolled in programs off site.

- Concerned how COVID-19 pandemic would affect the SRTP findings. How relevant would the findings and policies be post-pandemic?
 - Steve: SRTP taking pandemic impacts into consideration. Looking at pre-pandemic ridership and recent trends.
 - Need to consider the needs of companies that locate to Yuma to ensure transit accessibility.
 - Schedule run times that would be compatible with company's hours of operation.
 - Prospective companies inquire about transit access.
 - Accommodate the needs of employees.
 - Steve: the SRTP will look at trip generators and future areas of development. Transit can be seen as an economic engine.
- Wi-fi connectivity would be a huge advantage on-board the bus and at the bus stops. Will help riders pass the time. Would be a huge draw.
- For the those enrolled in the Strategies for Success Program (an educational option for those students under a long-term suspension), YCAT has been wonderful to work with.
- High School District would like to further its partnership with YCAT.
- Work with GED preparation classes at YPIC Charter School.
- The late-night service, NightCAT, doesn't serve Somerton and the Downtown Yuma education centers.
- Shelters with benches and shade devices are needed and would be helpful (passenger amenities)
- Bus routing issues: On Route 6A, run times are longer coming from West Yuma.
- There is no peak service on the Green Route 4.
- Bikes on buses have worked well.

OnCall Paratransit Service:

- One student uses OnCall. Works well.
- Work with special needs clients.
- Provides the only adult day care services in Yuma.
- YCAT staff have been wonderful in understanding client needs. Clients feel safe using the service.
- North End Community Center (160 East 1st Street) houses congregant lunch program.
 - Meals-on-Wheels program from 8:00 a.m. to 12:00 noon
 - Clients use both the YCAT fixed-route and OnCall.
- Would like to see the transit service continue.

• Day program – transportation is covered by insurance. The Veteran's Administration doesn't cover transportation services.

Technology:

- Clients are not tech savvy (aged 70-100); however, their caregivers would appreciate technological tools.
- Would be a great option for clients/students. A trip planner would be helpful.
- Trip planner powered by Google Maps.
- Real-time bus info would also be helpful.
- Add text updates for the NightCAT service.
- Online booking for flex routes.

Supplemental Service – Mobility on Demand:

• Could be valuable for students taking late evening classes.

Public Outreach – Public Meeting #2

Thursday, August 20, 2020 @ 7:00 p.m.

Microsoft Teams

Participants:

- Pat Albright, OnCall Paratransit User, Disabled
- Buna George, Executive Director, Greater Yuma Port Authority
- Melissa Ramos, Assistant Mobility Manager/Administrative Assistant, Yuma Metropolitan Planning Organization (YMPO)

Staff:

• Shelly Kreger, Transit Director – YCIPTA

Consultant Team:

- Steve Wilks, IBI Group
- Rick Williams, Michael Baker International

Comments:

- Found out about OnCall by accident. Circle K manager suggested using OnCall. Was using taxi previously.
 - Circle K was a YCAT ticket outlet.
- Interested in how to reach the nearest bus stop to my home (First Mile/Last Mile).
- What would happen if OnCall provided service to the Fortuna Foothills?
- Would not use YCAT fixed route on hilly inclines (i.e. South Avenue 8).
- Service currently works well. When first starting using service, it wasn't user-friendly. There were scheduling issues.
- Dispatcher/schedulers need to do ride-alongs with OnCall drivers for perspective.

• Working to foster development in the San Luis and commercial Port of Entry areas.

- No one wants to wait for a bus in the extreme summer heat. Air-conditioned waiting areas and bus shelters would help.
- Avenues D & E corridors in San Luis have development potential.
 - Steve: Consider employee-based shuttles and MoD solutions.
 - o Buna: Would work better in the San Luis area. Uber could do well in San Luis.

Role of Technology:


• The 30-minute pick-up window is one of the least convenient things about using OnCall.

- Would like to receive 10-15 minute notice by phone or text that ride is on the way.
- Look at the Tucson system (Sun Shuttle). However, the Sun Shuttle fleet are not equipped with wheelchair ramps.
- Are there partnerships with other local transportation service providers?
 - Grocery store runs.
 - Non-medical transportation.
- Define "Microtransit"
 - Steve: a variation on vanpool service. Microtransit is more public and random.
 - Pat: Concerned about issues with accommodating persons with disabilities and mobility aids (i.e. walker)

Span of Service Enhancements:

- Avenue B and 3rd Street.
 - Would like to see later OnCall service.
 - Nearest NightCAT bus stop is not close enough to walk to.
 - Would be open to paying a premium fare for later service options.
- Consult San Luis Transit Circulation Study (June 2016) for guidance. (<u>https://ympo.org/san-luis-transit-circulator-study/</u>)
- YCIPTA Community Transit Committee recruitment





SHORT RANGE TRANSIT PLAN

Public Meeting

August 2020



197

PRESENTATION OUTLINE

- Overview of Work Plan & Schedule
- Existing Transit Services
- Opportunities An Evolving Mobility Landscape
- We Need Your Input! Dialogue





Short Range Transit Plan

- To determine how public transit may better meet the short-term and longer-term needs of the community
- An Action Plan to guide the implementation of transit service improvements over the next 5+ year period.



Analysis of Services:

- Fixed route
- OnCall (Demand Response)
- Vanpool Program

□Route Design?

Local vs. Regional Service?

□ Fare Policy & Rates?

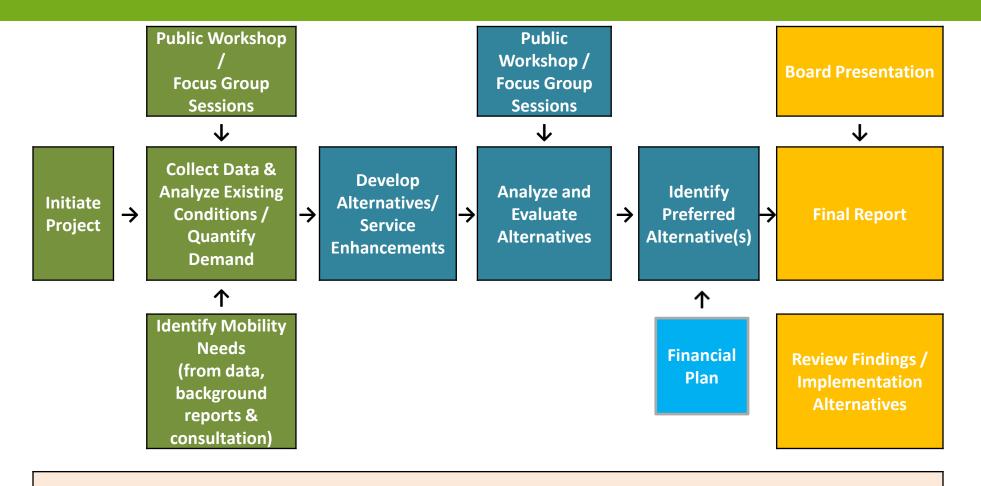
□ Enhancing Technology?

Project Understanding & Approach – Key Considerations

- Problem identification what is working and what is not?
- What are the County's unmet mobility needs?
 Regional needs?
- What are the key local and regional origin & destinations?
- What are the critical markets in the study area?
- What kind of service is justified for the study area? Future service requirements?
- What does the community want?



Workflow



Stakeholder Consultation

SPRING 2020

FALL 2020

ΙΒΙ

20 Thort Range Transit Plan

Yuma County Area Transit (YCAT) – Current Operations

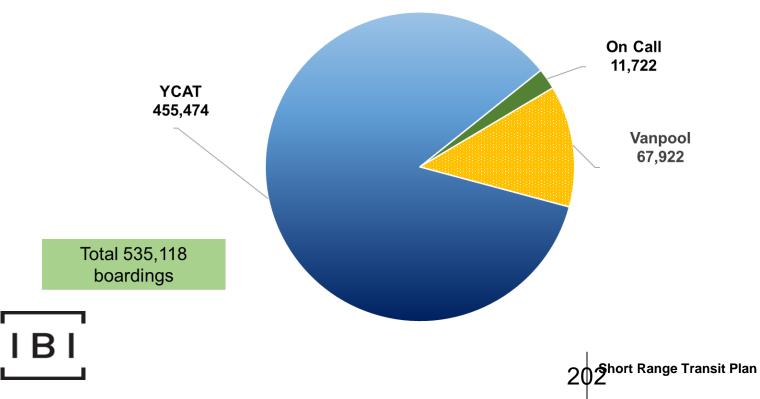
YCAT

- 10 (weekday) bus routes
- Monday Friday: 5:30am–10:45pm
 - NightCAT after 8:07pm
 - Saturday: 9:15am 6:30pm

FIXED ROUTE

OPERATING PERFORMANCE

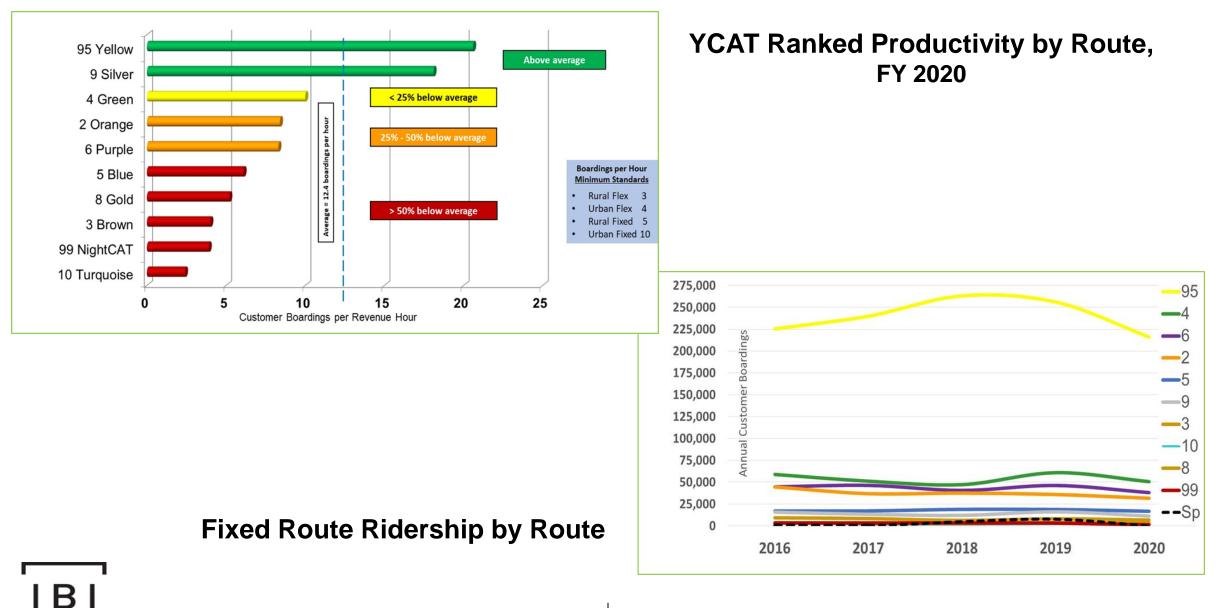
- \$4.2m net annual operating cost
- \$9.01cost/passenger



OnCall

- **OPERATING PERFORMANCE**
- \$232k net annual operating cost
- 2.0 trips/hour
- \$27.79 cost/passenger

YCAT– Fixed Route



203^{thort Range Transit Plan}

OPPORTUNITIES - Evolving Transportation Landscape

Transit Agencies



Supplemental / 3rd party Vendors



Vehicle / Bike / e-Scooter Sharing



BI

Integrated Trip Planning Tools & Mobile Payment






8

OPPORTUNITIES

Expand mobility options where gaps exist in the transit network and to locations not easily served by fixed-route transit (First-Last Mile solutions).



Why and When MoD services are implemented:

- When regular service is not available (late nights & weekends)
- Extend service to lower-density suburban & rural areas
- Provide better connections to higher capacity transit services
- Potential to replace lower productive routes
- Supplement OnCall / Paratransit service

DIALOGUE – A Shared Vision for YCAT - SRTP

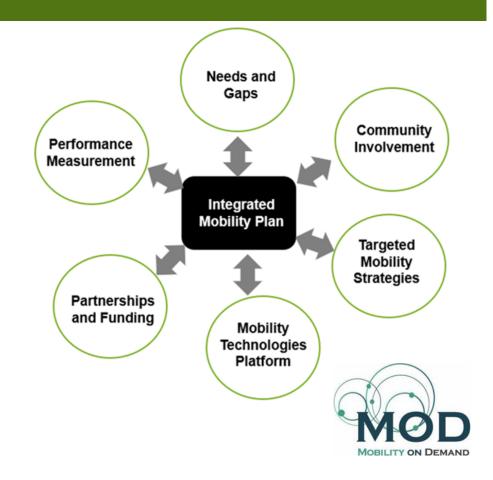
Tell Us About:

- Any unmet needs?
- Obstacles to accessing transportation?
- Opportunities to expand the reach of fixed-route transit?
- Your thoughts on the role of technology?
- Strategies to address gaps or obstacles? Priorities?

TARGETED MOBILITY SOLUTIONS?

ISSUES & CHALLENGES ? What works well? And not so well?

TRAVEL NEEDS & REQUIREMENTS ?



What types of YCAT service improvements would you like to see?

- Better information on how to use YCAT?
- Later night service? or Earlier morning service?
- More bus stops? More shelters or benches?
- More frequent bus service? Local? Regional?
- Bicycles on transit?
- Accessibility on transit? Accessible paths of travel?
- Technology opportunities?
- Improved bus service to (any specific location)?
- Other?

Thoughts on:

- Current route design?
- Technology providing real-time customer information?

207^{short Range Transit Plan}

OPPORTUNITIES TO BEST MEET YOUR TRANSIT/MOBILITY NEEDS

WHAT ATTRIBUTES WOULD ENCOURAGE YOU TO USE TRANSIT FOR SOME OF YOUR TRIPS? Cost? Convenience? Travel Time? Flexibility?

Technology? Other?

OnCall – Demand Response Service (ADA Paratransit)

"When barriers get in the way of people with disabilities participating fully in society as a result of their disabilities, everyone loses."

Americans with Disabilities Act (ADA)

Specific standards for fixed route and paratransit services

What do you think about?

- Eligibility criteria?
- Availability of service?
- Advance booking requirements?
- On-time performance? Service reliability?
- Travel times?
- Fares?
- Passenger information?
- Ease of booking a trip?
- Technology opportunities? A mobile phone app for real-time information?


What is an accessibility standard?

An accessibility standard is a rule (set of measures, policies & practices) that organizations have to follow to identify, remove and prevent barriers.

Shared ride public transit for those unable to use accessible fixed-route transit

Anything else?





SHORT RANGE TRANSIT PLAN

THANK YOU



August 2020

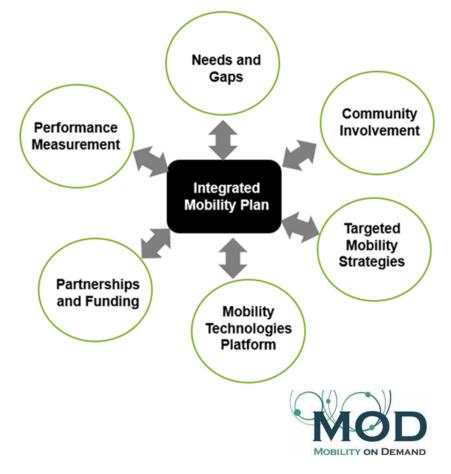
209

DIALOGUE – A Shared Vision for YCAT - SRTP

Digános sobre:

- ¿Hay necesidades de movilidad insatisfechas?
- ¿Obstáculos al acceso?
- ¿Oportunidades para expandir el alcance del tránsito de ruta fija?
- ¿Sus pensamientos sobre el papel de tecnología?
- ¿Estratégicos para resolver brechas u obstáculos?
 ¿Prioridades?
 - ¿SOLUCIONES ENFOCADAS DE MOBILIDAD?

- ¿TEMAS Y DESAFÍOS?
 ¿Qué funciona bien o no funciona bien?
- ¿NECESIDADES Y REQUISITOS DE VIAJE?



We Need Your Input! Service Improvements?

¿Qué tipos de mejorados del servicio tránsito de YCAT le gustarían ver?

- ¿Mejor información en como usar a YCAT?
- ¿Servicio nocturno más tarde? ¿Servicio de mañana más temprano? ¿Servicio del fin de semana?
- ¿Más paradas de autobús? ¿Más paradas sombradas o asientos?
- ¿ Más servicio frequente de autobús? ¿Local? ¿Regional?
- ¿Tecnología oportunidades?
- ¿Servicio mejorado de autobus al (cualquier) destino)?
- ¿Otros?

Thoughts on:

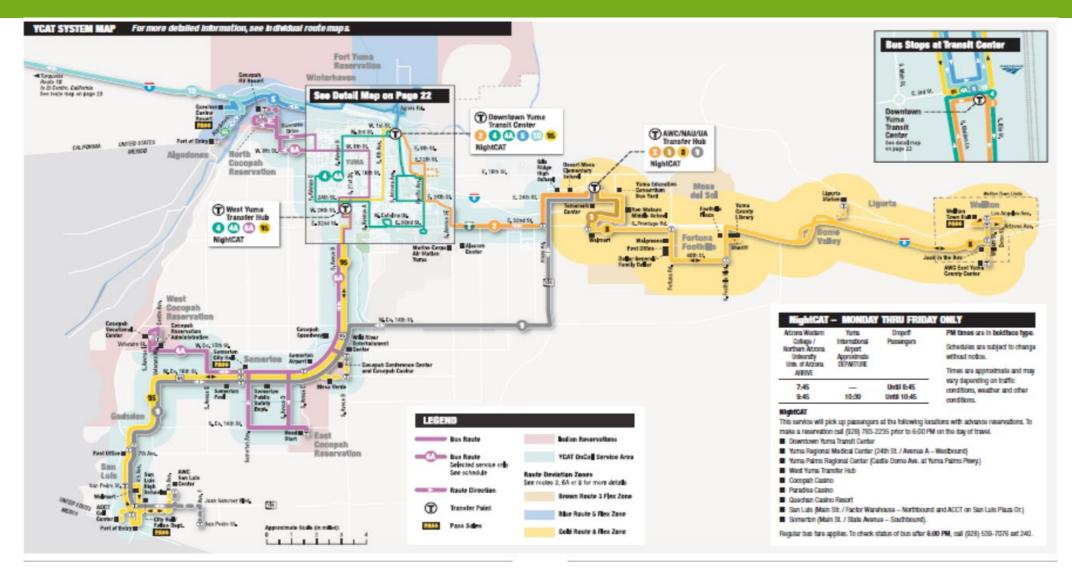
- Current route design?
- Technology providing real-time customer information?

OPPORTUNITIES TO BEST MEET YOUR TRANSIT/MOBILITY **NEEDS**

WHAT ATTRIBUTES WOULD ENCOURAGE YOU **TO USE TRANSIT FOR SOME OF YOUR TRIPS?** Cost? Convenience? Travel Time? Flexibility? Technology? Other?

Yuma County Area Transit (YCAT)

I B I



Fares

IBI

Fare Type	Adult Fare	Discount Fare
Cash	\$2.00	\$1.00
Deviation (Routes 3, 6A, 5, 8, 10 in El Centro)	\$2.00	\$2.00
Route 10 Cash only	\$2.00	\$2.00
Day pass	\$5.00	\$2.50
10-Ride Pass	\$17.50	\$7.50
31-day pass	\$60.00	\$30.00
Child (age 5 & under) – up to four	NA	Free
Child (age 5 & under) – fifth or more	NA	\$1.00
AWC/NAU/UA	Free w/ ID	Free w/ ID
Cocopah Tribal member	Free w/ ID	Free w/ ID
High School	NA	Free w/ ID
Class Pass	NA	\$45.00

Fare Type	Fare
One-way	\$4.00
10-Ride Pass	\$35.00
YCAT Pass Upgrade	\$2.00
Buddy Fare (5+ traveling together)	\$2.00 per person
Transfer from Fixed Route	Free
Personal Care Attendant	Free
Child under 5 years old (up to four)	Free
Child under 5 years old (fifth or more)	\$2.00

OnCall

Fixed Route

23 Short Range Transit Plan

We Need Your Input!

- How do we best position YCAT (in a dynamic operating environment) to complement other local and/or regional initiatives (current and future)?
- 2) How might YCAT enhance the travel/mobility needs of residents, employees and visitors?
- 3) If we were to meet 3 to 5 years from now what would the regional transit / transportation / mobility landscape look like? 5 to 10 years from now? YCAT specifically?







We Need Your Input! The Role of Transit / Mobility?

Opinion of YCAT service? Market segments served? (Who are the customers?)

 Area of service? Hours of service? Safe, clean & comfortable? Affordable? Punctual/on-time? Convenient?

Role of transit / mobility?

- Economic engine for Yuma region?
- General Plan future development residential, commercial, retail, entertainment/hospitality, etc.?

Public Outreach – Focus Group Meeting #1

Wednesday, December 2, 2020 @ 9:00 a.m.

Microsoft Teams

Participants:

- Francisco Acedo, SPS+ Architects
- Rob Bass, Architect, SPS+ Architects
- Jerry Cabrera, City Manager, City of Somerton
- Brian Golding, Sr., Director of Economic Development, Fort Yuma Quechan Indian Tribe
- Allyson Hinz, Interior Designer, SPS+ Architects
- Veronica Menta, Economic Development Specialist, Fort Yuma Quechan Indian Tribe
- Jennifer Peters, SPS+ Architects
- Phillip Rodriguez, City Administrator, City of Yuma
- Amanda Skeene, Project Analyst, TransPro
- Susan Thorpe, County Administrator, County of Yuma
- Susanna Zambrano, Associate Dean for South County Services Arizona Western College (AWC)

Staff:

• Shelly Kreger, Transit Director – YCIPTA

Consultant Team:

- Steve Wilks, IBI Group
- Rick Williams, Michael Baker International

Comments:

- The enhancements in the draft service plan make a lot of sense.
- The Marine Corps Air Station (MCAS) Yuma has been an issue. Important to enhance connectivity.
 - Steve: Consideration for a MCAS pilot service destination-based service/e-hailing.
- Pilot service sounds interesting and worth a try.

Fort Yuma Quechan Reservation:

- Would be supportive of an e-hailing pilot based on the MCAS example with connections to downtown Yuma.
- Pilot service presents a unique solution that would be attractive to new riders at a lower cost and helps private enterprise in the area.
- Are there any other examples of competitive procurement models in other markets?
- I-8 Express Route is this seen in the short-term as pilot or as a long-term deployment?
 - Steve: I-8 Express would be implemented medium-term (3+ years).
 - Shelly: In the Post-COVID environment, YCAT won't be able to implement changes all at once.
- Turquoise Route 10 "Western I-8 Express"
 - Steve: There's possible near-term implementation or introduce an e-hailing pilot.
- The Tribe did experiment with route deviation; however, there were impacts to schedule adherence.
- Consider differences in the markets being served: MCAS versus the Reservation. Schedule different service times and design parameters. Perhaps run service for MCAS on evenings and weekends.

Public Outreach – Focus Group Meeting #2

Wednesday, December 2, 2020 @ 11:00 a.m.

Microsoft Teams

Participants:

- Russell McCloud, Supervisor District 2, County of Yuma Board of Supervisors
- Lynne Pancrazi, Supervisor District 5, County of Yuma Board of Supervisors
- Catherine Pieratt, Director of Interiors, SPS+ Architects
- Amanda Skeene, Project Analyst, TransPro

Staff:

• Shelly Kreger, Transit Director – YCIPTA

Consultant Team:

- Steve Wilks, IBI Group
- Rick Williams, Michael Baker International

- On-demand service makes a lot of sense. Why does it have to wait? Would like to roll out service plan ASAP.
- See the potential to replace routes with lower productivity.
 - Steve: There would be a more incremental roll-out of the service plan due to the impacts of COVID-19 and limited resources available to YCAT.
- Electronic enhancements would help improve the customer experience.
 - Shelly: YCAT recently upgraded its NextBus system. Customers are getting realtime data.
- What is current fare policy?
 - Steve: The current cash fare is \$2.00/trip. Other fares were reviewed.
- How does YCAT compare to other areas? (e.g. Phoenix and Tucson)
 - Steve: Would the community be prepared to pay a premium for MoD service?
- Would be open to having a premium service at \$4.00/ride for the privilege and convenience.
- Would be in favor of an on-demand option.

- Steve: It would be launched as a pilot program. Must consider Title VI policy regulations and ADA accessibility.
- **RE: Hotel del Sol Project:** The potential of engaging the main street of Yuma and pedestrians is huge.
- Looking at various uses and circulation configurations/streetscapes
 - Steve: Will the project incorporate loading zones and dockless bike infrastructure?

Public Outreach – Focus Group Meeting #3

Wednesday, December 2, 2020 @ 1:00 p.m.

Microsoft Teams

Participants:

- Francisco Acedo, SPS+ Architects
- Rob Bass, Architect, SPS+ Architects
- Juan Castillo, Vice Mayor, City of Somerton
- Martha Garcia, City Councilmember, City of Somerton
- Allyson Hinz, Interior Designer, SPS+ Architects
- Kimberly Kahl, Executive Director, Yuma County Chamber of Commerce
- Gary Knight, City Councilmember, City of Yuma
- Cecilia McCollough, Mayor, Town of Wellton
- Douglas Nicholls, Mayor, City of Yuma
- Jennifer Peters, SPS+ Architects
- Karen Watts, Deputy Mayor, City of Yuma

Staff:

• Shelly Kreger, Transit Director – YCIPTA

Consultant Team:

- Steve Wilks, IBI Group
- Rick Williams, Michael Baker International

Comments:

- Like the on-demand concept, including premium fares and online payment.
- More options for seniors and the disabled.
- Need more passenger amenities such as bus shelters.
 - Steve: Need to acknowledge Title VI compliance for those without access to a smartphone or bank account.
- Have you given any thought to designating a test area for autonomous vehicles as a part of the pilot?
 - Steve: This won't happen in the 5-year plan horizon. Could make mention.

- Would the on-demand option be competitive with Uber and Lyft?
 - Steve: The transit agency would subsidize the trip in partnership with the transportation network companies.
 - Transit agencies generally purchase a third-party platform to schedule and dispatch trips.
- Would existing providers be used as contractors?
- Open to partnering on the subsidy model.
- How would disabled and wheelchair-bound passengers be accommodated on-demand?
 Steve: There may be potential ADA compliance issues to consider.

On-Demand Consumer Choice Program:

How would the community respond to paying a premium?

- If it's priced only a dollar more (over the OnCall fare?), it would be an attractive alternative.
- It would be a good incentive to get people out of their cars.

Public Outreach – Focus Group Meeting #4

Thursday, December 3, 2020 @ 9:00 a.m.

Microsoft Teams

Participants:

- Francisco Acedo, SPS+ Architects
- Allyson Hinz, Interior Designer, SPS+ Architects
- Catherine Pieratt, Director of Interiors, SPS+ Architects
- Amanda Skeene, Project Analyst, TransPro
- Paul Soto, Director of Planning, Cocopah Indian Tribe

Staff:

• Shelly Kreger, Transit Director – YCIPTA

Consultant Team:

- Steve Wilks, IBI Group
- Rick Williams, Michael Baker International

Comments:

• Not privy to any issues regarding transit accessibility on the Cocopah Indian Reservation.

Public Outreach – Focus Group Meeting #5

Friday, December 4, 2020 @ 11:00 a.m.

Microsoft Teams

Participants:

- Oliver Cromwell, General Manager, YCAT RATPDev
- Brian Golding, Sr., Director of Economic Development, Fort Yuma Quechan Indian Tribe
- Veronica Menta, Economic Development Specialist, Fort Yuma Quechan Indian Tribe
- Virgil Smith, Vice President, Fort Yuma Quechan Indian Tribe

Staff:

• Shelly Kreger, Transit Director – YCIPTA

Consultant Team:

- Steve Wilks, IBI Group
- Rick Williams, Michael Baker International

Comments:

- Boardings per hour When was the data compiled?
 - Steve: Ridership data was compiled pre-COVID.

Fort Yuma Quechan Reservation:

- e-Bikes and scooters on the Reservation.
- Would be in favor/open to the MoD concept.
- Apps are a great idea.
- Blue/Turquoise Routes consolidation delays may be an issue with route deviation.
- Excited about the prospect of trips to Andrade/Port of Entry and El Centro.
- I-8 Express (Gold Route) concept is intriguing. Better Arizona Western College access.
- Subsidized taxi service pilot How do we fairly procure a service provider? Sole source?
- What is the potential liability that YCIPTA may face with such an arrangement?
 - Steve: Implement competitive procurement instruments.

Public Outreach – Focus Group Meeting #6

Friday, December 4, 2020 @ 9:00 a.m.

Microsoft Teams

Participants:

- Francisco Acedo, SPS+ Architects
- Robert Dueñas, ACHIEVE Human Services
- Marcus Haley, HOPE Inc.
- Allyson Hinz, Interior Designer, SPS+ Architects
- Catherine Pieratt, Director of Interiors, SPS+ Architects

Staff:

• Shelly Kreger, Transit Director – YCIPTA

Consultant Team:

- Steve Wilks, IBI Group
- Rick Williams, Michael Baker International

- How are rural areas being addressed, such as Somerton and South County?
 - Steve: There are opportunities to expand Route 95.
- On-demand services would be better.
- Work with a revolving door of clients in a 90-day program.
- Organization (HOPE Inc) is an FTA Section 5310 recipient.
- Are there any shuttle services from Yuma to Tucson?
 - Robert Dueñas: Supreme Transport runs between Yuma and Tucson.
- There is an app option available for Sun Tran in Tucson (Go Tucson). One click/one call mobile access.

Public Outreach – Public Meeting #1

Thursday, December 3, 2020 @ 2:00 p.m.

Microsoft Teams

Participants:

- Francisco Acedo, SPS+ Architects
- Gene Dalby, President, Yuma Regional Bicycle Coalition
- Allyson Hinz, Interior Designer, SPS+ Architects

Staff:

• Shelly Kreger, Transit Director – YCIPTA

Consultant Team:

- Steve Wilks, IBI Group
- Rick Williams, Michael Baker International

- As a 28-year resident of Yuma, noticed that the city has become larger with a unique set of qualities.
- What is the capacity of the buses? Are they ever full?
 - Steve: The SRTP gauged boardings, alightings, and those remaining on board.
- If the larger buses are being used, perhaps use smaller vehicles to allow for greater frequencies.
- In favor of expanding transit but concerned about cost issues.
 - Steve: There are times of day when larger capacity vehicles are needed.
 - Driver wages are factored into the costs. Prospects of an e-bike partnership.
- The coalition interviewed an e-bike company and the bikes came out to \$3,000/unit. May not be beneficial.
- Bikes are not seen as a viable part of the transportation system in Yuma.
- NextBus/real time data would be great.
- Consider have a "No Drive Day" in Yuma to encourage transit and alternative transportation modes.
- There is no way of securing bikes at bus stop.
 - Steve: Look at infrastructure needed to make Yuma more bike friendly. Consider bike lockers and other passenger amenities.
- Include the bus system as part of visitor information and marketing efforts.
 - \circ Wayfinding
 - Highlight points of interests around Yuma
 - Promote transit in lieu renting a car

- Consider the needs of ADA/disabled riders.
- The coalition is working with the County on the development of a Countywide Bike Plan that addresses coordination with transit.

Public Outreach – Public Meeting #2

Thursday, December 3, 2020 @ 7:00 p.m.

Microsoft Teams

Participants:

• Pat Albright, OnCall Paratransit User, Disabled

Staff:


• Shelly Kreger, Transit Director – YCIPTA

Consultant Team:

- Steve Wilks, IBI Group
- Rick Williams, Michael Baker International

- Where is the West Yuma Transit Center?
 - Shelly: Walmart on Avenue B
- The mobile app is an excellent concept.
- Is YCAT financially sound? What part of YCAT is financially sound?
 - Consultant team and Shelly explained how the transit system is financially sustained through a mix of fare revenues and government grants.
- Targeted marketing of choice riders.
- In favor of stored mobile payment system.
- Dispatcher/schedulers are doing an excellent job.
- Is there a Citizen's Advisory Committee?
 - Shelly: There is the Community Transit Committee. Will forward an application for membership.
- Target doctors' offices and hospital for focus groups and transit marketing.





SHORT RANGE TRANSIT PLAN

Public Meeting

IBI

December 2020

- Re-Cap: Overview of Work Plan & Schedule
- Existing Transit Services
- Outreach/Consultation & Community Survey – What We Heard?
- Opportunities An Evolving Mobility Landscape
- Service Enhancements An Eye on the Future
- We Need Your Input! Dialogue









Short Range Transit Plan

- To determine how public transit may better meet the short-term and longer-term needs of the community
- An Action Plan to guide the implementation of transit service improvements over the next 5+ year period.



Analysis of Services:

- Fixed route
- OnCall (Demand Response)
- Vanpool Program

□Route Design?

Local vs. Regional Service?

□ Fare Policy & Rates?

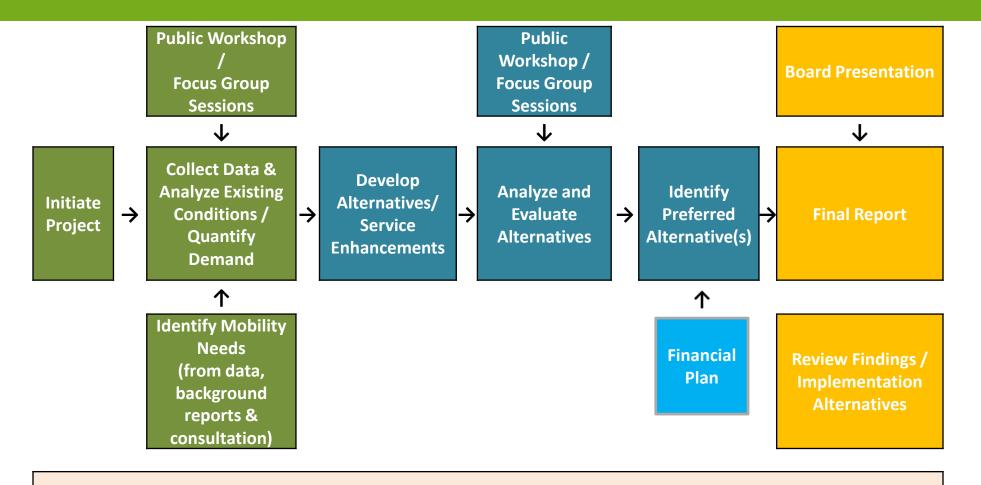
□ Enhancing Technology?

Project Understanding & Approach – Key Considerations

- Problem identification what is working and what is not?
- What are the County's unmet mobility needs?
 Regional needs?
- What are the key local and regional origin & destinations?
- What are the critical markets in the study area?
- What kind of service is justified for the study area? Future service requirements?
- What does the community want?



Workflow



Stakeholder Consultation

SPRING 2020

FALL 2020

232^{hort Range Transit Plan}

Yuma County Area Transit (YCAT) – Current Operations

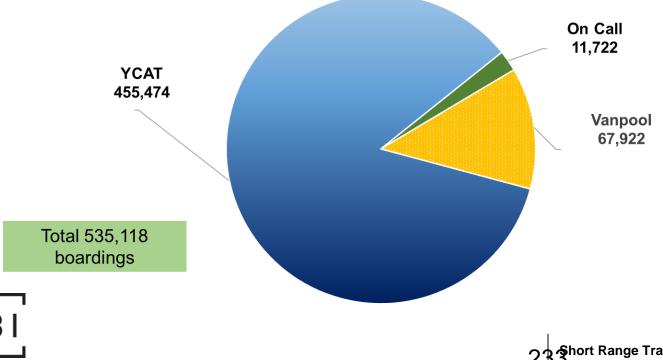
YCAT

- 10 (weekday) bus routes
- Monday Friday: 5:30am–10:45pm
 - NightCAT after 8:07pm
 - Saturday: 9:15am 6:30pm

FIXED ROUTE

OPERATING PERFORMANCE

- \$4.2m net annual operating cost
- \$9.01cost/passenger

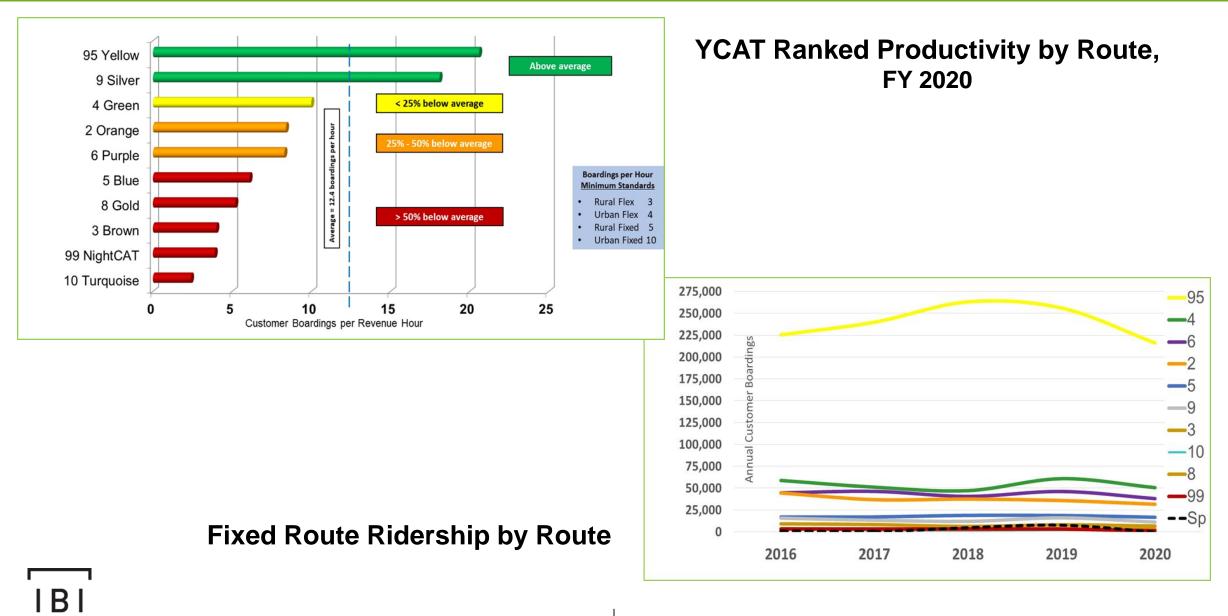


OnCall

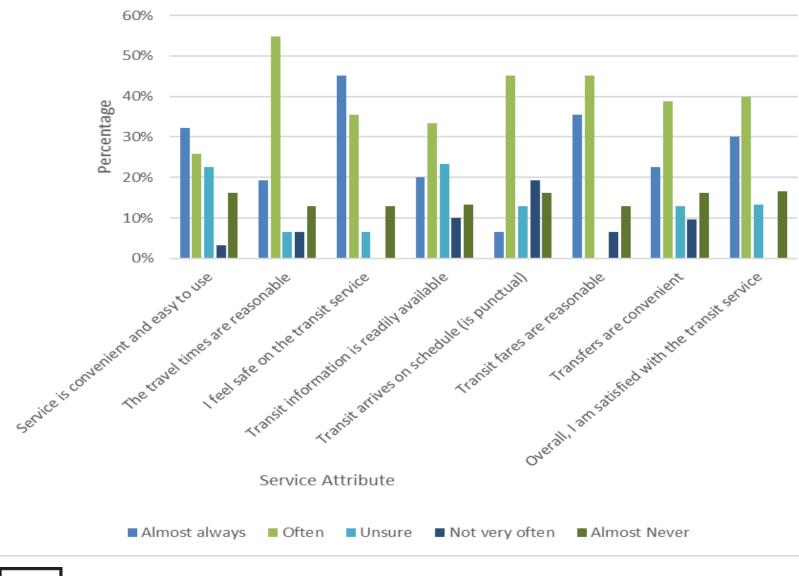
OPERATING PERFORMANCE

- \$232k net annual operating cost
- 2.0 trips/hour
- \$27.79 cost/passenger

YCAT– Fixed Route



OUTREACH/CONSULTATION & COMMUNITY SURVEY – WHAT WE HEARD?



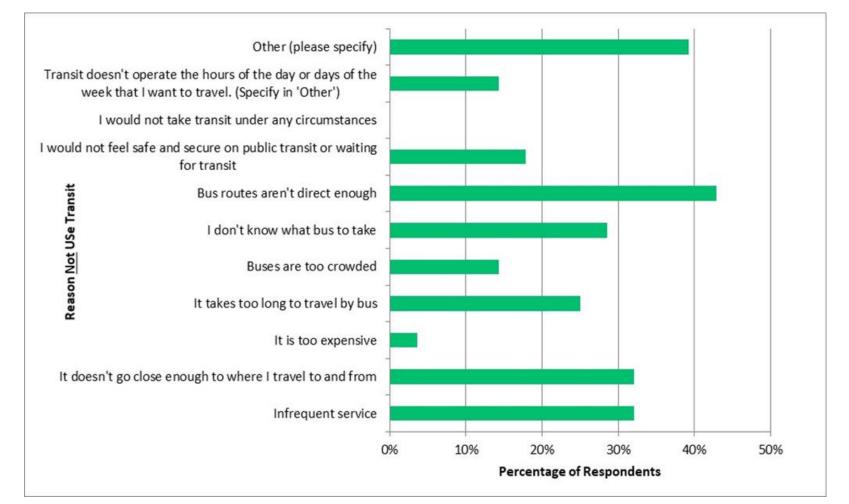
<u>Current Service</u> <u>Attributes:</u>

- All received favorable ratings
- Drivers & staff viewed favorably

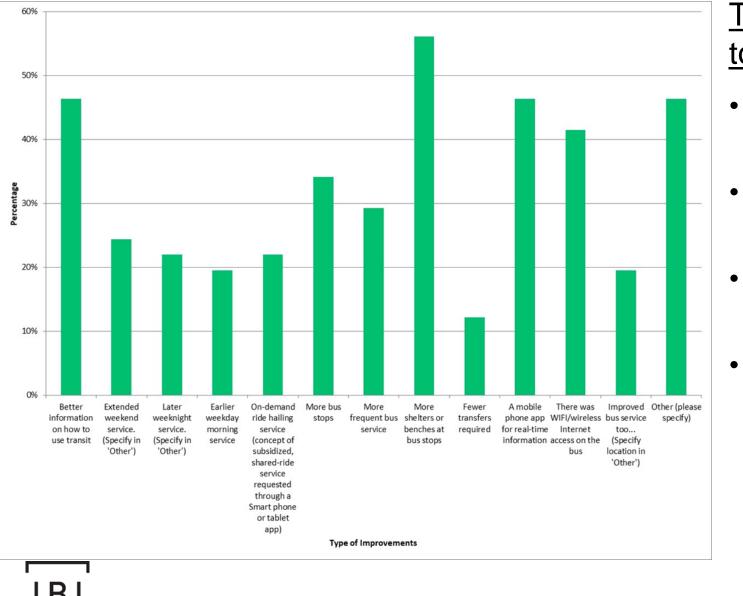
COMMUNITY SURVEY - WHAT WE HEARD? (cont.)

If NOT Use, Why Not?

- Bus routes aren't direct enough (43%)
- Not go close enough to where travel to and from (32%)
- Infrequent service (32%)
- Don't know what bus to take (29%)
- It takes too long to travel by bus (25%)



COMMUNITY SURVEY - WHAT WE HEARD? (cont.)



<u>Type of Improvements Would Like</u> <u>to See:</u>

- More shelters or benches at bus stops (56%)
- Better information on how to use transit (46%)
- A mobile app for real-time information (46%)
- Other (46%)
 - Later evening service
 - $\circ~$ Sunday service
 - Improved service to MCAS & Yuma Proving Grounds
 - Improved service Foothills

OUTREACH/CONSULTATION - WHAT WE HEARD? (cont.)

- South County routes are the busiest look at expansion in order to provide better access in the community.
- Better connectivity to Marine Corps Air Station (MCAS) & Yuma Proving Grounds (YPG).
- Eliminate the fear of using transit marketing & communications strategy.
- A segment of the community sees the value of technology. Students would benefit from using a transit app.
- Strong propensity among tribal members (Quechan) to prefer convenience of taxi service over fixed route bus.
- Develop strategy for subsidized taxis or support a Mobility on Demand (MoD) service component.
- Role of technology: accessible trip planning tools, touchless payment and real-time bus info (NextBus).







OPPORTUNITIES - Evolving Transportation Landscape

Transit Agencies



Supplemental / 3rd party Vendors



Vehicle / Bike / e-Scooter Sharing



B


Integrated Trip Planning Tools & Mobile Payment





OPPORTUNITIES

Expand mobility options where gaps exist in the transit network and to locations not easily served by fixed-route transit (First-Last Mile solutions).



Why and When MoD services are implemented:

- When regular service is not available (late nights & weekends)
- Extend service to lower-density suburban & rural areas
- Provide better connections to higher capacity transit services
- Potential to replace lower productive routes
- Destination specific MCAS & YPG
- Supplement OnCall / Paratransit service

240^{Short Range Transit Plan}

SERVICE ENHANCEMENTS – AN EYE ON THE FUTURE

- Near Term Focus on Incremental Improvements
 - o Restore late afternoon schedule integrity
 - Mitigate selected overcrowding on board YCAT buses
 - Consolidate timetables
 - Adjust FLEX coverage to reach new customers
 - Expand on-street presence and customer amenities at West Yuma Transit Hub (WYTH)
 - Full System Restructuring Concepts
 - $\circ~$ East Side Service Redesign
 - Central Yuma Grid Network
 - $\circ~$ US 95 Corridor Service Integration

NEAR TERM SERVICE IMPROVEMENTS

• Orange 2 – FLEX Zone Modifications

- Extend FLEX coverage to MCAS gate on Avenue 3E one mile south of 32nd Street
- Discontinue FLEX coverage to YCAT office and relocate pass sales outlet

• Green 4A - Catalina Loop FLEX

- $\circ~$ Convert fixed route coverage to FLEX deviation
- $\circ~$ Provides more running time to address chronic schedule adherence concerns

• Integrate Blue 5 & Turquoise 10

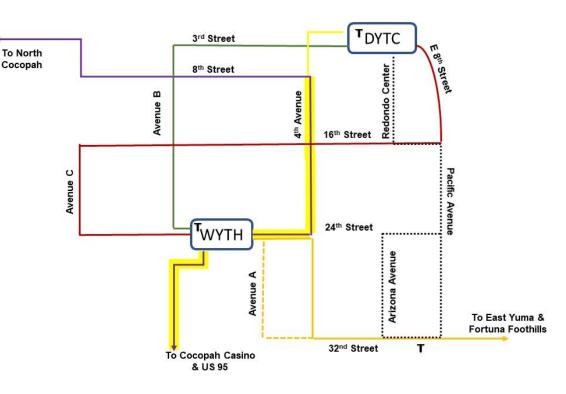
- Common timetable
- o Increase capacity for FLEX option on Quechan Reservation
- Extend additional trips to Andrade Port of Entry and/or El Centro
- Yellow 95 Capacity Increase
 - $\circ~$ Add PM trip to accommodate student ridership on school days

EAST SIDE SERVICE REDESIGN

- Consolidate Orange 2 and Brown 3 into a common line
 - Fixed route coverage between West Yuma transit hub and Foothills Branch Library via 32nd Street and the AWC/NAU/UA campus.
- Convert Gold 8 to I-8 Express to Downtown Yuma
 - Key stops in Wellton, Ligurta, Foothills Branch Library, South Fortuna Road, AWC/NAU/UA campus, and 16th Street.
 - Operate via E 16th Street and Redondo Center Drive to DYTC.
- Expand FLEX zone coverage in East Yuma and Fortuna Foothills
 - First-last mile feeder connections to local DYTC Orange 2 & Gold 2X fixed routes within a 48square mile zone bounded north-south by 24th and 32nd Streets, and east-west by Avenues AWU/NAU/UA 1-8 T Campus 3E and 15E East 24th Street WYTH Avenue Phone app-based "e-hail" on-demand service 1-8 To Ligurta & Wellton South Avenue 32nd Street Cielo Verde З Т Foothills A fresh product design may stimulate Walmar Branch T Library ridership by improving connectivity **FLEX** Zone South Orange 2 15E and reducing transit travel times. Gold 2X E County 14th Street

CENTRAL YUMA "DUAL-HUB" GRID NETWORK

- Provide high-frequency transit connection between Downtown and West Yuma transit centers on 4th Avenue
 - Shift Purple 6 from Avenue A to 4th Avenue between 8th and 24th Streets
 - Coordinate Yellow 95 and Purple 6 schedules between 8th Street and WYTH
 - Upgrade frequency to 15 minutes south of 8th Street
 - Upgrade frequency to 30 minutes on 8th Street to North Cocopah with FLEX option on Reservation
- Focus capital improvements at 12 priority locations
 - West Yuma Transit Hub (WYTH) expand on-street presence on W 26th Street – currently the busiest stop in the YCAT system
 - Downtown Yuma Transit Center (DYTC) under development
 - Six southbound bus stops on 4th Avenue at 3rd, 8th, 10th, 16th, 19th, and 24th Streets
 - $\circ~$ Two northbound bus stops on 4th Avenue at 18th and 24th Streets
 - $\circ~$ Two westbound bus stops on 24th Street at Avenue A and 21st Drive
- Replace Green 4/4A loop circulator with a grid network:
 - $\circ~$ East-west lines on 3rd/8th, 16th, 24th and 32nd Streets
 - North-south coverage on Pacific Avenue and Avenue B



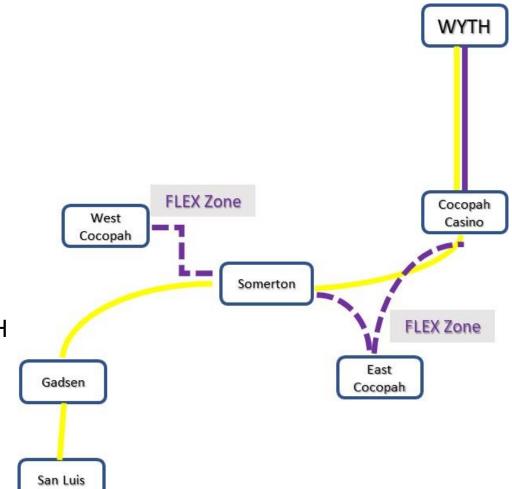
Applies industry best practices to YCAT service design.

Focuses fixed route resources in higher density area

244^{Short Range Transit Plan}

- Coordinate Purple 6 and Yellow 95 schedules
 - o 15-minute trunk line between WYTH and Somerton via Cocopah Casino
 - o 30-minute branch service to West Cocopah and East Cocopah Reservation
 - o 30-minute branch service to Gadsden and San Luis
 - Continue selected trips via AWC San Luis Center, ACCT Call Center
- Maintain connectivity between North, East and West Cocopah Reservation lands
 - Improve frequency to 30 minutes
 - Expand FLEX option on Reservation
- Replace Silver 9 with Yellow 95 Orange 2 connection at WYTH
 - o Greater travel flexibility for San Luis, Gadsden and Somerton students

Improves service frequency for many YCAT customers. Improves customer travel experience by balancing passenger loads between existing routes. Invests resources in YCAT's most successful fixed route market.



. IBI

ON-DEMAND/CONSUMER CHOICE – PILOT PROGRAM

Expand mobility options where gaps exist in the transit network and to locations not easily served by fixed-route transit (First-Last Mile solutions).

Pilot with one or more non-dedicated service providers. Customers can book trips right from their smartphone, instantly—or call in for reservation service. Cost effectiveness and enhanced customer experience borne out by analysis and peer experience.

Why and When MoD services are implemented:

- When regular service is not available (late nights & weekends)
- Extend service to lower-density suburban & rural areas Foothills
- Provide better connections to higher capacity transit services
- Potential to replace lower productive routes
- Destination specific MCAS & YPG
- O Supplement OnCall / Paratransit service



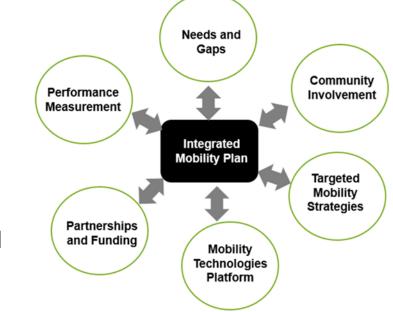


DIALOGUE – A Shared Vision for YCAT - SRTP

Your Thoughts?


- Possible Service Enhancements?
- On Demand/Consumer Choice Pilot Program?
- Fare Policy: Current fares?
 - Fare/subsidy for On-Demand Pilot fare policy to influence travel behavior
- Technology: Real-time customer information, mobile payment options?

TARGETED MOBILITY SOLUTIONS?









SHORT RANGE TRANSIT PLAN

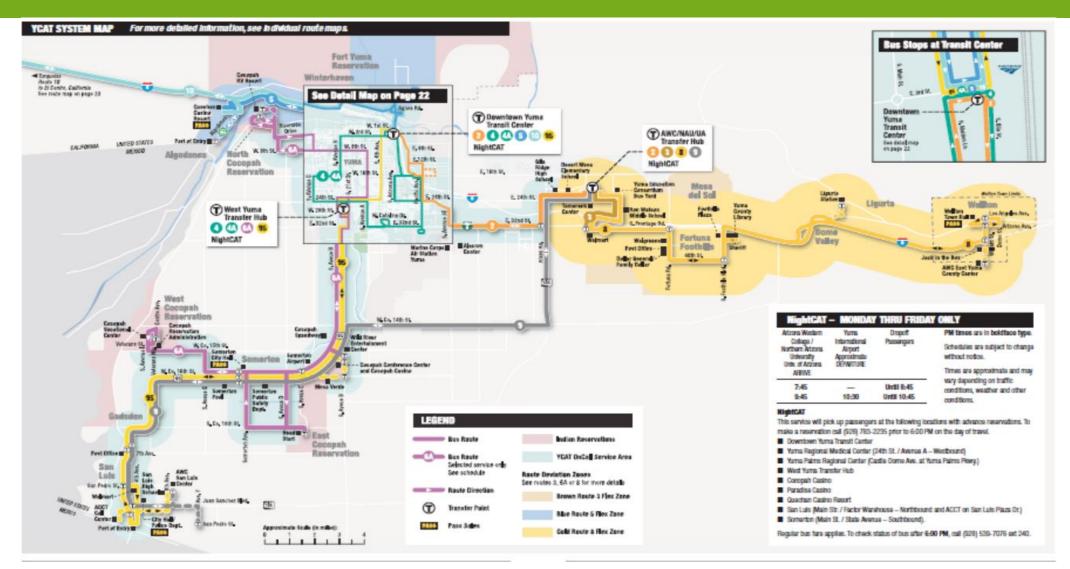
THANK YOU



December 2020

Yuma County Area Transit (YCAT)

BI



Fares

Fare Type	Adult Fare	Discount Fare
Cash	\$2.00	\$1.00
Deviation (Routes 3, 6A, 5, 8, 10 in El Centro)	\$2.00	\$2.00
Route 10 Cash only	\$2.00	\$2.00
Day pass	\$5.00	\$2.50
10-Ride Pass	\$17.50	\$7.50
31-day pass	\$60.00	\$30.00
Child (age 5 & under) – up to four	NA	Free
Child (age 5 & under) – fifth or more	NA	\$1.00
AWC/NAU/UA	Free w/ ID	Free w/ ID
Cocopah Tribal member	Free w/ ID	Free w/ ID
High School	NA	Free w/ ID
Class Pass	NA	\$45.00

Fare Type	Fare
One-way	\$4.00
10-Ride Pass	\$35.00
YCAT Pass Upgrade	\$2.00
Buddy Fare (5+ traveling together)	\$2.00 per person
Transfer from Fixed Route	Free
Personal Care Attendant	Free
Child under 5 years old (up to four)	Free
Child under 5 years old (fifth or more)	\$2.00

OnCall

Fixed Route

ΙΒΙ

250^{6 hort Range Transit Plan}

Appendix C: Compiled Boardings and Alightings by Route and Direction

Route 2 Orange - East Yuma Weekday Boardings and Alightings - WESTBOUND July 2019 - February 2020

July 2019 - February 2020									En	om 7 ob i	@ 6:50 am																																				
-	-	Total			27 AM			6:53 AM		6:57 AM		7:53 AM		_	7:57 AM		8:57 AM			9:57 AM			10:57 AM		- 1	11:57 AM			12:57 PM		1:57 PM				:57 PM	3:53 PM				3:57 PM			4:57 PM			5:57 PM	
Bus Stop	ON		LOB		OFF	LOB	ON		OB ON				OFF LC	во				0FF	LOB			LOB			LOB			08	0N 0		ON	1:57 PM	LOB			ов	0N 0			3:57 PIV	LOB	ON	4:57 PINI OFF				LOB
AWC NAU UA PARKING LOT	33		33			0			1		1		0	3		3	4		4	1		1	5		5	4		4	3	3	2		2	2		2			4	-	4	2		2	2		2
24TH ST @ GILA RIDGE HS	3	0	36			0			1	0	2			0	0	3	0	0	4	0	0	1	0	0	5	0	0	4	0 0	3	0	0	2	1	0	3			0	0	4	0	0	2	0	0	2
ARABY RD @ 24TH ST	0	0	36			0			0	0	2		0	0	0	3	0	0	4	0	0	1	0	0	5	0	0	4	0 0	3	0	0	2	0	0	3			0	0	4	0	0	2	0	0	2
32ND ST @ ARABY RD	1	2	35			0			0	0	2			1	0	4	0	0	4	0	0	1	0	0	5	0	0	5	0 0	3	0	0	2	0	0	3			0	0	4	0	1	1	0	0	2
32ND ST @ AVE 6E	0	0	35			0			0	0	2		0	0	0	4	0	0	4	0	0	1	0	0	6	0	0	4	0 0	3	0	0	2	0	0	3			0	0	4	0	0	1	0	0	2
32ND ST @ BLUE DIAMOND RV	0	0	35			0			0	0	2		0	0	0	4	0	0	4	0	0	1	0	0	6	0	0	4	0 0	3	0	0	2	0	0	3			0	0	4	0	0	1	0	0	2
32ND ST @ AVE 5.5E	0	0	35			0			0		-			0	0	4	0	0	4	0	0	1	0	0	6	0	0	5	0 0	3	0	0	2	0	0				0	0	4	0	0	1	0	0	2
32ND ST @ AVE SE	1	1	35			0			0		1			0	0	4	0	0	4	0	0	1	0	0	6	0	0	5	0 0	3	0	0	2	0	0				1	0	5	0	0	1	0	0	2
32ND ST @ SOAR AVE	0	0	36			0			0					0	0	4	0	0	4	0	0	1	0	0	6	0	0	5	0 0	3	0	0	2	0		3			0	0	5	0	0	1	0	0	2
32ND ST @ AVE 4E	0	0	36			0			0					0	0	4	0	0	4	0	0	1	0	0	6	0	0		0 0) 3	0	0	2	0		3			0	0	5	0	0	1	0	0	2
32ND ST @ AVE 3.5E	0	0	36			0			0					0	0	4	0	0	4	0	0	1	0	0	6	0	0	5	0 0) 3	0	0	2	0		3			0	0	5	0	0	1	0	0	2
32ND ST @ SHORTWAY	0	0	36			0			0					0	0	4	0	0	4	0	0	1	0	0	6	0	0	5	0 0) 3	0	0	2	0	0				0	0	5	0	0	1	0	0	2
AVE 3E @ 32ND ST	0	0	36			0			0				0	-	0	4	0	0	4	0	0	1	0	0	6	0	0	5	0 0	3	0	0	2	0	0				0	0	5	0	0	1	0	0	2
AVE 3E OPP PALO VERDE 24TH ST @ AVE 3E	0	0	36 36			0			0					0	0	4	0	0	4	0	0	1	0	0	6	0	0	-	0 0) 3	0	0	2	0	0				0	0	5	0	0	1	0	0	2
	0	0	36			0			0					0		4	0		1	0		1	0	0	6	0		-			0		2	0	-				1		\$	0		1	0		2
24TH ST @ AVE 2.5E 24TH ST @ FOOD BANK	0	0	36			0			0					0		4	0		1	0		1		0	6	0		-	0 0		0		2	0	0				0		\$	0		1	0	0	2
24TH ST @ FOOD BANK 24TH ST OPP MELODY IN	0	5	30			0			0					0		4	0			0	0	1	0	0	6	0	0	-	0 0		0		2	0	1				0	0	,	0		1	0		2
PACIFIC AVE @ 24TH ST	0	2	29			0								0		3	0	0		0	0	1	0	0	٥ د	0	0		0 0	, ,	0	0	2	0						0	1	0		0	0		1
PACIFIC AVE @ GILA RIDGE RD	0	1	28			0										3	0	0	4	0	0	1	0	0	6	0	0	5	0 0	, ,	0	0	,	0	0	2			ů	1	,	0	0	.1	0	0	1
ATLANTIC AVE @ 14TH ST	9	11	27			0									1	2	0	1	3	0	1	0	0	1	5	1	2	4	0 1	. 1	1	1	3	1	0	3	2 (2	1	0	4	2	0	1	1	2	0
16TH ST @ PANDA EXPRESS	3	3	27	0	0	0	1	0	1	0	1	0	0 0	0		2	0	0	3	0	o	0	0	ō	5	0	1	3	0 0	1	0	0	3	0	0	2		2	0	0	4	0	0	1	1	0	0
CASTLE DOME AVE @ YUMA PALMS	1	1	27	0	0	0	0	0	0	0	1	0	0 0	0	0	2	0	0	3	0	0	0	0	0	5	0	0	3	0 0	0	0	0	3	1	0	3	0 1	2	0	0	4	0	0	1	0	0	0
CASTLE DOME AVE OPP SHILOH INN	1	0	28	0	0	ō	0	0	0	0	1	0	0 0	0	0	2	0	0	3	0	0	0	1	ō	5	0	0	3	0 0	0	0	0	3	o	0	3	0 0	2	0	0	4	0	0	1	o	0	0
CASTLE DOME AVE @ GREYHOUND	18	4	41	0	0	0	0	1	0	0	1	0	0 0	0	0	2	0	0	3	1	0	1	0	0	5	1	0	4	3 (3	3	0	5	1	1	3	2 (4	2	1	5	3	1	3	2	0	2
GISS PKWY @ 7TH ST	0	0	41	0	0	0	0	0	0	0	1	0	0 0	0	0	2	0	0	3	0	0	1	0	0	5	0	0	4	0 0	3	0	0	5	0	0	3	0 0	4	0	0	5	0	0	3	0	0	2
GISS PKWY @ GILA ST	0	7	35	0	0	0	0	0	0	0	1	0	0 0	0	0	2	0	3	0	0	0	1	0	4	2	0	0	4	0 0	3	0	0	5	0	0	3	0 0	4	0	0	5	0	0	3	0	0	2
3RD ST @ GILA ST (DTC)		35	0		0	0	0	0		1	. 0		0 0		2	0		0	0		1	0		1	0		4	0	3	. 0		5	0		3	0		. 0	1	5	0	1	3	0		2	0
Total	73	73		0	0		1	1	3	3		0	0	4	4		4	4		2	2		7	7		8	8		6 6	5	7	7		6	6		4 4	ı	8	8		7	7		6	6	

Route 2 Orange - East Yuma Weekday Boardings and Alightings - EASTBOUND July 2019 - February 2020

					nb @ 6:15 a			nb @ 7:15			95nb @ 7																																														
Bus Stop	ON	Total OFF	LOB		20 AM	08		:20 AM OFF	LOB	ON	7:40 AI	VI LOB	ON	8:20 A	VI LOB	ON	9:20 A		ON	10:20 OFF				20 AM	LOB	0N 1	2:20 PN 0ff	VI LOB	ON	1:20 Pl OFF	M LOB	ON	2:20 F		ON	3:20 OFI				20 PM	LOB	ON	5:20 F				20 PM	LOB		:40 PM	LOB	ON	7:15 PM	LOB	ON	8:10 PN OFF	A
3RD ST @ GILA ST (DTC)	44	011	44	2		_	4		4	1	_	1	6		6	-	_	3	_	_	4	_	4		-	3		3	-			3	_	3	-			_	3		3	2		2		1			1		1	1		1	0		<u> </u>
GISS PKWY @ 7TH ST	0	0	44		0	2		0	4	0	0	1	0	0	6	0	0	3	0	0	4			0	4	0	0	3	0	0	2	0	0	3	0	0	4			0	3	0	0	2			0	1	0	0	1	0	0	1	0	0	
12TH ST @ CASTLE DOME AVE	4	19	30	0	ō	2	0	1	3	0	1	0	0	1	5	0	1	2	1	2	3		0	3	1	1	1	3	1	2	1	0	1	2	0	2	3		1	2	2	0	1	1		0	1	0	0	0	1	0	0	1	ō	0	
12TH ST @ HARKINS	2	4	28	0	ō	2	0	0	3	0	0	0	0	0	5	0	1	1	0	0	3		0	0	1	0	1	2	0	0	1	0	0	2	1	0	3		1	0	3	0	0	1		0	ō	0	0	1	0	0	1	0	ō	0	
PACIFIC AVE OPP 14TH ST	2	5	26	0	0	2	1	0	4				0	0	5	0	0	1	0	0	з		0	0	1	0	1	1	0	1	0	0	1	1	0	1	3		1	1	3	0	0	1													
ATLANTIC AVE @ 14TH ST	7	13	20	0	1	1	1	1	4				1	0	6	0	1	0	0	2	1		0	1	0	0	1	0	1	0	1	1	2	0	0	1	2		1	1	3	2	2	1													
PACIFIC AVE @ 16TH ST	0	3	17	0	0	1	0	1	3				0	1	5	0	0	0	0	0	1		0	0	0	0	0	0	0	0	1	0	1	-1	0	0	2		0	0	3	0	0	1													
PACIFIC AVE @ 20TH ST	0	0	17	0	0	1	0	0	3				0	0	5	0	0	1	0	0	1		0	0	0	0	0	0	0	0	1	0	0	-1	0	0	2		0	0	3	0	0	1	L												
24TH ST @ PACIFIC AVE	2	0	19	0	0	1	0	0	3				0	0	5	0	0	1	0	0	1		0	0	0	0	0	0	0	0	1	2	0	1	0	0	2		0	0	3	0	0	1	L												
24TH ST @ MELODY LN	7	0	26	1	0	2	1	0	4				2	0	7	1	0	1	1	0	2		0	0	0	1	0	1	0	0	1	0	0	1	0	0	2		0	0	3	0	0	1													
24TH ST @ ENGLER AVE	3	0	29	0	0	2	0	0	4				0	0	7	2	0	3	0	0	2		1	0	1	0	0	1	0	0	1	0	0	2	0	0	2		0	0	3	0	0	1													
24TH ST OPP AVE 2.5	0	0	29	0	0	2	0	0	4				0	0	7	0	0	3	0	0	2		0	0	1	0	0	1	0	0	1	0	0	2	0	0	2		0	0	3	0	0	1													
AVE 3E @ 24TH ST	0	0	29	0	0	2	0	0	4				0	0	7	0	0	3	0	0	2		0	0	1	0	0	1	0	0	1	0	0	2	0	0	2		0	0	3	0	0	1	1												
AVE 3E @ PALO VERDE ST	0	0	29	0	0	2	0	0	4				0	0	7	0	0	3	0	0	2		0	0	1	0	0	1	0	0	1	0	0	2	0	0	2		0	0	3	0	0	1	1												
32ND ST @ AVE 3E	0	0	28	0	0	2	0	0	4				0	0	7	0	0	3	0	0	2		0	0	1	0	0	1	0	0	1	0	0	2	0	0	2		0	0	3	0	0	1	L												
32ND ST @ AVE 3.5E	0	0	28	0	0	2	0	0	4				0	0	7	0	0	3	0	0	2		0	0	1	0	0	1	0	0	1	0	0	2	0	0	2		0	0	3	0	0	1													
32ND ST @ AVE 4E	0	0	28	0	0	2	0	0	4				0	0	7	0	0	3	0	0	2		0	0	1	0	0	1	0	0	1	0	0	2	0	0	2		0	0	3	0	0	1													
32ND ST @ ROADRUNNER LN	0	0	28	0	0	2	0	0	4				0	0	7	0	0	3	0	0	2		0	0	1	0	0	1	0	0	1	0	0	2	0	0	2		0	0	3	0	0	1													
32ND ST @ AVE SE	0	0	28	0	0	2	0	0	4				0	0	7	0	0	3	0	0	2		0	0	1	0	0	1	0	0	1	0	0	2	0	0	2		0	0	3	0	0	1	L												
32ND ST @ AVE 5.5E	0	0	28	0	0	2	0	0	4				0	0	7	0	0	3	0	0	2		0	0	1	0	0	1	0	0	1	0	0	2	0	0	2		0	0	3	0	0	1	L												
32ND ST @ COUNTRY ROADS BL	0	0	28	0	0	2	0	0	4				0	0	7	0	0	3	0	0	2		0	0	1	0	0	1	0	0	1	0	0	2	0	0	2		0	0	3	0	0	1	L												
32ND ST @ AVE 6E	0	0	28	0	0	2	0	0	4				0	0	7	0	0	3	0	0	2		0	0	1	0	0	1	0	0	1	0	0	2	0	0	2		0	0	3	0	0	1	L												
ARABY RD @ 32ND ST	1	0	29	1	0	3	0	0	4				0	0	7	0	0	3	0	0	2		0	0	1	0	0	1	0	0	1	0	0	2	0	0	2		0	0	3	0	0	1	1												
24TH ST @ ARABY RD	0	0	29	0	0	3	0	0	4				0	0	7	0	0	3	0	0	2		0	0	1	0	0	1	0	0	1	0	0	2	0	0	2		0	0	3	0	0	1	1												
24TH ST @ COLLEGE AVE	0	3	26	0	1	2	0	1	3				0	•	7	0	0	3	0	•	2		0	0	1	0	0	1	0	0	1	0	0	2	0	•	1		0	1	2	0	0	1	1												
AWC NAU UA PARKING LOT		26	0		2	0		3	0					7	0		3	0		2	c			1	0		1	0		1	0		2	0		1	0			2	0		1	0	0												
Total	75	75		4	4		7	7		1	1		9	9		6	6		6	6			5	5		5	5		4	4		7	7		6	6		:	7	7		4	4			1	1		1	1		1	1		0	0	

Route 3 Brown - Fotuna Foothills Shuttle

Weekday Boardings and Alightings July 2019 - February 2020

Bus Stop		Total			6:55 AM			7:57 AM			3:57 AM			:57 AM			:57 AM			57 AM			7 PM		1:57 P			2:57 PM			57 PM			:57 PM			:57 PM
-	ON	OFF	LOB	ON	OFF	LOB	ON	OFF	LOB	ON			ON	OFF	LOB			LOB					DFF LC	_	OFF	LOB	ON		LOB	ON	OFF	LOB	ON	OFF	LOB	ON	OFF LOB
AWC NAU UA PARKING LOT	25	0	25				2		2	1		1	2		2	2		2	3			2				3	4		4	0		0	4		4	2	2
24TH ST @ TAMARACK CENTER	1	1	25				0	0	2	0		1	0	0	2	0	0	2	0		-		0 2		1	2	0	0	4	1	0	1	0	0	4	0	0 2
24TH ST @ OTONDO DR	0	0	25				0	0	2	0	0	1	0	0	2	0	0	2	0			-	0 2		0	2	0	0	4	0	0	1	0	0	4	0	0 2
24TH ST @ VISTA DE CASTILLO	0	0	25				0	0	2	0	0	1	0	0	2	0	0	2	0				0 2		0	2	0	0	4	0	0	1	0	0	4	0	0 2
AVENUE 9E @ 24TH ST	0	1	24				0	0	2	0	0	1	0	0	2	0	0	2	0		3		0 2		0	2	0	0	4	0	0	1	0	1	3	0	0 2
AVENUE 9E @ 28TH ST	0	0	24				0	0	2	0	0	1	0	0	2	0	0	2	0		3		0 2		0	2	0	0	4	0	0	1	0	0	3	0	0 2
AVENUE 9E @ 31ST ST	0	0	24				0	0	2	0	0	1	0	0	2	0	0	2	0		3	-			0	2	0	0	4	0	0	1	0	0	3	0	0 2
32ND ST @ AVENUE 8E	4	5	23				0	2	0	4	0	5	0	-	2	0	0	2	0		3		0 2		0	2	0	U	4	0	0	1	0	2	1	0	1 1
S FRONTAGE @ DESERT AIR	1	1	23				0	0	0	0	0	5	0	0	2	0	0	2	0		3	-	0 2		0	2	1	1	4	0	0	1	0	0	1	0	0 1
S FRONTAGE @ AVENUE 9E	0	0	23				0	0	0	0	0	5	0	0	2	0	0	2	0		3	-	0 2		0	2	0	0	4	0	0	1	0	0	1	0	0 1
S FRONTAGE @ WESTWIND	0	0	23				0	0	0	0	0	5	0	0	2	0	0	2	0		3		0 2		0	2	0	0	4	0	0	1	0	0	1	0	0 1
S FRONTAGE @ FORTUNA RD	1	1	23				0	0	0	0	0	5	0	0	2	0	0	2	0		3		0 2		0	2	1	1	4	0	0	1	0	0	1	0	0 1
FORTUNA ROAD @ 35TH PLE	0	0	23				0	0	0	0		5	0	0	2	0	0	2	0				0 2		0	2	0	0	4	0	0	1	0	0	1	0	0 1
FORTUNA ROAD @ 38TH PL	0	0	23				0	0	0	0	0	5	0	0	2	0	0	2	0		3		0 2		0	2	0	0	4	0	0	1	0	0	1	0	0 1
40TH ST @ FORTUNA RD	0	0	23				0	0	0	0	0	5	0	0	2	0	0	2	0		3		0 2		0	2	0	0	4	0	0	1	0	0	1	0	0 1
40TH ST OPP SCOTTSDALE	0	0	23				0	0	0	0	0	5	0	0	2	0	0	2	0		3		0 2		0	2	0	0	4	0	0	1	0	0	1	0	0 1
40TH ST @ AVENUE 12E	0	0	23				0	0	0	0	0	5	0	0	2	0	0	2	0		3		0 2		0	2	0	0	4	0	0	1	0	0	1	0	0 1
40TH ST opp BONNIE AVE	0	0	23				0	0	0	0	0	5	0	0	2	0	0	2	0			-	0 2		0	2	0	0	4	0	0	1	0	0	1	0	0 1
40TH ST OPP CASSIDY DR	0	0	23				0	0	0	0	0	5	0	0	2	0	0	2	0				0 2		0	2	0	0	4	0	0	1	0	0	1	0	0 1
FOOTHILLS BLVD @ 40TH ST	0	1	22				0	0	0	0	0	5	0	0	2	0	0	2	0		3		0 2		0	2	0	1	3	0	0	1	0	0	1	0	0 1
FOOTHILLS BLVD @ 38TH PL	0	0	22				0	0	0	0	0	5	0	0	2	0	0	2	0				0 2		0	2	0	0	3	0	0	1	0	0	1	0	0 1
FOOTHILLS BLVD @ TIFFANY	0	2	20				0	0	0	0	0	5	0	0	2	0	0	2	0		3		0 2		0	2	0	1	2	0	0	1	0	1	0	0	0 1
FOOTHILLS BLVD @ 34TH ST	0	0	20				0	0	0	0		5	0	0	2	0	0	2	0		3		0 2		0	2	0		2	0	0	1	0	0	0	0	0 1
YUMA COUNTY LIBRARY FOOTHILLS	0	10	10					0	0		2	3		2	0		0	2		2	1		1 1		0	2	0		1		1	0		0	0		1 0
EAST TO WELTON	0	3																									0		0								
				-		-																					-	3:55 PM	_								
WEST FROM WELTON	4	0	4	3	0	3																-					1		1	-							
YUMA COUNTY LIBRARY FOOTHILLS		0	18	0	0	3	0		0	0		3	0	0	0	0		2	0		1	1	0 2			4	1	0	2	1		1	2	0	2		
FOOTHILLS BLVD @ S FRONTAGE	2	0	20	1	0		0	0	0	0			0		0	0	0	2	0		1				0	4	1	-	3	0	0	1	0		2		
FOOTHILLS BLVD @ TIFFANY	1	0	21	1		5	0	0	0	0		3	0	0	0	0	0				1				0	4	0		3	0	0	1	0	0	2		
FOOTHILLS BLVD @ 38TH PL 40TH ST @ FOOTHILLS BLVD	1	0	22 23	1	0	6 7	0	0	0	0	0	3	0	0	0	0	0	2	0		1		o : o ;		0	4	0	0	3	0	1	1	0	0	2		
						7	0	0	0		0	2	0	0		0			0							4	1	0	4		0				2		
40TH ST @CASSIDY DR	0	0	23	0	0			0		0		2			0		0	2			1				0			U		0		0	0	0			
40TH ST @ AVENUE 12E	0	0	23	0	0	7	0	U	0	0	0	3	0	0	0	0	0	2	0		1		0 2		0	4	0	U	4	0	0	0	0	0	2		
40TH STREETSCOTTSDALE DRIVE	0	0	23	0	0	7	0	U	0	0		3	0	0	0	0	0	2	0		1		0 2		0	4	0		4	0	0	0	U	0	2		
FORTUNA RD @ 40TH ST	0	0	23	0	0	7	0	U	0	0		3	0	0	0	0	0	2	0				-		0	4	0		4		0	0	0		2		
FORTUNA ROAD @ 38TH PL	0	1	22	0	0	7	0		0	0		3	0	0	0	0	0	2	0		1		0 2		0	4	0		3	0	0	0	0	0	2		
FORTUNA ROAD @ 35TH PLE	2	1	23	0	0	7	1	0	1	0		3	0	0	0	0	0	2	0				0 2		0	4	1		3	0	0	0	0	0	2		
S FRONTAGE @ FORTUNA RD	1	0	24	1	0	8	0	U	1			3	0	0	0		0	2	0		-		0 2		0	4	-		3	0	0	0	0	0	2		
32ND ST @ AVENUE 8E	2	2	24	0	1	7	0		1	0		3	0	0	0	0	0	2	0		-	-	0 2		0	4	1		3	1	0	1	0	0	2		
AVENUE 9E @ 31ST ST	0	0	24	0	0	7	0	0	1	0		3	0	0	0	0	0	2	0				0 2		0	4	0		3	0	0	1	0	0	2		
AVENUE 9E @ 28TH ST	0	0	24	0	0	7	0	0	1	0		3	0	0	0	0	0	2	0				0 2		0	4	0		3	0	0	1	0	0	2		
24TH ST @ AVENUE 9E	1	0	25	0	0	7	1	0	2	0	0	5	0	0	0	0	U	2	0		1		0 2		0	4	0		3	0	0	1	0	0	2		
24TH ST OPP VISTA DEL CASTILLO	0	0	25	0	0	7	0	0	2	0		3	0	0	0	0	0	2	0		1	0	0 2		0	4	0		3	0	0	1	0	0	2		
24TH ST @ YUMA EDU CON	2	2	25	0	0	7	0	0	2	0		3	0	0	0	0		2	1		2	1	1 2		0	4	0		3	0	0	1	0	1	1		
24TH ST @ OTONDO DR	2	3	24	0	0	7	1	0	3	0		1	0	0	0	1		3	0		2		0 2		0	4	0		3	0	0	1	0	1	0		
AWC NAU UA PARKING LOT	0	24	0		7	0		3	0		1	0		0	0		3	0		2	0		2 (4	0		1	2		1	0		0	0		
Total	59	59		8	8		5	5		5	5		2	2		3	3		4	4		4	4	5	5		12	12		3	3		6	6		2	2

Route 4 Green - Central Yuma Circulator

Weekday Boardings and Alightings - CLOCKWISE

July	2019 -	February	2020
------	--------	----------	------

Bus Stop		Total			6:53am			7:53			:53 AM			9:53 AM			10:53 AN			1:53 AM			12:53 PM			1:53 PM			53 PM		3:53			4:53 PI			5:53 PM			6:53 PM	
	ON	OFF	LOB	ON	OFF	LOB	ON	OFF	LOB	ON	OFF	LOB	ON	OFF	LOB	ON	OFF	LOB	ON	OFF	LOB	ON	OFF	LOB	ON		LOB	-	OFF LC		_		ON	OFF	LOB	ON	OFF	LOB	ON	OFF	LOB
26TH ST @ 23RD AVE (WYTH)	47		47	6		6	4		4	3		3	4		5	3		4	3		5	4		5	2		3	7				6	2		3	3		4	1		2
24TH ST @ AVE B	0	0	47	0	0	6	0	0	4	0	0	3	0	0	5	0	0	4	0	0	5	0	0	5	0		3	0		8 0			0	0	3	0	0	4	0	0	2
24TH ST @ 34TH DR	0	1	46	0	0	6	0	0	4	0	0	3	0	0	5	0	0	4	0	0	5	0	0	5	0	0	3	0	1				0	0	3	0	0	4	0	0	2
24TH ST @ 37TH AVE	0	1	45	0	0	6	0	0	4	0	0	3	0	0	5	0	0	4	0	1	4	0	0	5	0	0	3	0	0	0			0	0	3	0	0	4	0	0	2
AVE C @ 24TH ST	1	0	46	0	0	6	0	0	4	0	0	3	0	0	5	0	0	4	0	0	4	0	0	5	1	0	4	0	0	0	0		0	0	3	0	0	4	0	0	2
AVE C @ 21ST LN	1	1	46	1	0	7	0	1	3	0	0	3	0	0	5	0	0	4	0	0	4	0	0	5	0	0	4	0	0	0	0		0	0	3	0	0	4	0	0	2
AVE C @ 20TH ST	1	6	42	0	4	4	0	0	3	0	0	3	0	0	5	0	0	4	0	0	4	0	0	5	0	0	4	0	1	5 0	0	6	1	1	3	0	0	4	0	0	2
AVE C @ 18TH ST	0	0	42	0	0	4	0	0	3	0	0	3	0	0	5	0	0	4	0	0	4	0	0	5	0	0	4	0	0	5 0	0	6	0	0	3	0	0	4	0	0	2
16TH ST @ AVE C	3	4	41	1	1	4	0	0	3	0	0	3	0	0	5	0	0	4	0	0	4	0	0	5	1	2	3	0	0	5 0	1	5	1	0	4	0	0	4	0	0	2
16TH ST @ 31ST DR	3	0	43	1	0	4	0	0	3	0	0	3	0	0	5	0	0	4	0	0	4	0	0	5	1	0	4	0	0	5 1	0	6	0	0	4	0	0	4	0	0	2
16TH ST @ ARCADIA LN	1	6	38	0	0	4	0	0	3	0	0	3	0	0	5	0	0	4	0	0	4	0	4	1	0	0	4	1	0	, o	2	4	0	0	4	0	0	4	0	0	2
AVE B @ 16TH ST	1	3	36	0	1	4	0	0	3	0	0	3	0	0	5	0	0	4	1	1	3	0	0	1	0	0	4	0	1	5 0	0	4	0	0	4	0	0	4	0	0	2
AVENUE B12TH STREET	0	0	36	0	0	3	0	0	3	ō	0	3	0	0	5	0	0	4	0	Ö	3	0	ō	1	0	0	4	0	0	5 0	0	4	0	0	4	0	0	4	0	0	2
AVE B @ DEL VALLE MHP	0	1	35	0	0	3	0	0	3	ō	0	3	0	0	5	0	0	4	0	Ö	3	0	ō	1	0	0	4	0	0	5 0	0	4	0	0	4	0	0	4	0	0	2
AVE B @ 8TH ST	2	1	36	0	0	4	1	0	3	0	0	3	0	0	5	0	0	4	0	0	4	0	0	1	0	0	4	0	0	5 0	1	3	0	0	4	0	1	3	0	0	2
AVE B @ IMMACULATE CON	1	0	36	0	0	4	0	0	3	0	0	3	0	0	5	0	0	4	1	0	4	0	0	1	0	0	4	0	0	5 0	0	4	0	0	4	0	0	3	0	0	2
AVE B OPP 5TH ST	3	7	32	0	0	4	2	0	5	0	0	3	0	2	3	0	2	2	1	1	4	0	0	1	0	0	4	0	1 :	5 0	1	3	0	0	4	0	0	3	0	0	2
3RD ST @ 24TH AVE	3	4	31	1	0	5	0	0	5	0	0	3	1	0	4	0	0	2	0	0	4	0	0	1	0	1	3	0	1	. 0	2	2	0	0	3	0	0	3	0	0	2
3RD ST @ 20TH AVE	1	0	32	0	0	5	0	0	5	0	0	3	0	0	4	0	0	2	0	0	4	0	0	1	0	0	3	0	0	1	0		0	0	3	0	0	3	0	0	2
3RD ST @ 17TH AVE	1	1	32	0	0	5	0	0	5	0	0	3	0	0	4	0	0	2	0	0	4	0	0	1	0	0	3	0	0	. 0	0	2	0	0	3	0	0	3	0	o	2
3RD ST @ 15TH AVE	8	4	35	0	0	5	1	0	6	1	0	4	1	0	5	0	0	2	0	1	3	2	0	3	0	0	3	0	1	1	1	3	0	0	3	1	0	4	0	0	2
3RD ST @ 13TH AVE	1	2	34	0	0	5	0	0	6	ō	0	4	0	0	5	0	0	2	0	0	3	0	0	3	0	0	3	0	0	s 0	0	2	0	0	3	0	0	4	0	0	2
3RD ST @ AVE A	0	2	32	0	-	5	0	-	6	0	-	4	0	0	5	0	0	2	-	-	2	0	0	3	0	-	3	0	0 3		-	2	0	-	3	0	-	4	0	-	2
3RD ST @ 8TH AVE	3	2	33	1	0	6	1	0	6	ō	0	4	1	0	5	0	0	2	0	0	3	0	ō	3	1	0	4	ō	0 .	2 0	0	2	0	0	3	0	0	4	0	0	2
3RD ST @ 6TH AVE	3	5	31		0	6	-	1	6	ō	1	~	-	0	5		0		0	0		2	1		0	0		0				2		0		0	0	,	0	1	1
GISS PKWY @ 4TH AVE	0	1	30	0	0	6	0	-	6	ō		4	0	0	5		0	2	0	0		2	0	3	0	0	2	0				2		0	2	0	0	3	0	-	0
	0	1		0		6	0	0	6	0	0	4	0		2	0	0	2	0	0	4	0	0	3	0	0	3	0				2	0	0	2	0	0	3	0	1	0
1ST AVE @ 3RD ST CITY HALL			28												4	0				-	3		-			-	3						0			0					
2ND ST @ 1ST AVE	0	1	28	0	0	6	0	0	5	0	0	4	0	1	4	0	0	2	0	0	3	0	0	3	0	0	3	0		. 0	0	2	0	0	2	0	0	3	0	0	0
2ND ST @ MAIN ST GILA ST @ 3RD ST (DTC)		1	27	0		6	-	-	5	0		3			4			2			3			3	1		3	0			2	1			2			3	0	0	0
	15	18	23	1	2		2	2			1	-	2	1	2	1	1	-	1	-	3	1	-			1	3	-	-	, 1	-		1	2		1	1	3	0		0
REDONDO CTR DR OPP FURNITURE	0	1	22	0	0	4	0	0	5	0	0	3	0	0	5	0	0	2	0	0	3	0	0	3	0	0	3	0	0 0	0 0	0	-	0	0	1	0	0	3			
REDONDO CTR DR OPP SOC SEC	3	4	21	0	0	4	0	1	4	0	0	3	0	0	4	0	0	2	1	0	3	0	0	2	0	0	3	1	1 (0 0	0	1	0	0	1	0	0	3			
16TH ST OPP REDONDO CTR	1	2	21	0	0	4	0	0	4	0	0	3	0	0	4	1	0	3	0	0	3	0	0	2	0	0	3	0	0 1	0 0	0	0	0	0	1	0	0	3			
16TH ST @ SUNRIDGE DR	1	2	19	0	0	4	0	0	4	0	0	3	0	0	4	0	0	2	0	0	3	0	1	1	0	0	2	0	0 0	0 0	0	0	0	0	1	0	0	3			
PACIFIC AVE @ 16TH ST	3	2	20	0	0	4	0	0	4	0	0	3	0	0	4	0	0	2	0	0	3	0	0	1	0	0	2	0	0 1	0 1	1	1	1	0	2	1	0	4			
PACIFIC AVE @ 20TH ST	0	0	20	0	0	4	0	0	4	0	0	3	0	0	4	0	0	2	0	0	3	0	0	1	0	0	2	0	0 0	0 0	0		0	0	2	0	0	4			
PACIFIC AVE @ 24TH ST	3	4	20	1	1	4	1	0	5	0	0	3	0	0	5	0	0	2	0	0	3	0	0	1	0	0	2	0	1 -	1 1	1	1	0	0	2	0	0	4			
PACIFIC AVE @ SAN MARCOS DR	0	1	19	0	0	4	0	0	5	0	0	3	0	0	5	0	0	3	0	0	3	0	0	1	0	0	2	0	0 -	1 0	1	0	0	0	2	0	0	4			
PACIFIC AVE @ PALO VERDE ST	2	4	17	0	0	4	0	1	4	0	0	3	0	0	4	0	0	2	0	0	3	0	0	1	0	0	2	0	0 -	1 0	0	1	0	0	2	0	0	4			
PACIFIC AVE @ WALMART	0	0	17	0	0	4	0	0	4	0	0	3	0	0	4	0	0	2	0	0	3	0	0	1	0	0	2	0	0 -	1 0	0	1	0	0	2	0	0	4			
YUMA INTERNATIONAL AIRPORT	0	0	17	0	0	4	0	0	4	0	0	3	0	0	4	0	0	2	0	0	3	0	0	1	0	0	2	0	0 -	1 0	0	1	0	0	2	0	0	4			
32ND ST @ PACIFIC AVE	8	7	19	0	0	4	1	1	4	1	1	3	1	1	4	1	1	2	0	0	3	1	1	1	0	0	2	0	0 -	1 1	1	1	1	1	2	1	0	4			
32ND ST @ FORTUNA AVE	0	1	18	0	0	4	0	1	3	0	0	3	0	0	4	0	0	2	0	0	3	0	0	1	0	0	2	0	0 -		0	1	0	0	2	0	0	4			
32ND ST @ CHIQUITA DR	1	0	19	0	0	4	0	0	3	0	0	3	0	0	4	1	0	3	0	0	3	0	0	1	0	0	2	0	0 -	1 0	0	1	0	0	2	0	0	4			
32ND ST @ ARIZONA AVE	0	0	19	0	0	4	0	0	3	0	0	3	0	0	4	0	0	3	0	0	3	0	0	1	0	0	2	0	0 -	1 0	0	1	0	0	2	0	0	4			
32ND ST @ CATALINA DR	1	2	18	0	0	4	0	0	3	0	0	3	0	0	4	0	0	3	0	0	3	0	0	0	0	0	2	0	0 -	1 0	1	0	0	0	2	0	0	4			
4TH AVE EXT @ 32ND ST	13	3	28	0	0	4	0	0	3	0	0	3	0	0	4	1	0	4	1	0	4	3	0	3	1	0	2	7	0	5 0	0	0	0	0	2	0	0	4			
32ND ST @ 4TH AVE	2	1	29	0	0	4	0	0	3	0	0	3	0	0	4	0	0	4	0	0	4	1	0	4	0	0	2	1	0	5 0	0	0	0	0	2	0	0	4			
32ND ST @ 8TH AVE (VHS)	22	1	51	0	0	4	0	0	3	0	0	3	0	0	4	0	0	4	1	0	5	5	0	9	7	0	9	6	0 1	2 1	0	1	1	0	3	1	0	5			
AVE A @ 32ND ST	5	4	52	0	1	3	0	1	2	0	0	3	0	0	4	0	0	4	1	0	5	2	0	11	1	0	10	1	0 1	2 0	0	1	0	0	3	0	0	5			
AVE A OPP KOFA HS	2	1	52	0	1	2	0	0	2	0	0	3	0	0	4	0	0	4	1	0	6	0	0	11	1	0	11	0	0 1	3 0	0	1	0	0	3	0	0	5			
AVE a @ 28TH ST	1	0	53	0	0	2	0	0	2	0	0	3	0	0	4	0	0	4	0	0	6	0	0	11	0	0	11	0	0 1	3 0	0	1	0	0	3	0	0	5			
AVE A @ WESTRIDGE DR	0	0	53	0	0	2	0	ō	2	ō	0	3	0	0	4	0	ō	4	0	0	6	0	ō	11	0	0	11	ō	0 1	3 0	0	1	0	0	3	0	0	4			
AVE A @ SW MED CENTER	0	1	53	0	0	2	0	0	2	0	0	3	0	0	4	0	0	4	0	0	6	0	0	11	0	0	11	0	0 1	2 0	0	1	0	0	3	0	0	4			
24TH ST @ AVE A	3	3	53	0	0	2	0	0	2	0	0	3	0	0	4	0	0	4	0	0	6	0	1	10	0	0	11	0	1 1	2 1	0	2	0	0	3	0	0	4			
24TH ST @ RIDGEVIEW DR	1	1	53	0	0	2	0	0	2	0	0	3	0	0	4	0	0	4	0	0	6	0	0	10	0	0	11	0	0 1		0	2	0	0	3	0	0	4			
24TH ST @ CAMINO ALAMEDA	0	0	53	0	0	2	0	ō	2	ō	0	3	0	0	4	0	0	4	0	0	6	0	ō	10	0	0	11	0	0 1	2 0	0	2	0	0	3	0	0	4			
21ST DR @ 24TH ST	0	1	52	0	0	2	0	0	2	ō	0	3	0	0	4	0	0	4	0	0	6	0	1	9	0	0	11	0	0 1	2 0	0	2	0	0	3	0	0	4			
26TH ST @ 23RD AVE (WYTH)		51	0		2	0		2	0		2	1		3	1		2	2		5	1		8	1			1		11		1	1		2	1		3	1			
Total	171	171		16	16		13	13		7	7		12	12		•	•		13	14		21	20		18	18		28	28	17	17			7		8	8		1	2	_
iotai	1/1	1/1		10	10		12	12		'	'		12	12		9	9		13	14		21	20		10	10		20	40	1/	1/		1	'		ð	ð		1	4	

Route 4A Green - Central Yuma Circulator Weekday Boardings and Alightings - COUNTER CLOCKWISE July 2019 - February 2020

Bus Stop		Total			6:58 AN	Л		7:58 AM		8	:58 AM		1	9:58 AM		1	0:58 AN	Л	1	1:58 AM		12	2:58 PM			1:58 PM			2:58 PM			3:58 PM		4	4:58 PM	
	ON	OFF	LOB	ON	OFF	LOB	ON	OFF	LOB	ON	OFF	LOB	ON	OFF	LOB	ON	OFF	LOB	ON	OFF	LOB	ON	OFF	LOB	ON	OFF	LOB	ON	OFF	LOB	ON	OFF	LOB	ON	OFF	LOB
26TH ST @ 23RD AVE (WYTH)	51		51	2		2	8		8	10		12	7		11	4		11	3		9	4		7	3		6	5		6	2		3	3		4
AVE B @ 24TH ST	10	9	51	0	0	2	0	0	8	0	0	12	0	0	11	0	0	11	6	5	10	0	0	7	0	0	6	2	2	6	2	1	3	0	1	3
24TH ST @ 21ST DR	0	1	50	0	0	2	0	0	8	0	0	12	0	0	11	0	0	11	0	1	9	0	0	7	0	0	6	0	0	6	0	0	3	0	0	3
24TH ST @ 18TH AVE	0	1	50	0	0	2	0	0	8	0	0	12	0	0	11	0	1	10	0	0	9	0	0	7	0	0	6	0	0	7	0	0	3	0	0	3
24TH ST @ YUMA REG MED CTR	0	5	44	0	0	2	0	0	8	0	0	12	0	1	10	0	3	7	0	1	8	0	0	7	0	0	6	0	0	7	0	0	3	0	0	3
AVE A @ YRMC GARAGE	1	1	44	0	0	2	0	0	8	0	0	12	0	0	10	1	0	8	0	0	8	0	1	6	0	0	6	0	0	7	0	0	3	0	0	3
AVE A OPP WESTRIDGE DR	0	0	44	0	0	2	0	0	8	0	0	12	0	0	10	0	0	8	0	0	8	0	0	6	0	0	6	0	0	7	0	0	3	0	0	3
AVE A OPP 28TH ST	0	0	44	0	0	2	0	0	8	0	0	12	0	0	10	0	0	8	0	0	8	0	0	6	0	0	6	0	0	7	0	0	3	0	0	3
AVE A @ KOFA HS DR	1	1	44	0	1	1	0	0	8	0	0	12	0	0	10	0	0	8	0	0	8	0	0	6	0	0	6	1	0	7	0	0	3	0	0	3
32ND ST @ AVE A	1	1	44	0	0	1	0	0	8	0	0	12	0	0	10	0	0	8	0	0	8	0	0	6	0	0	6	1	1	7	0	0	3	0	0	2
32ND ST @ 8TH AVE	1	1	44	0	0	1	0	0	8	0	0	12	0	0	10	0	0	8	0	0	8	0	0	6	0	0	6	0	0	7	1	0	4	0	0	2
4TH AVE EXT @ 32ND ST	0	1	43	0	0	1	0	0	8	0	0	12	0	0	10	0	0	8	0	0	8	0	0	6	0	0	6	0	0	7	0	0	4	0	0	2
CATALINA DR @ 4TH AVE	3	3	43	0	1	0	0	0	8	0	0	12	0	0	10	1	1	8	1	0	8	0	0	6	0	0	6	1	1	7	0	1	3	0	0	2
CATALINA DR @ CATALINA SQ	1	3	41	1	0	0	0	0	8	0	0	12	0	0	10	0	1	8	0	0	8	0	1	6	0	0	6	0	1	6	0	1	3	0	0	2
CATALINA DR OPP COUNTRY CLUB	1	2	40	0	0	0	0	1	7	0	0	12	0	0	10	0	0	8	0	0	8	1	1	6	0	0	6	0	0	6	0	0	3	0	0	2
32ND ST @ CATALINA DR	0	0	40	0	0	0	0	0	7	0	0	12	0	0	10	0	0	8	0	0	8	0	0	6	0	0	6	0	0	6	0	0	3	0	0	2
32ND ST @CHEVY LN	1	1	40	0	0	0	0	0	7	1	0	13	0	0	10	0	0	7	0	0	8	0	0	6	0	0	5	0	0	6	0	0	3	0	0	2
32ND ST @ CREST DR	3	1	42	0	0	0	1	0	8	1	1	13	1	0	11	0	0	7	0	0	9	0	0	6	0	0	5	0	0	5	0	0	3	0	0	2
YUMA INTERNATIONAL AIRPORT	5	6	41	0	0	0	2	1	9	0	0	13	0	0	11	1	0	8	0	2	7	0	0	6	0	0	5	0	0	5	0	1	2	1	1	2
PACIFIC AVE @ 32ND ST	1	2	41	0	0	0	0	0	9	0	0	13	0	0	11	0	0	8	0	1	6	0	0	6	0	0	5	0	0	5	0	0	3	0	0	2
PACIFIC AVE @ FAIRGROUNDS	0	2	39	0	0	0	0	0	9	0	1	12	0	0	11	0	0	8	0	0	6	0	0	6	0	0	5	0	0	5	0	0	3	0	0	2
PACIFIC AVE @PALO VERDE ST	1	0	40	0	0	0	0	0	9	0	0	12	0	0	11	0	0	8	1	0	7	0	0	6	0	0	5	0	0	5	0	0	3	0	0	2
PACIFIC AVE @ SAN MARCOS DR	0	1	39	0	0	0	0	0	9	0	0	12	0	0	11	0	0	8	0	0	6	0	0	6	0	0	5	0	0	5	0	0	3	0	0	2
24TH ST @ PACIFIC AVE	3	6	37	0	0	0	1	1	9	0	1	11	0	0	11	1	0	9	1	1	6	0	1	5	0	1	4	0	0	5	0	0	3	0	0	2
24TH ST @ OLIVIA AVE	1	1	37	0	0	0	0	0	9	0	0	11	0	0	11	0	0	9	0	0	6	0	0	5	0	0	4	0	0	5	0	0	3	0	0	2
24TH ST @ KENNEDY LN	1	1	37	0	0	0	0	0	9	0	0	11	0	0	11	0	0	9	0	0	6	0	0	5	0	0	4	0	0	5	0	0	3	0	0	2
24TH ST @ ARIZONA AVE	5	4	37	1	0	0	1	0	10	0	1	10	0	0	11	0	0	9	0	0	6	0	1	5	1	0	5	0	1	4	0	0	2	0	0	2
ARIZONA AVE @ 22ND ST	1	2	37	1	0	1	0	0	10	0	0	10	0	0	11	0	0	9	0	0	6	0	0	4	0	0	4	0	0	4	0	0	2	0	0	1
ARIZONA AVE @ 20TH ST	1	1	37	0	0	1	0	0	10	0	0	10	0	0	11	0	0	9	0	0	6	1	0	5	0	0	4	0	0	4	0	0	2	0	0	1
ARIZONA AVE @ 18TH ST	0	0	37	0	0	1	0	0	10	0	0	10	0	0	11	0	0	9	0	0	6	0	0	5	0	0	4	0	0	4	0	0	2	0	0	1
16TH ST @ ARIZONA AVE	1	1	37	0	0	2	0	0	10	0	0	10	0	0	11	0	0	9	0	0	6	0	0	4	0	0	4	0	0	4	0	0	2	0	0	1
REDONDO CTR DR @ 16TH ST	1	1	36	0	0	2	0	0	10	0	0	10	0	0	11	0	0	8	0	0	6	0	0	4	0	0	4	0	0	4	0	0	2	0	0	1
REDONDO CTR DR @ PLAZA CI	2	4	34	0	0	2	0	1	9	0	0	10	0	0	11	0	1	8	0	1	6	0	0	4	0	0	4	0	1	3	0	0	2	0	0	2
REDONDO CTR DR @ FURNITURE	1	0	34	0	0	2	0	0	9	0	0	10	0	0	11	0	0	8	0	0	6	0	0	4	0	0	4	0	0	4	0	0	2	0	0	2
GISS PKWY @ GILA ST	0	0	34	0	0	2	0	0	9	0	0	10	0	0	11	0	0	8	0	0	6	0	0	4	0	0	5	0	0	3	0	0	2	0	0	2
GILA ST @ 3RD ST (DTC)	22	14	43	1	1	2	1	1	9	2	1	11	2	1	11	2	1	9	2	1	7	2	1	6	4	2	6	3	1	5	3	1	4	1	1	2
GISS PKWY @ GILA ST	0	0	43	0	0	2	0	0	9	0	0	11 11	0	0	11	0	0	9	0	0	/	0	0	6	0	0	6	0	0	5	0	0	4	0	0	2
GISS PKWY @ 1ST AVE	0	1	42	0	0	2	0	0	9	0	0		0	0	11	0	0	8	0	0	/	0	0	6	0	0	5	0	0	5	0	0	4	0	0	2
3RD ST @ 4TH AVE 3RD ST @ 6TH AVE	1	2	41	0	0	2	0	0	9	0	1	10 10	0	0	11	0	0	8	0	0	7	0	0	6	0	0	5	0	0	5	0	0	4	0	0	2
3RD ST @ 8TH AVE	1	0	42	0	0	2	0	0	9	0	0	10	0	0	11 11	0	0	9	0	0	,	0	0	6	0	0	5	0	0	2	0	0	4	0	0	2
3RD ST @ AVE A	0	0	42	0	0	2	0	0	9	0	0	10	0	0	11	0	0	9	0	0	6	0	0	6	0	0	5	0	0	2	0	0	4	0	0	2
3RD ST @ 13TH AVE	0	1	42	0	0	3	0	0	9	0	0	10	0	0	11	0	0	9	0	0	6	0	0	6	0	0	5	0	0	5	0	0	4	0	0	2
3RD ST @ 15TH AVE	1	1	43	1	0	3	1	0	9	0	0	10	0	0	11	0	0	9	0	0	6	0	0	6	0	0	5	0	0	5	0	0	2	0	0	2
3RD ST @ 17TH AVE	2	2	43	0	0	4	0	0	9	0	0	10	0	0	12	0	0	9	0	0	6	0	0	6	0	0	5	0	0	4	0	0	2	0	0	1
3RD ST @ 20TH AVE	1	3	43 41	0	0	4	0	1	8	0	1	10	0	0	12	0	0	9	0	0	6	0	0	6	0	ő	5	0	0	4	0	0	3	0	0	1
3RD ST @ 24TH AVE	2	1	41	1	0	4	0	0	8	1	0	10	0	0	12	0	0	9	0	0	6	0	0	6	0	0	5	0	0	4	0	0	3	0	0	1
AVE B @ 4TH ST	0	1	42	Ô	0	4	0	0	8	0	0	10	0	0	12	0	0	9	0	0	6	0	0	6	0	0	5	0	0	4	0	0	3	0	0	1
AVE B @ BAIRD LN	2	1	42	0	0	4	1	0	9	0	0	10	0	0	12	0	0	9	0	0	6	0	0	6	0	0	5	0	0	4	0	0	3	0	0	1
AVE B @ 8TH ST	5	4	43	0	0	4	1	0	10	1	0	10	0	0	12	1	1	9	0	1	6	0	0	6	0	1	4	0	1	4	0	0	3	0	0	1
AVE B @ 12TH ST	2	2	43	ő	0	4	0	1	9	0	0	11	0	0	12	1	0	10	0	0	6	0	0	6	0	0	4	0	0	4	0	0	3	0	0	1
16TH ST @ AVE B	3	4	43	0	0	4	0	0	9	0	1	10	0	1	12	1	1	10	1	0	6	0	0	6	0	0	4	0	0	3	1	0	3	0	0	1
16TH ST @ ARCADIA LN	1	1	42	0	0	4	0	0	9	0	0	10	0	0	12	0	0	10	0	0	6	0	0	6	0	0	4	0	0	4	0	0	3	0	0	1
16TH ST @ 31ST DR	0	1	42	0	0	4	0	0	9	o	0	10	0	0	12	0	0	10	0	0	6	0	0	6	0	1	3	0	0	4	0	0	3	0	0	1
16TH ST @ SISH SK	5	6	41	1	3	2	0	1	8	0	1	9	0	0	11	1	0	10	1	0	7	0	0	6	2	0	5	0	0	4	0	0	3	0	0	1
AVE C @ 16TH ST	4	2	41	0	1	1	1	0	9	o	0	9	0	0	11	1	0	11	0	0	7	0	0	6	1	0	6	0	0	4	0	0	3	0	0	1
AVE C @ 18TH ST	0	2	40	0	0	1	0	1	8	0	1	8	0	0	11	0	0	11	0	0	7	0	0	6	0	0	6	0	0	4	0	0	3	0	0	1
AVE C @ 20TH ST	8	2	46	1	0	2	0	0	8	0	0	8	0	0	12	0	0	11	1	0	7	1	0	7	5	0	10	0	0	4	0	0	3	0	0	1
AVE C@ 21ST LN	1	1	46	0	0	2	0	0	8	0	0	8	0	0	12	0	0	11	0	0	7	0	0	6	0	0	10	0	0	4	0	0	3	0	0	1
24TH ST @ SONORA SUNSET	1	1	47	0	0	2	0	0	8	1	0	9	0	0	12	0	0	11	0	0	7	0	0	7	0	0	10	0	0	4	0	0	3	0	0	1
24TH ST @ 33RD ST	ō	Ō	47	0	0	2	0	0	8	0	0	9	0	0	12	0	0	11	0	0	7	0	0	7	0	0	10	0	0	4	0	0	3	0	0	1
24TH ST @ RIVER PARK APTS	0	1	46	0	0	2	0	0	8	0	0	9	0	0	12	0	0	11	0	0	7	0	0	7	0	0	10	0	0	4	0	0	3	0	0	1
21ST DR @ 24TH ST	0	1	45	0	0	2	0	1	7	0	0	9	0	0	12	0	0	11	0	0	7	0	0	7	0	0	10	0	0	4	0	0	3	0	0	1
26TH ST @ 23RD AVE (WYTH)		45	0		2	0		5	2		5	4	_	5	7		5	6		4	3		4	3		9	1		3	1		2	1	0	1	0
Total	164	164		11	11		17	15		18	17		14	11		16	17		19	22		14	14		18	19	ľ	17	17		12	12		8	8	
iotai	104	104		**	**			15		10	17		14			10	17		15	~~		14	14		10	15		17	17			14				

Route 5 Blue - Quechan Shuttle

Weekday Boardings and Alightings July 2019 - February 2020

Bue Stee		Total			7:19 AN	1		8:19 AM			9:19 AN	I		10:19 AN	1	1	1:19 AN	1	:	12:19 PM	и		1:19 PM			2:19 PN	Λ		3:19 P	м		4:19 PN	1		5:19 PM	
Bus Stop	ON	OFF	LOB	ON	OFF	LOB	ON	OFF	LOB	ON	OFF	LOB	ON	OFF	LOB	ON	OFF	LOB	ON	OFF	LOB	ON	OFF	LOB	ON	OFF	LOB	01	N OFF	LOB	ON	OFF	LOB	ON	OFF	LOB
3RD ST @ GILA ST (DTC)	25		25	2		2	2		2	2		2	2		2	2		2	3		3	2		2	2		2	3		3	2		2	3		3
GILA ST @ 1ST ST	1	0	26	0	0	2	0	0	2	0	0	2	0	0	2	0	0	2	0	0	3	1	0	3	0	0	2	0	0	3	0	0	2	0	0	3
QUECHAN DR OPP INDIAN HILL RD	6	6	26	0	0	2	0	0	2	0	1	1	0	0	2	1	1	2	1	1	3	0	1	2	1	1	2	1	0	4	1	1	2	1	0	4
QUECHAN DR @ SAPPHIRE LN	3	8	21	0	0	2	1	0	3	0	1	0	0	1	1	1	1	2	0	1	2	0	1	1	0	0	2	0	1	3	1	1	2	0	1	3
OPP QUECHAN COMMUNITY CENTER	0	0	21	0	0	2	0	0	3	0	0	0	0	0	1	0	0	2	0	0	2	0	0	1	0	0	2	0	0	3	0	0	2	0	0	3
BASELINE RD @ SAN PASQUAL SC	1	1	21	0	0	2	0	1	2	0	0	0	0	0	1	0	0	2	0	0	2	1	0	2	0	0	2	0	0	3	0	0	2	0	0	3
IRONWOOD DR @IRONWOOD TER	1	4	18	0	0	2	0	0	2	1	0	1	0	0	1	0	1	1	0	1	1	0	0	2	0	1	1	0	0	3	0	0	2	0	1	2
ARNOLD RD @ COCOPAH RD	1	0	19	0	0	2	0	0	2	0	0	1	1	0	2	0	0	1	0	0	1	0	0	2	0	0	1	0	0	3	0	0	2	0	0	2
ARNOLD RD @ BASELINE RD	0	0	19	0	0	2	0	0	2	0	0	1	0	0	2	0	0	1	0	0	1	0	0	2	0	0	1	0	0	3	0	0	2	0	0	2
SAN PASQUAL SCHOOL RD @ PICASHO RD	0	0	19	0	0	2	0	0	2	0	0	1	0	0	2	0	0	1	0	0	1	0	0	2	0	0	1	0	0	3	0	0	2	0	0	2
WINTERHAVEN DR @ RAILROAD AVE	3	10	12	0	0	2	0	1	1	1	1	1	0	1	1	0	1	0	0	1	0	0	1	1	0	1	0	1	1	3	1	1	2	0	1	1
WINTERHAVEN DR @ JIMBOS TOWING	0	0	12	0	0	2	0	0	1	0	0	1	0	0	1	0	0	0	0	0	0	0	0	1	0	0	0	0	0	3	0	0	2	0	0	1
QUECHAN CASINO RESORT	11	8	15	1	0	3	1	1	1	1	1	1	1	1	1	1	1	0	1	1	0	1	0	2	1	1	0	1	0	4	1	1	2	1	1	1
QUECHAN CASINO EMPLOYEE ENT	0	1	14	0	1	2	0	0	1	0	0	1	0	0	1	0	0	0	0	0	0	0	0	2	0	0	0	0	0	4	0	0	2	0	0	1
QUECHAN CASINO RESORT SOUTH	0	0	14	0	0	2	0	0	1	0	0	1	0	0	1	0	0	0	0	0	0	0	0	2	0	0	0	0	0	4	0	0	2	0	0	1
SR 186 ANDRADE PORT OF ENTRY	12	12	14	4	2	4			1	2	2	1				2	1	1				2	2	2				1	3	2				1	2	0
WINTERHAVEN DR @ SANS END RVP	0	0	14				0	0	1	0	0	1	0	0	1				0	0	0				0	0	0				0	0	2	0	0	0
WINTERHAVEN DR @ 2ND AVE	4	0	18				1	0	2	1	0	2	1	0	2				o	0	0				1	Ō	1				0	0	2	Ō	0	0
AGNES RI @ INDIAN HILL RD	0	0	18				0	0	2	0	0	2	0	0	2				o	0	0				0	0	1				0	0	2	0	0	0
AGNES RD @ QUECHAN DR	0	0	18				0	0	2	0	0	2	0	0	2				o	0	0				0	0	1				0	0	2	0	0	0
PARADISE CASINO	8	2	24				1	1	2	1	0	3	1	0	3				1	0	1				1	0	2				1	1	2	2	0	2
QUECHAN DR @ INDIAN HILL RD	0	0	24				0	0	2	0	0	3	0	0	3				o	0	1				0	0	2				0	0	2	0	0	2
1ST ST @ GILA ST	4	5	23	0	0	4	0	0	2	1	1	3	0	1	2	1	0	2	o	0	1	1	1	2	0	0	2	1	1	2	o	0	2	0	1	1
3RD ST @ GILA ST (DTC)		23	0		4	0	0	2	0		3	0		2	0		2	0		1	0		2	0		2	0		2	0		2	0		1	0
Total	80	80		7	7		6	6		10	10		6	6		8	8		6	6		8	8		6	6		8	8		7	7		8	8	

Route 6 - Cocopah Reservation

Westbound/Southbound Weekday Boardings and Alightings July 2019 - February 2020

<tt></tt>			Total			6:57 AM			7:57 AM		8	3:57 AM		9:	:57 AM		10):57 AM		1:	L:57 AM		1	2:57 PM		:	1:57 PM		2	:57 PM		3	3:57 PM			4:57 PM	
	Bus Stop	ON	OFF	LOB	ON	OFF	LOB	ON	OFF	LOB	ON	OFF L	ов	ON	OFF	LOB	ON	OFF	LOB	ON	OFF	LOB	ON	OFF	LOB	ON	OFF	LOB	ON	OFF	LOB	ON	OFF	LOB	ON	OFF	LOB
Marcanone Mar a <t< td=""><td>CHAPAY ST @ QUAIL RUN</td><td>12</td><td>0</td><td>22</td><td>1</td><td></td><td>1</td><td>1</td><td></td><td>1</td><td>1</td><td></td><td>1</td><td>1</td><td></td><td>1</td><td>1</td><td></td><td>1</td><td>1</td><td></td><td>1</td><td>2</td><td></td><td>2</td><td>1</td><td></td><td>2</td><td>1</td><td></td><td>3</td><td>1</td><td></td><td>3</td><td>1</td><td></td><td>2</td></t<>	CHAPAY ST @ QUAIL RUN	12	0	22	1		1	1		1	1		1	1		1	1		1	1		1	2		2	1		2	1		3	1		3	1		2
	STRAND AVE @ CHAPAY ST	0	0	21	0	0	1	0	0	1	0	0	1	0	0	1	0	0	1	0	0	1	0	0	2	0	0	2	0	0	3	0	0	3	0	0	2
1 </td <td>RIVERSIDE DR @ HOPE WAY</td> <td>1</td> <td>1</td> <td>21</td> <td>0</td> <td>0</td> <td>1</td> <td>0</td> <td>0</td> <td>1</td> <td>0</td> <td>1</td> <td>0</td> <td>0</td> <td>0</td> <td>1</td> <td>0</td> <td>0</td> <td>1</td> <td>0</td> <td>0</td> <td>1</td> <td>0</td> <td>0</td> <td>2</td> <td>0</td> <td>0</td> <td>2</td> <td>0</td> <td>0</td> <td>3</td> <td>0</td> <td>0</td> <td>3</td> <td>1</td> <td>0</td> <td>3</td>	RIVERSIDE DR @ HOPE WAY	1	1	21	0	0	1	0	0	1	0	1	0	0	0	1	0	0	1	0	0	1	0	0	2	0	0	2	0	0	3	0	0	3	1	0	3
	AVE E C @ 4TH PL	1	1	22	1	0	2	0	0	1	0	0	0	0	0	1	0	0	1	0	0	1	0	0	2	0	0	2	0	0	2	0	0	2	0	0	3
	AVE C @ AMADOR LN	1	1	22	0	0	2	0	0	1	0	0	0	0	0	1	0	0	1	0	0	1	0	0	2	0	0	2	0	0	3	0	0	2	0	0	3
	8TH ST @ AVE C	6	2	27	1	1	2	1	0	2	0	0	0	1	0	2	1	0	1	1	0	2	0	0	2	1	0	3	1	0	3	1	0	3	0	0	3
	8TH ST @ DATE AVE	3	0	29	1	0	3	0	0	2	1	0	1	0	0	2	0	0	1	0	0	2	0	0	3	0	0	3	0	0	3	0	0	3	0	0	3
 1 0 3 0		1	0	30	0	0	3	0	0	2	0	0	1	0	0	2	0	0	1	0	0	2	0	0	3	0	0	3	0	0	3	0	0	3	0	0	3
 1 0 3 0	8TH ST @ AVE B	1	1	30	0	0	3	0	0	2	0	0	1	0	0	2	0	0	1	0	0	2	0	0	3	0	0	3	0	0	3	0	0	3	0	0	3
		1	0		0	0	3	0	0	2	0	0	2	0	0	2	0	0	1	0	0	2	0	0	3	0	0	3	0	0	3		0	3	0	0	3
No. No. <td></td> <td>1</td> <td>0</td> <td></td> <td></td> <td>0</td> <td></td> <td>0</td> <td>0</td> <td>2</td> <td></td> <td></td> <td></td> <td>0</td> <td>0</td> <td>3</td> <td></td> <td>0</td> <td></td> <td>0</td> <td>0</td> <td></td> <td></td> <td>0</td> <td>3</td> <td>0</td> <td>0</td> <td></td> <td>0</td> <td>0</td> <td>3</td> <td>0</td> <td>0</td> <td></td> <td>0</td> <td>0</td> <td>3</td>		1	0			0		0	0	2				0	0	3		0		0	0			0	3	0	0		0	0	3	0	0		0	0	3
Act S					0			0	0					0						0	0			0	3				0	0	3		0				3
Acc Acc A B <td></td> <td></td> <td></td> <td></td> <td></td> <td></td> <td></td> <td>0</td> <td>0</td> <td></td> <td>0</td> <td></td> <td></td> <td></td> <td></td> <td></td> <td></td> <td></td> <td></td> <td></td> <td>0</td> <td>3</td> <td></td> <td>0</td> <td></td> <td></td> <td></td> <td>3</td>								0	0											0										0	3		0				3
Acc Unit A A B <td></td> <td></td> <td>-</td> <td></td> <td>-</td> <td></td> <td>-</td> <td></td> <td>-</td> <td></td> <td>-</td> <td></td> <td></td> <td>-</td> <td>3</td>			-													-		-		-													-			-	3
Marke units Marke units <																																					3
According According According According A																				0					-						ž		0				3
Act Matrix Matrix <td></td> <td>0</td> <td></td> <td></td> <td></td> <td></td> <td>2</td> <td></td> <td></td> <td></td> <td></td> <td></td> <td>2</td> <td></td> <td>0</td> <td></td> <td></td> <td></td> <td>3</td>																				0					2						2		0				3
ALA 23NM B<																				0													0				3
No. 9. Model			2					0	0											0	0				-				-	0	3		0				
And res and 1 1 0 0 0								0	0											0	0										3						
2 1 1 1 1 1 1 1 0 0 0 1 0 0 0 1 0			-													-				0													0				3
NUMBER 0 <t< td=""><td></td><td></td><td></td><td></td><td></td><td></td><td></td><td>-</td><td>-</td><td>-</td><td></td><td>-</td><td></td><td></td><td></td><td></td><td></td><td></td><td></td><td>0</td><td>-</td><td></td><td></td><td></td><td>-</td><td></td><td></td><td></td><td>-</td><td>•</td><td>-</td><td></td><td>0</td><td></td><td></td><td></td><td></td></t<>								-	-	-		-								0	-				-				-	•	-		0				
D330 Re 24thXf 0								0		1										0					3						3		0				3
Set Stars 2 280 Are (MTM S <td></td> <td></td> <td></td> <td></td> <td></td> <td></td> <td></td> <td>0</td> <td>0</td> <td>1</td> <td></td> <td></td> <td></td> <td></td> <td></td> <td></td> <td></td> <td></td> <td></td> <td>0</td> <td>0</td> <td></td> <td></td> <td></td> <td>3</td> <td></td> <td></td> <td></td> <td></td> <td>0</td> <td>3</td> <td></td> <td>0</td> <td></td> <td></td> <td></td> <td>3</td>								0	0	1										0	0				3					0	3		0				3
2 2 3 4 32 0 0 0 1 0<								0	0												0			0	3				0	0	3		0				3
2115 RAPY LIBARY 1 1 0 0 1 0 <								1	1											2	2			1	4				3	1	4		2			0	3
215TOR 91NOST 0 MMY56 AMECOM 0																				0													0			1	4
AKE BE 2205T 0 <t< td=""><td></td><td></td><td></td><td></td><td></td><td></td><td></td><td></td><td></td><td></td><td></td><td>-</td><td></td><td></td><td></td><td></td><td></td><td></td><td></td><td></td><td></td><td></td><td></td><td></td><td></td><td></td><td></td><td></td><td></td><td></td><td></td><td></td><td>0</td><td></td><td></td><td></td><td>4</td></t<>												-																					0				4
IMMY 55 0 FATEACAIM 0									•	-										-	-										-		0				4
HWY 95 @ COLNTY 1STH 5T 0 </td <td></td> <td>0</td> <td></td> <td></td> <td></td> <td>4</td>																																	0				4
COCOMMARISMON 11 8 33 1 2 0 1 1 0 <		0	0	31	0	0	1	0	0	0	0	0	0	0	0	2	0	0	-1	0	0	2	0	0	4	0	0	5	0	0	5	0	0	5	0	0	4
INV SS 0 S <td></td> <td></td> <td>0</td> <td>31</td> <td>0</td> <td>0</td> <td>1</td> <td>0</td> <td>0</td> <td>0</td> <td>0</td> <td>0</td> <td>0</td> <td>0</td> <td>0</td> <td>2</td> <td>0</td> <td>0</td> <td>-1</td> <td>0</td> <td>0</td> <td>2</td> <td>0</td> <td>0</td> <td>4</td> <td>0</td> <td>0</td> <td>5</td> <td>0</td> <td>0</td> <td>5</td> <td>0</td> <td>0</td> <td>5</td> <td>0</td> <td>0</td> <td>4</td>			0	31	0	0	1	0	0	0	0	0	0	0	0	2	0	0	-1	0	0	2	0	0	4	0	0	5	0	0	5	0	0	5	0	0	4
COTTONNOOD @ SALT CEDARAVE 6 A 36 1 0 1 0 1 0 1 0 1 0 1 0 1 0 0 1 0 1 0 1 0 1 0 1 0 1 0 <th0< td=""><td></td><td>11</td><td>8</td><td>33</td><td>1</td><td></td><td></td><td>1</td><td>1</td><td>0</td><td>0</td><td>0</td><td>0</td><td>1</td><td>1</td><td>2</td><td>1</td><td>1</td><td>0</td><td>1</td><td>1</td><td>3</td><td>1</td><td>1</td><td>4</td><td>1</td><td>1</td><td>6</td><td>1</td><td>0</td><td>6</td><td>2</td><td>1</td><td>7</td><td>0</td><td>0</td><td>4</td></th0<>		11	8	33	1			1	1	0	0	0	0	1	1	2	1	1	0	1	1	3	1	1	4	1	1	6	1	0	6	2	1	7	0	0	4
COTTONWOOD @ HAD START 1 4 34 0 0 1 0 <td>HWY 95 @ AVE C</td> <td>3</td> <td>1</td> <td>35</td> <td>0</td> <td>0</td> <td>0</td> <td>0</td> <td>0</td> <td>0</td> <td>1</td> <td>1</td> <td>0</td> <td>0</td> <td>0</td> <td>2</td> <td>0</td> <td>0</td> <td>0</td> <td>0</td> <td>0</td> <td>3</td> <td>0</td> <td>0</td> <td>4</td> <td>0</td> <td>0</td> <td>6</td> <td>0</td> <td>0</td> <td>6</td> <td>0</td> <td>0</td> <td>7</td> <td>2</td> <td>0</td> <td>5</td>	HWY 95 @ AVE C	3	1	35	0	0	0	0	0	0	1	1	0	0	0	2	0	0	0	0	0	3	0	0	4	0	0	6	0	0	6	0	0	7	2	0	5
COTTONNOODLOP 3 2 35 1 0 2 0 0 1 0 0 1 0 0 1 0 0 1 0 0 1 0	COTTONWOOD @ SALT CEDAR AVE	6	4	36	1	0	1	1	0	1	0	0	0	0	0	2	1	0	0	1	0	3	1	1	5	1	1	5	0	1	5	0	1	6	0	0	5
COTTONNOOD @ SALT CEDAR AVE 7 5 37 1 0 0 3 0 0 1 0 0 1 0 0 1 0 <t< td=""><td>COTTONWOOD @ HEAD START</td><td>1</td><td>4</td><td>34</td><td>0</td><td>0</td><td>1</td><td>0</td><td>0</td><td>1</td><td>0</td><td>0</td><td>1</td><td>0</td><td>0</td><td>1</td><td>0</td><td>0</td><td>0</td><td>0</td><td>0</td><td>3</td><td>0</td><td>0</td><td>5</td><td>0</td><td>0</td><td>5</td><td>0</td><td>0</td><td>5</td><td>0</td><td>0</td><td>5</td><td>0</td><td>2</td><td>3</td></t<>	COTTONWOOD @ HEAD START	1	4	34	0	0	1	0	0	1	0	0	1	0	0	1	0	0	0	0	0	3	0	0	5	0	0	5	0	0	5	0	0	5	0	2	3
SOMERTON AVE @ 14TH ST 1 1 3 0 0 0 0 1 0 <td>COTTONWOOD LOOP</td> <td>3</td> <td>2</td> <td>35</td> <td>1</td> <td>0</td> <td>2</td> <td>0</td> <td>0</td> <td>1</td> <td>0</td> <td>0</td> <td>1</td> <td>0</td> <td>0</td> <td>1</td> <td>0</td> <td>0</td> <td>0</td> <td>0</td> <td>0</td> <td>3</td> <td>0</td> <td>0</td> <td>6</td> <td>0</td> <td>0</td> <td>5</td> <td>0</td> <td>0</td> <td>4</td> <td>0</td> <td>0</td> <td>6</td> <td>0</td> <td>0</td> <td>3</td>	COTTONWOOD LOOP	3	2	35	1	0	2	0	0	1	0	0	1	0	0	1	0	0	0	0	0	3	0	0	6	0	0	5	0	0	4	0	0	6	0	0	3
SOMERTON AVE @ PATRICIAST 0 37 0 37 0 <t< td=""><td>COTTONWOOD @ SALT CEDAR AVE</td><td>7</td><td>5</td><td>37</td><td>1</td><td>0</td><td>3</td><td>0</td><td>0</td><td>1</td><td>0</td><td>0</td><td>1</td><td>1</td><td>0</td><td>2</td><td>1</td><td>0</td><td>0</td><td>1</td><td>1</td><td>3</td><td>1</td><td>1</td><td>6</td><td>1</td><td>1</td><td>5</td><td>1</td><td>1</td><td>4</td><td>0</td><td>1</td><td>5</td><td>0</td><td>0</td><td>3</td></t<>	COTTONWOOD @ SALT CEDAR AVE	7	5	37	1	0	3	0	0	1	0	0	1	1	0	2	1	0	0	1	1	3	1	1	6	1	1	5	1	1	4	0	1	5	0	0	3
SOMERTON AVE @ GARVINST 0 1 36 0 0 3 0 0 1 0 </td <td>SOMERTON AVE @ 14TH ST</td> <td>1</td> <td>1</td> <td>37</td> <td>0</td> <td>0</td> <td>3</td> <td>0</td> <td>0</td> <td>1</td> <td>1</td> <td>0</td> <td>1</td> <td>0</td> <td>0</td> <td>2</td> <td>0</td> <td>0</td> <td>0</td> <td>0</td> <td>0</td> <td>3</td> <td>0</td> <td>0</td> <td>6</td> <td>0</td> <td>0</td> <td>5</td> <td>0</td> <td>0</td> <td>4</td> <td>0</td> <td>0</td> <td>5</td> <td>1</td> <td>1</td> <td>3</td>	SOMERTON AVE @ 14TH ST	1	1	37	0	0	3	0	0	1	1	0	1	0	0	2	0	0	0	0	0	3	0	0	6	0	0	5	0	0	4	0	0	5	1	1	3
SOMERTON AVE @ JOSHUAST 0 1 35 0 0 3 0 0 1 0 </td <td>SOMERTON AVE @ PATRICIA ST</td> <td>0</td> <td>0</td> <td>37</td> <td>0</td> <td>0</td> <td>3</td> <td>0</td> <td>0</td> <td>1</td> <td>0</td> <td>0</td> <td>1</td> <td>0</td> <td>0</td> <td>2</td> <td>0</td> <td>0</td> <td>0</td> <td>0</td> <td>0</td> <td>3</td> <td>0</td> <td>0</td> <td>6</td> <td>0</td> <td>0</td> <td>5</td> <td>0</td> <td>0</td> <td>4</td> <td>0</td> <td>0</td> <td>5</td> <td>0</td> <td>0</td> <td>3</td>	SOMERTON AVE @ PATRICIA ST	0	0	37	0	0	3	0	0	1	0	0	1	0	0	2	0	0	0	0	0	3	0	0	6	0	0	5	0	0	4	0	0	5	0	0	3
SOMERTON AVE @ CRANE ST 0 3 0 3 0 <td>SOMERTON AVE @ GARVIN ST</td> <td>0</td> <td>1</td> <td>36</td> <td>0</td> <td>0</td> <td>3</td> <td>0</td> <td>0</td> <td>1</td> <td>0</td> <td>0</td> <td>1</td> <td>0</td> <td>0</td> <td>2</td> <td>0</td> <td>0</td> <td>0</td> <td>0</td> <td>0</td> <td>3</td> <td>0</td> <td>0</td> <td>5</td> <td>0</td> <td>0</td> <td>5</td> <td>0</td> <td>0</td> <td>4</td> <td>0</td> <td>0</td> <td>5</td> <td>0</td> <td>0</td> <td>3</td>	SOMERTON AVE @ GARVIN ST	0	1	36	0	0	3	0	0	1	0	0	1	0	0	2	0	0	0	0	0	3	0	0	5	0	0	5	0	0	4	0	0	5	0	0	3
SOMERTON AVE EUCLAYPTUSST 10	SOMERTON AVE @ JOSHUA ST	0	1	35	0	0	3	0	0	1	0	0	1	0	0	2	0	0	0	0	0	3	0	0	5	0	0	5	0	0	4	0	0	4	0	0	3
MAIN ST SOMERTON @ STATE ALT 8 8 8 9 9 9 1 9 1 <th< td=""><td>SOMERTON AVE @ CRANE ST</td><td>0</td><td>0</td><td>35</td><td>0</td><td>0</td><td>3</td><td>0</td><td>0</td><td>1</td><td>0</td><td>0</td><td>1</td><td>0</td><td>0</td><td>2</td><td>0</td><td>0</td><td>0</td><td>0</td><td>0</td><td>3</td><td>0</td><td>0</td><td>5</td><td>0</td><td>0</td><td>5</td><td>0</td><td>0</td><td>4</td><td>0</td><td>0</td><td>4</td><td>0</td><td>0</td><td>2</td></th<>	SOMERTON AVE @ CRANE ST	0	0	35	0	0	3	0	0	1	0	0	1	0	0	2	0	0	0	0	0	3	0	0	5	0	0	5	0	0	4	0	0	4	0	0	2
MAIN ST SOMERTON @ CARLISE 2 35 0	SOMERTON AVE @ EUCALYPTUS ST	0	2	33	0	0	3	0	0	1	0	0	1	0	0	1	0	0	0	0	0	3	0	1	5	0	0	5	0	0	4	0	0	4	0	0	2
MAIN SSOMERTON QCESAR CHAVEZ 1 3 33	MAIN ST SOMERTON @ STATE AVE	8	6	35	0	1	2	0	0	1	0	0	1	1	0	2	1	1	0	1	1	4	1	0	6	2	1	6	1	1	4	1	1	4	0	0	2
VETERANS PL OPP POLICE 0 2 32 <th< td=""><td>MAIN ST SOMERTON @ CARLISTE</td><td>2</td><td>2</td><td>35</td><td>0</td><td>0</td><td>2</td><td>0</td><td>0</td><td>1</td><td>0</td><td>0</td><td>1</td><td>0</td><td>0</td><td>1</td><td>0</td><td>0</td><td>0</td><td>0</td><td>0</td><td>4</td><td>0</td><td>0</td><td>5</td><td>0</td><td>0</td><td>6</td><td>0</td><td>0</td><td>4</td><td>0</td><td>1</td><td>4</td><td>2</td><td>0</td><td>4</td></th<>	MAIN ST SOMERTON @ CARLISTE	2	2	35	0	0	2	0	0	1	0	0	1	0	0	1	0	0	0	0	0	4	0	0	5	0	0	6	0	0	4	0	1	4	2	0	4
VETERANS PL@ TRIBALOFFICE 0 4 27 0 0 1 0 </td <td>MAIN ST SOMERTON @ CESAR CHAVEZ</td> <td>1</td> <td>3</td> <td>33</td> <td>0</td> <td>1</td> <td>1</td> <td>0</td> <td>0</td> <td>1</td> <td>0</td> <td>0</td> <td>1</td> <td>0</td> <td>0</td> <td>1</td> <td>0</td> <td>0</td> <td>0</td> <td>0</td> <td>0</td> <td>4</td> <td>0</td> <td>0</td> <td>5</td> <td>0</td> <td>1</td> <td>5</td> <td>0</td> <td>0</td> <td>4</td> <td>0</td> <td>0</td> <td>4</td> <td>0</td> <td>0</td> <td>4</td>	MAIN ST SOMERTON @ CESAR CHAVEZ	1	3	33	0	1	1	0	0	1	0	0	1	0	0	1	0	0	0	0	0	4	0	0	5	0	1	5	0	0	4	0	0	4	0	0	4
	VETERANS PL OPP POLICE	0	2	32	0	1	0	0	0	1	0	0	1	0	0	1	0	0	0	0	0	4	0	0	5	0	0	5	0	0	4	0	0	4	0	0	4
	VETERANS PL @ TRIBAL OFFICE	0	4	27		0	0		1	0		0	1		0	1		0	o		2	2		0	5		0	5		0	4		0	4		0	4
Total 102 85 10 10 5 5 7 6 7 6 6 7 10 9 12 8 12 9 10 8 12 10 10 8	Total	102	85		10	10		5	5		7	6		7	6		6	7		10	9		12	8		12	9		10	8		12	10		10	8	

Route 6 - Cocopah Reservation

Eastbound/Northbound Weekday Boardings and Alightings July 2019 - February 2020

Bus Stop		Total			8:02 AN			9:02 AN			10:02 AM		L:02 AM			12:02 PM			1:02 PM			2:02 PM			3:02 PM			4:02 PN			5:02 PM			6:02 PM	
	ON	OFF	LOB	ON	OFF	LOB	ON	OFF	LOB	ON	OFF LO	 ON	OFF	LOB	ON	OFF	LOB	ON	OFF	LOB	ON	OFF	LOB	ON	OFF	LOB	ON	OFF	LOB	ON	OFF	LOB	ON	OFF	LOB
VETERANS PL @ TRIBAL OFFICE	6	0	34	0		0	1		1	0	1	0		1	1		1	1		3	0		5	1		6	1		5	1		5	0		4
CENTRE AVE OPP KWAPA APTS	17	13	37	2	0	2	2	0	3	1	0 2	1	1	1	2	1	1	1	1	3	2	2	6	1	2	5	2	2	4	2	2	5	1	2	2
CENTRE AVE OPP HAVA ST	9	7	39	1	1	2	1	0	3	1	0 2	1	1	1	1	1	1	1	1	3	1	0	6	1	1	6	1	1	4	1	0	6	0	1	2
CENTRE AVE @ STEAMBOAT ST	6	4	41	1	0	3	0	0	3	1	0 3	0	1	0	1	0	2	0	1	2	0	0	6	1	1	6	1	1	4	1	1	6	0	0	2
STEAMBOAT ST @ ORANGE GROVE	7	5	43	1	0	4	0	1	3	1	0 4	1	0	1	1	1	1	0	0	2	1	1	6	0	1	5	1	0	5	1	1	6	0	1	1
AVE I @ COCOPAH VTC	0	1	42	0	0	4	0	0	3	0	0 4	0	0	1	0	0	1	0	0	2	0	0	6	0	0	6	0	0	5	0	0	6	0	0	1
MAIN ST SOMERTON @ CESAR CHAVEZ	3	3	43	1	1	4	0	0	3	1	0 4	0	0	1	0	0	1	0	0	2	0	0	6	0	0	6	0	0	5	0	0	6	0	0	1
MAIN ST SOMERTON @ FEDERAL	0	0	42	0	0	4	0	0	3	0	0 4	0	0	1	0	0	1	0	0	2	0	0	6	0	0	6	0	0	5	0	0	6	0	0	1
MAIN ST SOMERTON OPP STATE	8	5	46	1	0	5	0	0	3	1	1 5	1	1	1	1	1	1	1	0	3	1	1	6	0	0	6	1	1	5	1	1	6	0	0	2
MAIN ST SOMERTON @ SOMERTON AVE	3	4	45	0	1	4	0	0	3	1	0 6	0	0	1	0	0	1	0	0	2	0	1	6	0	0	6	0	1	4	0	0	6	0	0	2
MAIN ST SOMERTON @ BINGHAM	7	2	50	1	0	5	0	1	3	1	1 6	1	0	2	1	0	2	1	0	3	1	1	6	1	0	7	0	0	4	0	0	6	0	0	2
MAIN ST SOMERTON @ CHOLLA	0	0	49	0	0	5	0	0	3	0	0 6	0	0	2	0	0	2	0	0	3	0	0	6	0	0	7	0	0	4	0	0	6	0	0	2
HWY 95 @ AVE D	0	0	49	0	0	5	0	0	3	0	0 6	0	0	2	0	0	2	0	0	3	0	0	6	0	0	7	0	0	4	0	0	6	0	0	2
HWY 95 @ AVE C	0	0	49	0	0	5	0	0	3	0	0 6	0	0	2	0	0	2	0	0	3	0	0	6	0	0	7	0	0	4	0	0	6	0	0	2
COCOPAH CASINO MAIN ENT	7	15	42	0	1	4	0	1	2	0	2 5	1	1	2	1	1	2	1	1	2	1	1	5	1	2	5	1	2	4	1	2	5	0	1	1
HWY 95 @ COUNTY 15TH ST	0	0	42	0	0	4	0	0	2	0	0 5	0	0	2	0	0	2	0	0	2	0	0	5	0	0	6	0	0	4	0	0	5	0	0	1
COUNTY 16TH STREET @ PATRICIA	0	0	42	0	0	4	0	0	2	0	0 5	0	0	2	0	0	2	0	0	2	0	0	5	0	0	6	0	0	4	0	0	5	0	0	1
32ND ST @ AVE B	0	0	42	0	0	4	0	0	2	0	0 5	0	0	2	0	0	2	0	0	2	0	0	5	0	0	6	0	0	4	0	0	5	0	0	1
21ST DRIVE32ND STREET	0	0	42	0	0	4	0	0	2	0	0 5	0	0	2	0	0	2	0	0	2	0	0	5	0	0	6	0	0	4	0	0	5	0	0	1
21ST DR @ LIBRARY	3	1	43	0	0	4	0	0	2	0	0 5	1	0	3	0	0	2	0	0	3	0	0	5	0	0	6	0	0	4	0	0	5	0	0	1
21ST DR @ YUMA CATHOLIC HS	0	0	43	0	0	4	0	0	2	0	0 5	0	0	3	0	0	2	0	0	3	0	0	5	0	0	6	0	0	4	0	0	5	0	-	1
26TH ST @ 23RD AVE (WYTC)	22	28	37	1	3	2	1	2	1	1	4 2	1	3	1	2	3	1	3	3	3	4	3	6	4	3	6	3	2	5	2	2	5	0	1	0
AVE B @ 24TH ST	0	0	37	0	0	2	0	0	1	0	0 2	0	0	1	0	0	1	0	0	3	0	0	6	0	0	6	0	0	5	0	0	5	0	1	0
				0				0	1					1	0	0			0	2			6	0	0				5						
24TH ST @ 21ST DR	0	0	37	-	0	2	0	0	1	0	0 2	0	0			0	1	0		3	0	0	-			6	0	0	5	0	0	5			
24TH ST @ 18TH AVE	0	0	37	0	0	2	0	0	1	0	0 2	0	0	1	0	0	1	0	0	3	0	0	6	0	0	6	0	0	5	0	0	5			
24TH ST @ YUMA REG MED CTR	2	2	37	0	0	2	0	0	1	0	0 2	0	0	1	0	0	1	0	0	3	0	0	6	0	0	6	0	0	5	0	-	6			
AVE A @ 24TH ST	1	1	36	0	0	2	0	0	1	0	0 2	0	0	1	0	0	1	0	0	4	0	0	5	0	0	6	0	0	5	0	0	5			
AVE A @ 22ND ST	0	1	36	0	0	2	0	0	1	0	0 2	0	0	1	0	0	1	0	0	4	0	0	5	0	0	6	0	0	5	0	0	5			
AVE A @ 20TH ST	0	2	35	0	0	2	0	0	1	0	0 2	0	0	1	0	0	1	0	1	3	0	0	5	0	0	6	0	0	5	0	0	5			
AVE A @ 18TH ST	1	1	35	0	0	2	0	0	1	0	0 1	0	0	1	0	0	1	0	0	3	0	0	5	0	0	6	0	0	5	0	0	5			
AVE A @ 16TH ST	0	1	34	0	0	2	0	0	1	0	0 1	0	0	1	0	0	1	0	0	3	0	0	5	0	0	6	0	0	5	0	0	5			
AVE A @ 14TH ST	0	0	34	0	0	2	0	0	1	0	0 1	0	0	1	0	0	1	0	0	3	0	0	5	0	0	6	0	0	5	0	0	5			
AVE A @ 12TH ST	0	2	32	0	1	1	0	0	1	0	0 1	0	0	1	0	0	1	0	0	2	0	0	5	0	0	5	0	0	5	0	0	5			
AVE A @ 10TH ST	0	1	31	0	0	1	0	0	1	0	0 1	0	0	1	0	0	1	0	0	2	0	0	5	0	0	5	0	0	5	0	0	5			
8TH ST @ 12TH AVE	1	3	29	0	0	1	0	0	1	0	0 1	0	0	1	0	0	1	0	0	2	0	1	4	0	0	5	0	1	5	0	0	5			
8TH ST @ 14TH AVE	0	1	29	0	0	1	0	0	1	0	0 1	0	0	1	0	0	1	0	0	2	0	0	4	0	0	5	0	0	5	0	0	5			
8TH ST @ MAGNOLIA AVE	1	1	29	0	0	1	0	0	1	0	0 1	0	0	1	1	0	2	0	0	2	0	0	4	0	0	5	0	0	4	0	0	5			
8TH ST @ DORA AVE	0	1	29	0	0	1	0	0	1	0	0 1	0	0	1	0	0	2	0	0	2	0	0	4	0	0	5	0	0	4	0	0	5			
8TH ST @ AVE B	1	1	29	0	0	1	0	0	1	0	0 1	0	0	1	0	0	2	0	0	2	0	0	4	0	0	4	0	0	4	0	0	5			
8TH ST @ CLIFFORD WY	0	0	29	0	0	1	0	0	1	0	0 1	0	0	1	0	0	2	0	0	2	0	0	4	0	0	4	0	0	4	0	0	5			
8TH ST @ MAY AVE	0	1	28	0	0	1	0	0	1	0	0 1	0	0	1	0	0	2	0	0	2	0	0	3	0	0	4	0	0	4	0	0	5			
8TH ST @ PALM LN	0	4	24	0	0	1	0	0	1	0	0 1	0	0	1	0	0	2	0	1	2	0	1	3	0	1	3	0	1	3	0	1	4			
8TH STREETAVENUE C	0	2	22	0	0	1	0	0	1	0	0 1	0	0	1	0	1	1	0	0	2	0	0	3	0	0	3	0	0	3	0	0	4			
COUNTY 8TH ST @ PRITCHARD AVE	0	0	22	0	0	1	0	0	1	0	0 1	0	0	1	0	0	1	0	0	2	0	0	2	0	0	3	0	0	3	0	0	4			
COUNTY 8TH ST OPP APACHE LN	0	0	22	0	0	1	0	0	1	0	0 1	0	0	1	0	0	1	0	0	2	0	0	2	0	0	3	0	0	2	0	0	4			
COUNTY 8TH ST OPP YAVAPAI LN	0	0	22	0	0	1	0	0	1	0	0 1	0	0	1	0	0	1	0	0	2	0	0	2	0	0	3	0	0	2	0	0	4			
HOPE WY @ COUNTY 8TH ST	0	0	22	0	0	1	0	0	1	0	0 1	0	0	1	0	0	1	0	0	2	0	0	2	0	0	3	0	0	2	0	0	4			
HOPE WY @ RIVERSIDE DR	0	0	22	0	0	1	0	0	1	0	0 1	0	0	1	0	0	1	0	0	2	0	0	2	0	0	3	0	0	2	0	0	4			
CHAPAY WY @ LEVEE RD	0	0	22	0	0	1	0	0	1	0	0 1	0	0	1	0	0	1	0	0	2	0	0	2	0	0	3	0	0	2	0	0	4			
	0	9		0	1	0	U	1	0	0	1 0	5	1	0	0	1		U	1	1	U	1	2	0	1	2	U	1	1	0	2	4			
CHAPAY ST @ QUAIL RUN	0	э	12		1	U		1	U		1 0		1	U		1	0		1	1		1	2		-	2		1	1		2	2			
Total	109	124		9	9		8	8		10	10	8	9		11	10		10	11		12	15		14	17		13	15		12	14		2	5	
	I			I											25	0		I			1						1			I					

Route 95 Highway 95 Southbound

Weekday Boardings and Alightings July 2019 - February 2020

July 2019 - February 2020				From 2	wb @ 5:3	5 am						From 2 w	b@7:27 am																													
Bus Stop		Total OFF	LOB	5	5:35 AM	LOB	6:	32 AM	~ ~	7:02 A	LOB	7:3	IZ AM		B:32 AM OFF LC		9:32 AM	A LOB	10:	32 AM OFF LOB		11:32 AM OFF		12:32 PM	1	1:32 ON OF	PM	2:32 ON 0	PM	3:0	2 PM	3:3	12 PM OFF LOB		4:02 PM		4:32 PN N OFF	1	5:32 P ON OFF	M	6:32 ON 0	PM
3RD ST @ GILA ST (DTC)	44	OFF	44	1	011		0	_	08 0	_	1	1		3			_	3	4	4	5	011	5 !		5	4		5	5	2	2	2	2	1		1 3	_	3	3	3		2
GILA ST @ 1ST ST	2	0	45	0	0				0 0				0 1		0 3			4		0 4		0		0 0		0 0		0 0			0 2		0 2			1 0			0 0	3	0 0	
1ST ST @ MAIN ST	3	0	48	0	0				0 0		1		0 1	1	0 4			4		0 4		0		1 0	6	0 0		0 0		0	0 2		0 2	0		1 0			0 0	3	0 0	
1ST ST @ 1ST AVE	1	0	48	0	0				0 0		1		0 1	0	0 3	0		4		0 4	0	0	6 1		6	0 0		0 0		0	0 7	-	0 2	0		1 0			0 0	3	0 0	
4TH AVE @ 1ST ST	9	3	55	1	0	2	1	-	1 0		1		0 1	0	0 3	1	0	5		0 4	1	0		1 0	7	1 0		1 :		0	0 3		0 3	0		1 0		3	0 0	3	0 0	
4TH AVE @ 3RD ST	10	,	63	0	0	2	1	0	2 1	, 0	1	0	0 1	1	0 /		0	5	1	0 5	0	0		1 1	7	1 0	6	1 1		1	0 3	1	0 3	1		2 1	, 0	4	1 0	4	0 0	
4TH AVE @ 5TH ST	-	,	68	0	0	2		0				1	1 1	1	0 5	0		5	0	0 5	0	0		0 0	,	0 0	6	1 1			0 3	0	0 2	-	-	2 0		-	0 0	-	0 0	
4TH AVE @ STH ST 4TH AVE @ 8TH ST	10	2	75	0	0	2	1	0	2		2		0 2	1	0.	1		5		0 6	0	0		1 0	8	0 0	7	1 1	, ,	0	0 3	0	0 3	0		2 0		4	0 0	4	0 0	
4TH AVE @ 10TH ST	13	2	86	2	0	4	0	0	3	2 0	4		0 5	1	0 7	1		6	-	0 6	0	0	7		8	1 0	, 7	1 1	- , D 8	0	0 3	-	0 3	0		2 0		4	0 0	4	0 0	
4TH AVE @ 10TH ST	3	1	88	0	0		0	0	3 0		4	-	0 6	1	0 8	0		6		0 6	0	0	7		8	0 0		0 0		0	0 3	-	0 3	0		2 0			0 0	4	0 0	
4TH AVE @ 14TH ST	8	,	93	0	0		1	0			5	1	0 7	1	0 8	. 0	0	-	0	0 6	0	0	7		8	0 0	8	1 1		-	0 3	0	0 3	0	0	2 0		4	0 0		0 0	
4TH AVE @ 17TH ST	12	,	98	0	0	4	0	0	4 0		5	-	0 7	0	0 8	1	0	7	1	1 6	1	1		1 1	8	2 1	9		1 10	1	1 4	1	1 4	0	-	2 1	, ,	5	1 0	5	1 0	
4TH AVE @ 19TH ST	33	, 9	122	1	0		-	-	5 0		4	1	1 7	1	0 0	3	1	,		0 10	-	1	11		10	4 1	12	3		1	1 4 0 5		1 4	1		3 2	, 0	-	2 0	7	2 0	
4TH AVE @ 20TH PL	3	1	122	0	0	-	0	-	5 0		4	-	0 7	0	0 9		-	9		0 10			11 1		10	0 0			1 12	0	0 5	-	0 5	0	-	3 0		-	2 0	,	0 0	
4TH AVE @ 22ND ST	4		124	0	0	-	-	-	6 0		4		0 7	0	0 9			9		0 10		-	11		11	0 0		0 1		0	0 1	-	0 4	0		3 0		6	1 1	,	0 0	
4TH AVE @ 22ND ST 4TH AVE @ 24TH ST	4	4	124	0	0	-	1	0	7 0		4		0 7	0	1 9	1	-	9	1	1 10			11 1		11 10	1 1		1		1	0 4 1 4	1	1 4	0		3 1		6	1 1	,	1 1	
41H AVE @ 241H ST 24TH ST @ 16TH AVE	10	,	123	1	0	5	1	J .	<u> </u>		4	1	0 7	1	0 1		1	а		1 10 0 10				1 1 1 0	10	1 1		1 1	1 12 D 13	1	1 4 0 E	1	1 4	0		3 1		6	1 1	,	1 1	
24TH ST @ 16TH AVE 24TH ST @ AVE A	10		130	0	0	6	1	1 .	8 1		4	0	1 7	1	0 1		0	10		0 10			12 12		11	1 1		2 .		1	0 5	1	0 5	1		4 0	1 U	6	1 0	°	1 (
24TH ST @ RIDGEVIEW DR	14 4	1	141 145	0	0	-	1	1 1	8 0		4	0	. 7	, ·	0 1		0	10	1	0 11 0 11		0	12 1		12	1 1		1 0		1	0 5	1	0 5	1	-	4 0		2	1 0	°	0 0	
24TH ST @ RIDGEVIEW DR 24TH ST @ CAMINO ALAMEDA	4	1 6	145 140	0	1		0	0 1	8 0		4	0	1 1		1 1		1	10		0 11 0 11		0	12 0		12	1 0		0 0		0	0 D	0	0 5	0		4 0		<i>'</i>	0 0	°	0 0	
215T DR @ 24TH ST	13	6	140	0			0	0	8 0		3		1 0	0	0 0			9		0 11			12 12		12	1 0			1 18	2	0 7	2	0 5	0		4 0		6	0 0	8	0 0	
		53		3	2		2		9 4		-		5 5	0			-	-				4						4 .		-	0 / 3 17	-		7	-			-		8	8 2	-
26TH ST @ 23RD AVE (WYTC) 23RD AVE @ 28TH ST	145	53	239		2		2	-	9 1		3		5 5	0	5 9		3	13 13		3 15 0 15			18 1 18 0		20 20	12 3 0 0		18 1		13	3 1/ 0 17	12	3 16 0 16	0		10 1:			12 2 0 0	18 18	8 4	
23KD AVE @ 28TH ST 21ST DR OPP YUMA CO LIBRARY	3 19	2	241 252	0	0	5	0	-	10 0		3	0	0 5	0	0 9		-	13	0	0 15			18 18			1 1	24	3		0	0 1/	3	0 16	1	-	10 0		15	2 0	18 20	1 0	
						2	1				3	-	0 5	0	1 3				-								-	-		3		-		-								
21ST DR @ 32ND ST AVE B @ 32ND ST	3	0	255	0	0	-	0		10 0		3	-	0 5	0	0 9			13 13	-	0 15			18 18		21 21	0 0		1 (0	0 19	0	0 18	0		11 0 11 0			0 0	20 20	0 0	
AVE B @ 32ND SI HWY 95 @ PATRICIA LN	2	1	256 256	0	0	-	-		10 0		3	-	0 5	0	0 9		-	13	-	0 15			18 0		21	0 0		0 0		0	0 19	-	0 18	0		11 0			0 0	20	0 0	
HWY 95 @ COUNTY 15TH ST	0		256	0	0				10 0		-		0 5	0	0 9		-	13		0 15		0	18		21	0 0	25) 34) 34	0	0 19	-	0 18	0		11 0			0 0	20	0 0	
COCOPAH CASINO MAIN ENT	21	20	250							, , , , , , , , , , , , , , , , , , ,	-		1 5	0				13	1	1 15			18		21	1 1	25			1	1 20	-				11 0		15		20		
AVE B @ COUNTY 16TH ST	0	20	257	1	1	5	1	1 1	10 :	1 1	3	1	1 5	0	1 8	1	-	13	-	1 15			18 .		21	1 1			2 34 D 34	1	20	1	1 19			11 2			2 1 0 0	21 21	1 1	14
COUNTY 16TH STREET OPP PATRICIA		1	257											0	0 8		0	13		0 15		0	18		21	0 0		0 :			20		19			11 0		16	0 0	21		14
	1	-																13	0	0 15			18 0			0 0	25		1 33 D 33		20					11 0			0 0			
COUNTY 16TH ST @ RINCON DE	1	0	257	0	0		0	0 1	10 0) O	3	0	0 5	0	0 8	0	0	13		0 15	0	0	18 0		21 21	0 0		0 0		0	0 20	0	19 0 19	0		11 0		16 16	0 0	21	0 0	14 14
HWY 95 @ AVE C HWY 95 @ AVE D	0		257 257	0	0				10 0		3		0 5	0	0 8		0	13		0 15	0	0	18		21	0 0			J 33 D 33		0 20		0 19	0		11 0		10	0 0	21 21	0 0	
MAIN ST SOMERTON OPP CHOLLA	8	7	257	0	0	-	-		10 0		3		0 5	0	0 8			13		0 15		-	18 0		21	1 1	-	6 3		-	0 20	-	0 19	0		11 0			0 0	21	0 0	
MAIN ST SOMERTON OF P CHOEDA MAIN ST SOMERTON @ COLUMBIA	23	18	255	0	0		0		8		3	1			1 0			14	2	1 16				1 1	20	4 2		4		2	1 20	2	1 19	0		11 1		15	0 1	21	0 1	
MAIN ST SOMERTON @ COLUMBIA MAIN ST SOMERTON @ SOMERTON AVE	6	5	264	1	0	-	0	2	7		5	-	1 5	0	0 9		0	14		0 16			19 1			4 2 0 0		4 .		2	0 20	-	0 19	0		11 0	1 I 1 0		0 0	21	0 0	
MAIN ST SOMERTON @ SOMERTON AVE	47	28	265	2	0	-	-	0 1	8		5	2	0 5	4	1 1		-	14		1 18				4 3	20	4 3		6 1		4	0 20 2 21	4	2 20	1		11 0			2 1	21	1 2	
MAIN ST SOMERTON @ STATE AVE MAIN ST SOMERTON @ CARLISTE	5	28 5	284	1	0	-	0		8 0		6	2	1 0	4	0 1			10		0 18			20 1		22	4 3	-		5 39 1 39	4	2 21 0 21		2 20	0		11 0		16	2 1	21	0 0	
MAIN ST SOMERTON @ COALISTE MAIN ST SOMERTON @ CESAR CHAVEZ	8	-	288	0	0	-	-	-	9 1		6		0 7		0 1			17		0 18			20 20		21			1 .		0	0 21	-	0 20	0		11 1			0 0	21	0 0	
HWY 95 @ HOUSING DEPT	4	5	288	1	0	-	0	0	9 1		6	1	0 7	1	0 1		0	17		0 18		0	20 20		21	1 1	27		1 39	0	0 21	0	0 20	0		11 0		16	0 0	21	0 1	
HWY 95 @ HOUSING DEPT HWY 95 @ COUNTY 18TH ST	4	4	288	1	0		0	0	9 0		6	0	0 7	0	0 1		0	17	-	0 18	-	-	20 1		21 21	0 0		1 1	- 39 - 30	0	0 21	0	0 20	0		11 0		16	0 0	21 21	0 0	
MAIN ST GADSEN @ 1ST AVE		2	288 293	1	0		0		2	, ,		1			0 1		0	17		0 18				0 0 0 0	21	0 0	27	0 0	, 39 , 30		0 21	0	0 20	0		11 0		16	0 0	21 21	0 0	
MAIN ST GADSEN @ 151 AVE MAIN ST GADSEN @ 4TH AVE	Ĺ	4	293 296	1	0	11	1	0 1	10 (. 0	,		0 8	1	0 1		0	18 18		0 18				0 0 0 0	21 21	0 0		0 1	J 39 D 39	0	0 21	0	0 20	0		11 0		16	0 0	21 21	1 0	
MAIN ST GADSEN @ 41H AVE MAIN ST GADSEN @ 6TH AVE	4	-	296 296	0	0		1		10 0		,		0 8	, ·	0 1		0	18		0 18			21 0			0 0		0 1		0	0 21	0	0 20			11 0			0 0	21 21	0 0	
	1	0		0	0		0		10 0		,		0 8		0 1		0	18		0 18			21 0		21	0 0		1 0		0	0 21	0	0 20	0		11 0		16	0 0	21	0 0	
HWY 95 @ COUNTY 20 1/2 S	-	37	297		1		-	0 1	9 0		,	0		0	1 1			18		0 18 2 17		-	19		21	1 5			J 40 5 36		0 21 3 19	-	0 20 3 18	1	-			16	0 2		0 1	
COUNTY 22ND ST @ WALMART COUNTY 22ND ST @ SECOND APA	11 0	3/	271 269	0	1		0	1 1	9 0		6		1 /		1 1			17		2 1/			19 .		19 19	1 5		2 1	5 36 1 35	1	3 19 1 19	1	3 18 1 18	1		11 1 11 0		15 15	0 2	19 19	0 0	
4TH AVE @ BRISAS BL	1	3	269	0	0		0	0 1	9 1		6		0 7	0	0 1		0	17		0 1/			19 1		19	0 0		0 3	1 35 1 34	0	1 19 0 18	-	1 18	0		11 0		15	0 0	19	0 0	
4TH AVE @ UNION ST	1	4		0	0		0		9 1		0	0	· /	0					-		-	-			19	0 0		0		0	0 18 1 17	-		0		10 0			0 1	19	0 0	
4TH AVE @ UNION ST 4TH AVE @ JUAN SANCHEZ BL	0	10 17	256 240	0	3		0	0	9 0		5	0	U 7	0	0 1		1	16 15	0	0 18		-	19 0		19	0 1	22	0	1 33 3 30	0	1 17 1 16	0	1 16 1 15	0		10 0		15 14	0 1	18	0 0	
4TH AVE @ JUAN SANCHEZ BL 4TH AVE @ C ST	0	17	240 222	0	3		-	-	8 0		5	-	1 6	0			-	15 14	-	1 17 0 16	-	-	18 0		17 16	0 2		0		0	1 16 4 12	0	1 15 4 11	0	-	10 0				17 17	0 0	
4TH AVE @ C ST 4TH AVE @ B ST		18			3		-	-			-			0			-								16 16			-		-												
	0	6	216	0							5			0				14										0 :		0	1 11 1 11		1 10			9 0			0 1	16	0 1	
URTUZUASTEGUI ST @ CESAR CHAVEZ	0	2	214	0	0					0				0	0 1		_	14		0 16				0 0	-	0 0			28	-			1 10			-			0 0		0 0	
2ND AVE AND B ST	0	214	0		4	0			0	5			6 0		13 (_	14	0		16 0			0	16	0	20			8 0		11 0		10 0		-	0	13		16		8	
Total	545	545		16			16	16	1	8 18		20		29	29	31	31		32	32	37	37	4	16 46		47 43	'	74 7	4	37	37	36	36	19	19	30	0 30		33 33		23 2	
	•			To 95	nb @ 7:09	am						To 95nb	@ 8:39 am								· ·											•		•								

Bus Stop		Total		5:56			6:09 AN			39 AM		7:09 AM		8:06 A			9 AM		9:06 AM		10:06			06 AM		12:06 PM		1:06 PM		2:06 PM		3:02 PM		:06 PM		5:02 PM		5:36 PM		6:06 PM		7:06 PM	
	ON		LOB	ON OI			OFF	LOB		OFF LC		OFF	LOB	ON OFF			OFF LOB	ON		LOB	ON OF			OFF LO	B ON	OFF L			LOB O	N OFF LO		OFF LOB		OFF LOB	ON	OFF LC	B ON	OFF LOS	ON		LOB ON	N OFF LC	.OB
2ND AVE @ B ST					0			27	22				25	28	28	23	23	11		11	24	24	21	21	l 19		19 17		17 1	9 1		15	14	14		1		10	8	Jan La	8 9	9	9
ADVANCED CALL CENTER	0		304		0			27		0 2																					0	0 15			0	0 1							
MAIN ST @ JUAN SANCHEZ BL	12		314		0		0	27	1	0 2				2 0		0	0 23	1	0	12	1 0	25		0 22			20 1	0	18 1	1 0 1	9 1	0 16	0	0 14	1	0 1	3 0	0 10	0	0	8 0		9
HWY 95 @ LAKIN DR	4	3	315		0	0	0	27	0	0 2	3 1	1	25	1 0	30	1	0 24	0	0	12	0 0	25	0	0 22	2 0	0	20 0	0	18 0	0 0 2	0 0	0 16	0	0 14	0	0 1	3 0	0 10	0	0	8 0	0 9	9
HWY 95 @ ESTIBELLA DR	2	2	316		0	0	0	27	0	0 2	3 0	1	25	0 0	30	1	0 25	0	0	12	0 0	25	0	0 22	2 0	0	20 0	0	18 0	0 2	0 0	0 16	0	0 14	0	0 1	3 0	0 10	0	0	8 0	0 9	9
HW 95 @ PICENO AVE	0	0	316		0	0	0	27	0	0 2	3 0	0	25	0 0	30	0	0 25	0	0	12	0 0	25	0	0 22	2 0	0	20 0	0	18 0	0 2	0 0	0 16	0	0 14	0	0 1	3 0	0 10	0	0	8 0	0 9	9
HWY 95 @ WALMART	20	23	313		0	3	0	30	1	1 2	3 3	1	26	1 2	30	1	1 25	1	1	11	1 3	23	1	3 20	1	3	18 1	2	17 1	1 2 1	9 1	1 16	1	1 14	1	1 1	3 0	1 10	0	0	8 0	0 9	9
HWY 95 @ COUNTY 20 1/2	0	1	312		0	0	0	30	0	0 2	3 0	0	26	0 0	30	0	1 24	0	0	11	0 0	23	0	0 20	0	0	18 0	0	17 0	0 1	9 0	0 16	0	0 14	0	0 1	3 0	0 10	0	0	8 0	0 9	9
MAIN ST GADSDEN @ COUNTY 1	1	4	309		0	0	0	29	0	0 2	3 0	0	26	0 0	30	0	0 24	0	0	11	0 0	23	0	0 20	0	0	18 0	1	16 0) 1 1	8 0	0 16	0	0 14	0	0 1	3 0	0 10	0	0	8 0	0 9	9
MAIN ST @ 5TH AVE	1	4	306		0	0	0	29	0	0 2	3 0	0	26	0 0	30	0	0 24	0	0	11	0 1	23	0	1 20	0 0	0 :	18 0	0	16 0	0 1	8 0	0 15	0	0 14	0	0 1	3 0	0 10	0	0	8 0	0	9
MAIN ST @1ST AVE	4	9	301		0	1	0	30	0	0 2	3 0	0	26	0 0	30	0	2 22	0	0	12	0 0	23	0	1 19	0	1	18 0	1	15 0) 1 1	7 1	1 16	0	0 14	0	1 1	2 0	1 9	0	0	8 0	0 9	9
HW 95 @ COUNTY 18TH ST	0	1	300		0		0	30	0	0 2	3 0	0	26	0 0	30	0	1 21	0	0	12	0 0	23	0	0 19		0	18 0	0	15 0	0 0 1	7 0	0 16	0	0 14	0	0 1	2 0	0 9	0	0	8 0	0	9
HWY 95 OPP HOUSING SUB	4		301		0		0	30	0	0 2		0	27	1 0	30	0	0 21	0	0	12	0 0	23	0	0 19		0	17 0	0	15 0	0 1		1 15	0	0 14	0	0 1	2 0	0 9	0	0	8 0		9
MAIN ST SOMERTON @ CESAR CHAVEZ	5	11	295		0		-	30	1	0 2				0 1	30	0	0 21	0	-	12	0 1	22	0	1 19		1	17 0	1	15 0			1 14	0	1 13	0	1 1	1 0	0 9	0	0	7 0		· ·
MAIN ST SOMERTON @ FEDERAL	3	9	288		0			31	0	0 2		0	20	0 1	20	0	0 21	0	0	11	0 1	21	0	1 18		-	17 0	1	14 0			1 14	0	1 12	0			0 0	0	0	7 0		
MAIN ST SOMERTON OPP STATE			276		0			31	1	1 2			30	2 2	29	1	2 20				1 2	20	1	2 17			15 1	1	12 1	, 1 1 3 1		3 12	1	2 11	1			0 9			7 0		7
							1			6 1		-	24	2 2	29	1	2 20	1	1		1 2	20	-	0 1	-	-							0		0	2 5		1 0	0	1	6 0		
MAIN ST SOMERTON @ SOMERTON AV MAIN ST SOMERTON @ BINGHAM	6 15	32	251		0		•	24	1			,	24		28		. 19		-	11	. 1	19	0	0 1		1	15 0	1				1 11	0	1 10		1 8	-	0 8		0	0		<u>_</u>
-		23	243				1	24	U	1 1		3	25	1 3	26	1	1 19	1	1	11	1 2	18	1	2 16	1	2	14 1	2	11 2	2 2 1		2 11	U	1 9	1	1 8	0	U 8	U	U	0	0	'
MAIN ST SOMERTON @ CHOLLA		2	242		0		0	24	0	0 1				0 0	26		0 19	0	0		0 0	18	0	0 16		-	14 0		10 0			0 11	0	0 10	0	0 8	. 0	0 8	0	0	6 0		7
HWY 95 @ AVE D		0	241		0		0	24	0	0 1				0 0	26		0 19	0		11	0 0	18	0	0 16		-	14 0		10 0	0 0 1		0 11	0	0 10	0	0 8	0	0 8	0	0	6 0		7
HWY 95 @ AVE C		2	240		0	0	0	24	0	0 1	7 0	0	23	0 0	26	0	0 19	0	0	11	0 0	18	0	0 16	5 0	0	14 0	0	10 0	0 1	_	0 11	0	0 9	0	0 8	0	0 8	0	0	6 0	0 3	7
COUNTY 16TH ST @ RINCON DE ESLAN/		0	240																												0	0 11			0	0 8							
COUNTY 16TH ST @ PASO DESCANSO	0	0	240																												0	0 11			0	0 8							
COUNTY 16TH ST @ AVE B		2	239											0 0	26		0 20	0	0	11	0 0	17	0	0 16	5 0	0	14 0			0 1		0 10	0	0 9	0	0 8			0	0	6		
COCOPAH CASINO MAIN ENT	17	19	238		0	1	1	24	0	0 1	7 1	1	23	1 1	25	0	1 19	1	1	11	1 1	17	1	1 16	5 1	1 :	14 1	1	10 1	1 1	3 2	2 11	2	2 9	2	1 9	1	1 7	2	1	6 1	1 :	7
HWY 95 @ COUNTY 15TH ST	0	1	237		0	0	0	24	0	0 1	7 0	0	23	0 0	25	0	0 19	0	0	11	0 0	17	0	0 15	5 0	0	14 0	0	10 0	0 1	3 0	0 11	0	0 9	0	0 9	0	0 7	0	0	6 0	0 1	7
COUNTY 16TH STREET @ PATRICIA	0	1	237		0	0	0	24	0	0 1	7 0	0	23	0 0	25	0	0 19	0	0	11	0 0	17	0	0 16	5 0	0	14 0	0	10 0	0 1	3 0	0 11	0	0 9	0	0 9	0	0 7	0	0	6 0	0 7	7
32ND ST @ AVE B	0	2	235		0	0	0	24	0	0 1	7 0	0	22	0 0	25	0	0 19	0	0	11	0 0	17	0	0 16	5 0	0	14 0	0	10 0	0 1	3 0	0 11	0	0 9	0	0 9	0	0 7	0	0	6 0	0 7	7
21ST DR @ 32ND ST	0	3	232		0	0	2	22	0	0 1	6 0	0	22	0 0	25	0	0 19	0	0	10	0 0	17	0	0 16	5 0	0	14 0	0	10 0	0 1	3 0	0 10	0	0 9	0	0 9	0	0 7	0	0	6 0	0	7
21ST DR @ LIBRARY	6	6	232		0	1	1	22	0	0 1	6 0	0	22	0 0	25	0	1 18	0	0	10	0 0	17	0	0 16	5 1	0	14 0	0	10 1	1 1 1	3 0	0 11	0	1 9	1	0 1	0 0	0 7	0	0	7 0	0	7
21ST DR @ YUMA CATHOLIC HS	0	22	211	0 0	0	0	2	20	0	9 8	3 0	6	16	0	1 24	0	1 17	0	0	10	0 0	17	0	1 15	5 0	0	14 0	0	10 0	0 1	3 0	0 10	0	0 9	0	0 1	0 0	0 7	0	0	7 0	0 7	7
26TH ST @ 23RD AVE (WYTC)	62	121	152	0 0	0	2	14	8	1	5 4	3	13	6	4 15	14	0	5 12	4	7	8	5 9	13	7	9 13	6	8	11 5	7	8 1	0 8 1	4 5	6 9	4	4 8	2	4 8	1	3 5	3	3	7 1	. 2 6	6
AVE B @ 24TH ST	4	1	154	0 0	0	1	0	9	0	0 4	ı 0	0	6	0 0	14	0	0 12	0	0	8	0 0	13	0	0 13	3 0	0 :	11 0	0	8 0	0 1	4 0	0 9	0	0 9	1	0 9	0	0 5	0	0	6 0		6
24TH ST @ 21ST DR		3	154	0 0	0	0	0	9	0	0 4	. 0	0	6	0 1	13	0	0 12	0	0	7	0 0	13	0	0 13	3 O	0 :	11 0	0	8 0	0 1	4 1	0 10	0	0 9	0	0 9	0	0 5	0	0	7 0	0 0	6
24TH ST @ 18TH AVE		2	154	0 0	0	0	0	9	0	0 4	. 0	0	6	0 0	13	0	0 12	0	0	7	0 0	13	0	0 13	8 0	0	11 0	0	8 0	0 1	4 0	0 10	0	0 9	0	0 9	0	0 5	0	0	7 0	0	6
24TH ST @ YUMA REG MED CTR		22	136	0 0	0	0	1	7	0	1 3		2	5	0 3	10	0	1 11	0	1	6	1 2	11	0	2 11	1	2	10 1	1	8 1	1 2 1		1 9	0	1 9	0	1 8		0 5	0	0	6 0	1 1	5
24TH ST @ 18TH AVE		12	128	0 0		0	1	7	-	0 3		-	5	0 1	10	0	0 11	1	-	7	0 1	11	1	1 10		1	9 0	1	7 0			1 9	0	1 8	0	1 7		0 5	-	0	6 0		
4TH AVE @ 24TH ST	9	17	120	0 0		1	1	, 7	0	0 3		0	5	0 1	10	0	1 10	1	1	7	1 1	11	1	1 10		1	9 1	1	7 1	, 1 1 1 2 1		1 8	1	- 0	1	2 6		0 5	0	2	4 0	-	3
4TH AVE @ 22ND ST		5	119	0 0		0	0	, 7	0	0 7	1	0	5	0 0	10	0	0 10	0	0	7	0 0	11	1	1 10		1	9 0	0	7 0			1 8	0	- 0	0	0 6		0 4	0	0	4 0		3
4TH AVE @ 20TH ST	5	35	89			0		, 6				1		1 5		0	- 10	, in the second	2		1 5		1		1		- 1	2	-				, in the second	1 7	0			0 4	, in the second se	0	4 0		
4TH AVE @ 18TH ST	10	35 14	85	0 0		0	-	6	0			1			,		- 0	1	1	-		6	2	- 0	1	3	c 1	2	6 1	. 1 9		1 7	0	. /	0	1 7		0 4		0	4 0		
41H AVE @ 16TH ST	10 6	14 5	85 96				0	6	0	0 1		1	*	1 1	4	0	2 6		1	4	1 1	6	1		0	-	0 1 6 4	1	6 0			1 /	0	1 6	0	1 5		0 4	0	0	4 0		
		3	80			1	0	6	0	0 1		0	3	0 0	4	0	0 0	0	0	4	0 0	6	0	0 0	0	0	6 0	1	0 0		, 1	0 7	0	0 0	0	0 3		0 4	0	0	4 0		
4TH AVE @ 14TH ST			84		1	0		0		- 1			3		4					4			-						0 0	, , ,		· /		0 6	-	- 5		U 4					-
4TH AVE @ 12TH ST	1	4	81	υσ	1	0	0	6	0	U 1	. 0	0	3	U 0	4	0	υ 6	0	0	4	U 0	6	0	υ 6	0	0	6 0	0	S (0	0 7	0	υ 6	0	0 5	0	2 2	0	-	4 0		4
4TH AVE @ 10TH ST	3	12	72	0 0) 1	0	0	6	1	0 1	. 0	0	4	0 0	4	0	1 5	0	0	4	0 0	5	0	1 5	0	1	5 0	1	5 () 2 (5 0	2 5	0	1 5	0	1 4	0	0 2	0	1	3 0		
4TH AVE @ 8TH ST	2		67	0 0	1	0	0	6	0	0 1	. 0	0	3	0 1	4	0	0 5	0	0	4	0 1	5	0	1 5	0	1	4 0	1	4 0) 1 (5 0	1 5	0	0 5	0	0 4	0	0 2	0	0	2 0		
4TH AVE @ 5TH ST	-	9	58	0 0) 1	0	3	3	0	0 1	. 0	1	2	0 0	4	0	0 5	0	0	4	0 0	5	0	0 5	0	0	4 0	0	4 0) 1 !	6 0	1 4	0	1 4	0	1 3	0	0 2	0	0	2 0		
4TH AVE @ GISS PKWY		11	48	0 0	1	0	0	3	0	0 1	L O	0	2	0 0	3	0	0 5	0	0	3	0 1	4	0	1 4	0	1	4 0	1	3 () 1 4	1 0	1 3	1	1 4	0	1 2	0	1 1	0	0	2 0		1
1ST ST @ 4TH AVE	1		44	0 0	1	0	0	3	0	0 1	L 0	0	2	0 0	3	0	1 4	0	0	3	0 0	4	0	0 4	0	0	3 0	0	3 (0 0	1 0	0 3	0	1 3	0	0 2	0	0 1	0	0	1 0		1
1ST ST @ 1ST AVE	0	2	42	0 0	1	0	0	3	0	0 1	L 0	0	2	0 0	3	0	1 3	0	0	3	0 0	3	0	0 3	0	0	3 0	0	3 0	0 0	۰ o	0 3	0	0 3	0	0 2	0	0 1	0	0	1 0	0 3	1
1ST ST @ GILA ST	1	7	36	0 0	1	0	0	2	0	0 0	0 0	0	2	0 1	3	0	0 3	0	0	3	0 1	3		0 3	0	1	3 0	0	3 (1 1	8 0	1 2	0	1 2	0	0 2	0	0 1			1 0	0 :	1
GILA ST @ 3RD ST (DTC)	0	36	0	1	0		2	0		0 0		2	0	3	0		3 0		3	0	2	0		3 0		3	0	3	0	3 (2 0		1 0	_	2 0		1 0		1	0	1 0	0
Total	548	548		1 1		42	42		29	29	46	46		48 48		29	29	26	26		42 42	2	44	44	39	39	35	36	4	2 42	35	35	28	28	23	23	14	14	14	14	11	1 11	
10141	540	340				-2	2				40			40							- 42	-				33		30				55					14	**					

Route 95 Highway 95 Northbound Weekday Boardings and Alightings July 2019 - February 2020

to 2EB @ 6:20a

to 2EB @ 7:20a

to 2EB @ 7:40a



Defining the cities of tomorrow www.ibigroup.com

CONTACT US

IBI GROUP

18401 Von Karman Avenue, Suite 300 Irvine, CA 92612 tel 949 833 5588 fax 949 833 5511 **ibigroup.com**

Copyright © [2019] IBI Group



Yuma County Intergovernmental Public Transportation Authority

2715 East 14th Street, Yuma, AZ 85365-1900, Telephone: 928-539-7076 Fax: 928-783-0309, email: <u>info@ycipta.az.gov</u>, Web: <u>www.ycipta.az.gov</u>

May 19, 2021

Discussion and Action Item 2

To:	Yuma County Intergovernmental Public Transportation Authority
	Board of Directors
From:	Shelly Kreger, Transit Director
Subject:	Discussion and or action regarding award of legal contract to the firm of Benesch, Shadle & White, PLC

<u>Requested Action:</u> Staff recommends that the Yuma County Intergovernmental Public Transportation Authority Board of Directors approve the award of legal contract to the firm of Benesch, Shadle & White, PLC.

<u>Background and Summary:</u> YCIPTA released the Legal Services RFP on March 22, 2021. The RFP was advertised with Arizona Transit Association (AzTA), Southwest Transit Association (SWTA), Mass Transit magazine in addition it was emailed to approximately thirty (30) law firms around the state of Arizona, California and Oregon.

The proposals were due to YCIPTA on April 30, 2021 by 4:00 pm. Only two were received, one from Benesch, Shadle & White, PLC and Hengl & Cowan, PLC. The proposals were distributed to the review committee which consisted of Dr. Michael Sabath, Susanna Zambrano and myself.

The committee then met via ZOOM on May 12 to discuss the proposals and scores. The scores are as follows:

Scoring Legal Services

RFP

DBE Participation (10 pts)	10	10	0	
Compensation (25 pts)	20	43 20	20	
Hengl & Cowan Experience (65 pts)	49	45	16.25	
Evaluator	MS	SK	SZ	

Yuma County Intergovernmental Public Transportation Authority Board Of Directors Dr. Michael Sabath – Chairman - Northern Arizona University, Jerry Cabrera – Vice Chairman - City of Somerton, Ralph Velez – Sec/Treas - City of San Luis, Philip Rodriguez – City of Yuma, Larry Killman – Town of Wellton, Brian Golding, Sr.-Quechan Tribe, , Paul Soto – Cocopah Tribe, Susan Thorpe – Yuma County, Susan M. Zambrano - Arizona Western College

Shelly Kreger, Transit Director 263

Benesch, Shadle & White

0.0	0.0	275
0	0	
25	25	
65	65	
	25 0	00 00

The firm Hengl & Cowan, PLC was considered incomplete as it had several missing elements that were required as part of the RFP, but was scored anyways due to there only being two that were submitted. The committee agreed that this firm did not score high in the experience category and scored slightly under in compensation compared to Benesch, Shadle & White, PLC.

The firm Benesch, Shadle & White, PLC scored high in experience due to Mr. Benesch's work with YCIPTA over the past 12 years as well as the experience of one of the associate attorneys and her Masters in Government. The firm also received full points in the compensation department as the monthly rate is what we are currently paying.

Financial Impacts: None.

Budgeted: Yes

<u>Recommended Motion:</u> Staff recommends that the Yuma County Intergovernmental Public Transportation Authority Board of Directors approve the award of legal contract to the firm of Benesch, Shadle & White, PLC.

Legal Counsel Review: N/A

Attachments: Benesch, Shadle & White, PLC Proposal

For information regarding this agenda item, please contact Shelly Kreger via email to: skreger@ycipta.az.gov or call 928-539-7076, extension 101.

Approved for submission:

husthay

Shelly Kreger Transit Director

Yuma County Intergovernmental Public Transportation Authority Board Of Directors Dr. Michael Sabath – Chairman - Northern Arizona University, Jerry Cabrera – Vice Chairman - City of Somerton, Ralph Velez – Sec/Treas - City of San Luis, Philip Rodriguez – City of Yuma, Larry Killman – Town of Wellton, Brian Golding, Sr.-Quechan Tribe, , Paul Soto – Cocopah Tribe, Susan Thorpe – Yuma County, Susan M. Zambrano - Arizona Western College

Shelly Kreger, Transit Director

PROPOSAL FOR LEGAL SERVICES

to

Yuma County Intergovernmental Public Transportation Authority

April 30, 2021

Benesch, Shadle & White, PLC 833 E. Plaza Circle, Suite, 100 Yuma, AZ 85365 Phone: (928) 783-8321 Fax: (928) 783-4123 www.yumalawyers.com

265

PART ONE: Price Proposal

Billing Rate Summary in Fee Per Hour

Contract Period: July 1, 2021 through June 30, 2024, plus option years ending June 30, 2025 and June 30, 2026¹

(hourly rates by fiscal year)

		FY' 21-22	FY' 22-23	FY' 23-24	FY' 24-25	FY' 25-26
Partner	Wayne C. Benesch	\$300.00	\$300.00	\$300.00	\$325.00	\$350.00
Partner	Trevor T. White	\$250.00	\$250.00	\$250.00	\$275.00	\$300.00
Associate	Elizabeth A. Norton	\$200.00	\$200.00	\$200.00	\$225.00	\$250.00
Paralegals		\$100.00	\$100.00	\$100.00	\$100.00	\$100.00

Contract Period: July 1, 2021 through June 30, 2024, plus option years ending June 30, 2025 and June 30, 2026

(hourly rates by fiscal year)

Retainer Rate	FY' 21-22	FY' 22-23	FY' 23-24	FY' 24-25	FY' 25-26
Total for Year	\$12,000.00	\$12,000.00	\$12,000.00	\$14,400.00	\$14,400.00

Retainer Rate Includes: Review of agreements and providing legal advice to the Transit Director and YCIPTA Board of Directors, review of agenda items for Board of Directors meeting, attendance at YCIPTA Board of Directors meeting when requested, administrative supplies, mailing, phone calls and emailing pertaining to review of agreements. The retainer rate is calculated based upon an expected need of four (4) hours' worth of service a month.

Incremental Billing Rates outside of Retainer Rate- For work done, not included in the above described retainer rate, the cost will be the hourly rate of the person performing service.

Minimum time billed- .10 of an hour

Copy cost per sheet- standard copies, no cost to YCIPTA, exceptionally large jobs to be negotiated, costs of copies typically \$.10 per page (pre-notification of cost to YCIPTA before incurred)

¹ Any associate hired after the execution of an agreement shall be billed at their hourly rate, not to exceed the stated rate of Elizabeth A. Norton

Fax Costs per sheet- standard faxes, no cost to YCIPTA, exceptionally large jobs to be negotiated, costs of fax typically \$.10 per page (pre-notification of cost to YCIPTA before incurred)

Postage- Actual amount required by U.S. Postal Service or contracted courier service

Court Costs- Actual amount as required by Clerk of the Court's Fee Schedule

Services Fees- Actual amount charged by Process Server

Recording Fees- Actual amount charged by County Recorder's Fee Schedule

Travel costs- local travel-no costs charged. Commercial travel at actual costs (only as pre-approved by YCIPTA)

PART TWO: Authorization for Proposal

This proposal is submitted by Benesch, Shadle & White, PLC, an Arizona professional limited liability company. The members of the firm are TW Family, Inc., represented by its President, Trevor T. White, and Wayne C. Benesch. Trevor T. White is the managing partner of the firm. As such, this proposal is signed by both Trevor T. White and Wayne C. Benesch, in their respective authorized capacities to bind the company.

MEMBERS:

Benesch Wayne C. Benesch

TW Family, Inc.

Trévor T. White, President

MANAGER:

Trevor T. White

PART THREE: Firm Profile

Benesch, Shadle & White, PLC is a general practice law firm servicing clients in both Arizona and California since 1920. The firm is committed to providing the highest quality legal services to its clients. Members of the firm have substantial experience and expertise in contracting, business and corporate law, administrative and regulatory law, real estate law, estate planning, trusts, probate, and agricultural law.

Our attorneys are deeply rooted in our community of Yuma and take great pride in the high level of practice that has been maintained in the firm for the past 100 years, with nine partners matriculating to the bench, and some of these partners have become US Federal Judges, Superior Court Judges and Municipal Court Judges. Current firm members are licensed in Arizona, California, Texas and New Mexico.

The Benesch, Shadle & White team of attorneys consists of three attorneys, the firm's partners Wayne C. Benesch, Trevor T. White, and the firm's associate attorney Elizabeth A. Norton. The firm's offices are located at 833 E. Plaza Circle, Suite 100, Yuma, AZ 85365. Believing in the value of knowing the local community in which we serve, we do not maintain offices in any other location.

PART FOUR: Firm's History Profile

Benesch, Shadle & White is the merger of two of Yuma's most experienced firms. The first firm, most recently Shadle & White, PLC, originally formed in 1920 under William H. Westover and has continually served the Yuma Community since its inception. Mr. Westover led the firm until his retirement, and then the firm was led by Stephen P. Shadle until his passing 2020, along with his partner Trevor T. White, who continued to lead the firm through the merger establishing Benesch, Shadle & White, PLC.

The second firm Benesch & Davy, P.C. was founded in April 1976 under the name Byrne, Bradshaw, Ellsworth, Benesch & Thode. The firm was led by Mr. Byrne until his death in 1994 and was then under the direction of Mr. Wayne C. Benesch through the recent merger establishing Benesch, Shadle & White, PLC.

Bringing together these two firms Wayne C. Benesch and Trevor T. White continue the excellent work and dedicated services clients have come to know and trust. Members of the firm have served the community extensively, with Mr. Benesch having been a former Chairman of the Board of the Yuma County Chamber of Commerce and a former El Presidente of Caballeros de Yuma. Firm members have been instrumental in the founding and leadership of such organizations as Yuma Leadership, Yuma County Town Hall and an organization for the purpose of addressing Yuma County's growth needs, the Southwest Arizona Futures Forum. Representatives of the firm have worked extensively with Yuma Executives Association, CASA of Yuma, Salvation Army, and many other civic organizations.

While individual attorneys within the firm have areas of emphasis, the firm prides itself in extensive cross-over and cooperation amongst the attorneys to better serve clients' needs. This gives the firm a depth of knowledge and ability to handle multiple practice areas as may be needed for any individual project. The resumes and samples of work product provided below, demonstrate the firm's experience with public and quasi-public entities, as well as its knowledge base in real estate, development, corporate law, contracting and litigation. A representative list of transactions, clients and dates of services, are as follows²:

Project	Client/Dates
Organizational Representation:	Greater Yuma Port Authority(GYPA)(2005-
- Review/revision of board resolutions,	Present)
attendance at meetings, review of	Industrial Development Authority for the City
correspondence and documents	of Yuma(IDA) (1983-present)

² Due to ethical constraints, Benesch, Shadle & White is not at liberty to disclose the names of clients, or specifics regarding representation in legal matters, except where the proceedings are public record, or where the client has authorized us to make public disclosure. Should the Yuma County Intergovernmental Public Transportation Authority desire any additional information regarding a specific transaction or representation, the firm will endeavor to provide additional information as permitted.

 Ensure compliance with open meeting laws & Public Records Preparation of legal opinions or memoranda 	Yuma Metropolitan Planning Organization(YMPO) (2000-present) Yuma County Airport Authority(YCAA) (2007- present) Yuma County Intergovernmental Public Transportation Authority(YCIPTA) (2012- present) Yuma Private Industry Council(YPIC) (1996- 2006) Job Services Counseling Firm- 2004-2005 Various businesses (including international corporations), non-profits, and quasi- governmental organizations
General Corporate:	
 Preparation of corporate and LLC minutes, resolutions, and/or qualifying foreign corporations, and/or preparation of organizational documents 	Over one hundred (100) corporations and limited liability companies, both for profit and non-profit
- Prepare corporate compliance documents	Several Public and quasi-public entities
- Prepare conversion documentation	
Real Estate (Other than Litigation):	
- Declaration of Protective Covenants and	GYPA (2005-present)
Restrictions review and/or preparationCompliance and review of Home Owners	Multi-million dollar industrial park (2000- present)
Association management	Various Homeowners Associations
- 1031 Exchange of Real Property	Several dozen corporations and limited
- Sale, Gift, and/or Transfer of Real Property	liability companies, both for profit and non-
- Ensure compliance as landlord for residential, commercial, and industrial	profit
property	
Development:	
- Lease preparation and/or review for	Yuma County National Heritage
Shopping Centers, Commercial, Retail and	Area(YCNHA) (2002-present)
Industrial	GYPA (2002-present)
- Purchase Agreement/ Escrow Instructions,	Several dozen corporations and limited
Letters of Intent	liability companies, both for profit and non-
 Prepare Loan documents for construction of commercial property 	profit Multiple private individual clients
 Planning and Zoning variance applications, 	And the private material energy
special permit requests, rezoning requests	
- Applications of licensure in regulated	
industries	

 Joint Project with Public Entities: Development Agreements Intergovernmental Agreement (MOU) on Transportation Coordination of Development of port of entry with various public entities Improvement District research Communities Facilities District research Review of contracts regarding civilian contractors on federal lands Dissolution of improvement district upon completion of goal 	YCIPTA (2007-present) YCAA (2007-present) GYPA (2009) Confidential (2004-present)
 <u>Public Procurement:</u> Research various aspects of public procurement law (federal and state), render legal advice Review and edits to state and federal grant applications 	YCIPTA (2007-present) YCAA (2007-present) GYPA (2009) Confidential (2004-present)
 <u>Contracting</u>: Non-Disclosure and Non-Competition agreements; employment documentation Review/revise contract for transit advertising Independent Contractor Agreements Review/revise business documents Lease Agreements; assignments Redemption agreements Exclusive agency agreements Security agreement, secured promissory notes, deeds of trust Purchase/Sale Agreements, Bill of Sale 	YCIPTA (2007-present) Several dozen corporations and limited liability companies, both for profit and non- profit Sale of beverage wholesaler (2000)
Litigation: - Contract Disputes - Home Owners Association Litigation - Landlord/ Tenant Eviction Actions - Foreclosure on Real Property - Garnishments - Probate and Trust Litigation	Multiple Clientele over several decades

PART FIVE: Resumes of Key Personnel

273

WAYNE C. BENESCH 12172 Via Loma Vista, #9 Yuma, Arizona 85365

Entra	
EDUC. University of Arizona, Tucson, Arizona	ATION
Bachelor of Science	1064
Juris Doctorate	1964
	1967
Langu	JAGES
Speaks Spanish	
Professional	, Experience
Byrne & Benesch, P.C., Law Firm	April, 1976-Present
Yuma, Arizona	
Business and Corporate Law, Civil Matte	e of Practice: Real Estate Law, Commercia ers, Contracts, International Business Law with Act as legal counsel to numerous private anizations and agencies.
Bradshaw & Benesch, Law Firm	April, 1973-March, 1976
Yuma, Arizona	• • •
Partner/Attorney	
Yuma County Attorney's Office	October, 1971 - March, 1973
Yuma, Arizona	
Attorney	
United States Air Force - JAG Corps	December, 1967-September, 1971
Meritorious Service Medal	1971
Professional M	1emberships
tate Bar of Arizona, Member	1967-Present
Committee on Professional Conduct	1975-1980
Local Administrative Committee	1981-1988
Chairman	1986-1988
Disciplinary Hearing Officer	1989-2003
Deer Deviewy Committee	2001-2003

State Bar of Arizona, Member	1967-Present
Committee on Professional Conduct	1975-1980
Local Administrative Committee	1981-1988
Chairman	1986-1988
Disciplinary Hearing Officer	1989-2003
Peer Review Committee	2001-2003
Unauthorized Practice of Law Task Force	
Consumer Protection Committee	
Yuma County Bar Association, Member	1971-Present
President	1974

COMMUNITY	INVOLVEMENT -	CIVIC	ORGANIZATIONS
000000000000000000000000000000000000000		CI VI IC	OVOUTION TIONS

۹.

١

•

Caballeros de Yuma President 1977-78, Board of Directors 1976-80 & 1985-86	1974-Present
Salvation Army Advisory Board, Chairman	1975-1977
Southwest Arizona Town Hall, Founding Member	
Board of Directors Chairman	2005-Present 2006
Arizona-Mexico Commission, Member	1994-2008
Board of Directors	2002-2006
Arizona Town Hall, Member Ten-Time Attendee	1979-Present
Panel Chairman - Five Times Board of Directors	2000-2004
Nominating Committee	1988-2010
Kona Kai International Yacht Club, Member	1998-2005
Board of Directors Commodore	2001-2003 2003
Yuma Leadership, Founding Member Board of Directors	1980-87/91-96
Yuma County Town Hall, Founding Member	
Steering Committee Chairman, 2nd Annual Town Hall	1986 1987
City of Yuma Strategic Planning Program Process Advisory Committee	1989-1991
Yuma County Chamber of Commerce	
Board of Directors	1974-1979
Chairman	1978-1979
City of Yuma Personnel Board	1973-1985
Chairman	1982-1985
YRMC Cancer Center Advisory Council	2016-Present

Trevor Thomas White, ESQ 928.783.8321 ~ <u>twhite@yumalawyers.com</u> 833 E. Plaza Circle, Suite 100, Yuma, AZ 85365

BAR LICENSES

Arizona - #032914, California - #318591, New Mexi	co - #144074		
EDUCATION			
CALIFORNIA WESTERN SCHOOL OF LAW, San Diego, CA Juris Doctor	April 2011		
GONZAGA UNIVERSITY , Spokane, WA Bachelor of Arts Major: Political Science	June 2007		
PROFESSIONAL EXPERIENCE			
BENESCH, SHADLE & WHITE, PLC, Yuma, AZ Managing Partner	May 2016 – Current		
UNITED STATES MARINE CORPS – RESERVES Judge Advocate – Rank: Major (O4)	May 2016 – August 2020		
 Advised and counseled service members, spouses, and comma issues Conducted multiple UCMJ Article 32 Preliminary Hearings 	nds involving various legal		
 UNITED STATES MARINE CORPS - ACTIVE DUTY August 2010 - May 2016 Judge Advocate - Rank: Captain (O3) Assisted and advised various commands as the Deputy Staff Judge Advocate Served as both a trial counsel (prosecutor) and as defense counsel involving misdemeanor and felony crimes Served as legal assistance officer and civil law officer 			
 LAW OFFICES OF CAMERON J. GHARABIKLOU, San Diego, Legal Intern Supported multiple attorneys by assisting with drafting correspondence. Assisted with legal research and discovery for both civil and cr 	January 2010 – May 2010 motions, pleadings, and		
COMMUNITY INVOLVEMENT			
COACH, Yuma, AZFlag Football, Baseball, SoccerHead Coach for multiple teams for both of my two sons now, 8	May 2016 – Current and 6 years old		

276

Elizabeth Norton

Employment: Benesch, Shadle & White PLC November 2017- Present Associate Attorney: managing and assisting in cases involving business formation, compliance, and dissolution; real estate; contracts; corporate representation; grant application; governmental regulation compliance; estate planning; guardianships and conservatorships; and litigation Fourth Judicial District of Iowa, Council Bluffs August 2016- June 2017 Judicial Law Clerk: Provided research and writing assistance to all fifteen judges of the district and county courts for the Fourth District; advised on cases of diverse judicial questions **Douglas County Public Defender Office, Omaha, Nebraska** Summer 2015-May 2016 Senior Certified Law Clerk: Assisted with research and case analysis; conducted client interviews; assisted in jury selection; and handled misdemeanor cases in front of the Country Court of Douglas County Licensure:

Texas State Bar Member in Good Standing Bar Number: 24102287	November 2016
Arizona State Bar Member in Good Standing Bar Number: 034548	July 2018
California State Bar Member in Good Standing Bar Number: 331989	July 2020
Education: Creighton University Law School, Omaha, Nebraska Juris Doctor: Cum Laude GPA: 3.52 (Top 15%)	May 2016
Masters in Government and Organizational Leadership GPA: 3.90	May 2016
Honors and Activities: Certifications: International Law, Litigation, and Criminal Law CALI Award: Law of Armed Conflict, Dean's List, International Law American Constitution Society (President), Phi Alpha Delta (Vice Ju	

(President)

Morningside College, Sioux City, Iowa

Bachelor of Arts: Cum Laude GPA: 3.51 (Triple Major: Political Science, History, International Affairs; Minor: Economics) Thesis: "From Europe to the Stamp Act: The Effects of European Economic Crisis on the American Colonies"

Legal Experience:

World Bank, Washington D.C.

Externship: Worked with legal counsel for the World Bank on creation of an internal system for advising on legal issues and a project focused on cyber security

Creighton Comparative and International Law Journal (CICLJ) January 2015-May 2016 Executive Editor: Revised writing and editing schedule for a more streamlined and effective publication process

Creighton Moot Court Competition

Selected as an Outstanding Oralist during competition rounds of an interschool moot court competition

Nuremberg to The Hague, Omaha, NebraskaFall 2014 – Summer 2015Student Coordinator: After participating in Creighton's Nuremberg to The Hague Study Abroadprogram in the summer of 2014, I was hired as the Student Coordinator the following year.Doubling the Applicants from the previous years' applications, I was asked to be the first studentcoordinator to accompany the group during the program and assist students and faculty with theday-to-day operations of the program.

Community Involvement:

High School Mock Trial: Coaching high school students through a competition in which teams are given a legal case either criminal or civil in nature and prepare and present legal cases against opposing teams for local judges and attorneys.

Odyssey of the Mind: I serve as the regional problem captain for the spontaneous competition for Odyssey of the Mind. Odyssey of the Mind is a program for students from Kindergarten through College competing in a team problem solving competition.

Fall 2016

Fall 2014

Elizabeth Norton

Employment:

Benesch, Shadle & White PLC November 2017- Present Associate Attorney: managing and assisting in cases involving business formation, compliance, and dissolution; real estate; contracts; corporate representation; grant application; governmental regulation compliance; estate planning; guardianships and conservatorships; and litigation

Fourth Judicial District of Iowa, Council BluffsAugust 2016- June 2017Judicial Law Clerk: Provided research and writing assistance to all fifteen judges of the district
and county courts for the Fourth District; advised on cases of diverse judicial questions

Douglas County Public Defender Office, Omaha, Nebraska Senior Certified Law Clerk: Assisted with research and case analysis; conducted client interviews; assisted in jury selection; and handled misdemeanor cases in front of the Country Court of Douglas County

Licensure:

Texas State Bar Member in Good Standing Bar Number: 24102287	November 2016
Arizona State Bar Member in Good Standing Bar Number: 034548	July 2018
California State Bar Member in Good Standing Bar Number: 331989	July 2020
Education: Creighton University Law School, Omaha, Nebraska Juris Doctor: Cum Laude GPA: 3.52 (Top 15%)	May 2016
Masters in Government and Organizational Leadership GPA: 3.90	May 2016
Honors and Activities: Certifications: International Law, Litigation, and Criminal Law CALI Award: Law of Armed Conflict, Dean's List, International Law S American Constitution Society (President) Phi Alpha Delta (Vice Just	

CALI Award: Law of Armed Conflict, Dean's List, International Law Society (President), American Constitution Society (President), Phi Alpha Delta (Vice Justice), Phi Delta Phi (President)

Morningside College, Sioux City, Iowa

Bachelor of Arts: Cum Laude GPA: 3.51 (Triple Major: Political Science, History, International Affairs; Minor: Economics) Thesis: "From Europe to the Stamp Act: The Effects of European Economic Crisis on the American Colonies"

Legal Experience:

World Bank, Washington D.C. Externship: Worked with legal counsel for the World Bank on creation of an internal system for advising on legal issues and a project focused on cyber security

Creighton Comparative and International Law Journal (CICLJ) January 2015-May 2016 Executive Editor: Revised writing and editing schedule for a more streamlined and effective publication process

Creighton Moot Court Competition Fall 2014 Selected as an Outstanding Oralist during competition rounds of an interschool moot court competition

Nuremberg to The Hague, Omaha, Nebraska Fall 2014 – Summer 2015 Student Coordinator: After participating in Creighton's Nuremberg to The Hague Study Abroad program in the summer of 2014, I was hired as the Student Coordinator the following year. Doubling the Applicants from the previous years' applications, I was asked to be the first student coordinator to accompany the group during the program and assist students and faculty with the day-to-day operations of the program.

Community Involvement:

High School Mock Trial: Coaching high school students through a competition in which teams are given a legal case either criminal or civil in nature and prepare and present legal cases against opposing teams for local judges and attorneys.

Odyssey of the Mind: I serve as the regional problem captain for the spontaneous competition for Odyssey of the Mind. Odyssey of the Mind is a program for students from Kindergarten through College competing in a team problem solving competition.

Fall 2016

PART SIX: References

Joe Lau, Financial Services Professional	Ibrahem Razick, President
New York Life Insurance Company	Hyundai of Yuma
1763 W. 24 th St., Suite 100, Yuma, AZ	1125 E. 32 nd St., Yuma, AZ
(928) 344-2450	(928) 344-1100
Tim Terklesen, CPA	Mr. Doug Mellon
Frost, PLLC	Mellon Farms
680 W. 8 th St., Yuma, AZ	2191 South 4 th Avenue, Yuma, AZ
(928) 782-9831	(928) 782-4482
Ms. Gladys Brown, Airport Director	Perry Pensky, Director
Yuma County Airport Authority	Penn Neon Sign Co., Inc
2191 E. 32 nd Street, Yuma, AZ	707 W. 8 th St., Yuma, AZ
(928) 726-5882	(928) 782-2501
Mr. Brian Babbiars	Buna George, Executive Director
Western Arizona Council of Governments	Greater Yuma Port Authority
1235 S. Redondo Center Dr., Yuma, AZ	502 S. Orange Ave., Yuma AZ
(928) 782-1886	(928) 373-1179
Timothy Rooney, CEO	Tom Pancrazi
Datepac, LLC ³	A.T. Pancrazi Real Estate Services, Inc.
2515 S. Avenue 2½ E, Suite 1, Yuma, AZ	350 W. 16 th St., Yuma, AZ
(928) 726-0901	(928) 782-0000

Representative Clients:

- Achieve Human Services, Inc.
- Industrial Development Authority, City of Yuma
- Pilkington Commercial Construction
- Saguaro Foundation
- Yuma Commerce Center
- Yuma County Airport Authority
- Yuma Crossing National Heritage Area Corporation
- Yuma Metropolitan Planning Organization
- Yuma Private Industry Council⁴

³ Former Client

⁴ Former Client

PART SEVEN: Modified Sample Agreement

.

YUMA COUNTY INTERGOVERNMENTAL PUBLIC TRANSPORTATION AUTHORITY INDEPENDENT CONTRACTOR AGREEMENT FOR BENESCH, SHADLE & WHITE, PLC.

This Independent Contractor Agreement ("Agreement") entered into this ______ day of ______, 2021, between YUMA COUNTY INTERGOVERNMENTAL PUBLIC TRANSPORTATION AUTHORITY ("YCIPTA"), with its principal office located at 2715 East 14th Street, Yuma, Arizona, 85365, and Benesch, Shadle & White, PLC, ("Contractor") with its principal office located at 833 E. Plaza Circle, Suite 100, Yuma, AZ 85365. YCIPTA and Contractor shall collectively be referred to throughout this Agreement as the "parties.")

WITNESSETH:

WHEREAS YCIPTA is in need of the services of an independent contractor to perform legal counsel services;

WHEREAS Contractor is willing and able to provide these services related to YCIPTA as an independent contractor;

WHEREAS the parties desire to enter into an Independent Contractor Agreement for said services;

NOW, THEREFORE, YCIPTA and Contractor hereby agree to the following terms and conditions:

SECTION ONE - DESCRIPTION OF WORK

The work to be performed by Contractor includes all administrative services generally performed by Contractor in Contractor's usual line of business, including, but not limited to, those services specified in Schedule A.

SECTION TWO - PRICE AND PAYMENT

YCIPTA agrees to pay Contractor in accordance with the price and payment terms set forth in Schedule B, attached to this Agreement, and Contractor agrees to accept such amounts as full payment for its work and to sign such waivers of lien, affidavits and receipts as YCIPTA shall request in order to acknowledge payment. The not to exceed amount for this Agreement is specified in Schedule B.

SECTION THREE - EXPENSES

YCIPTA may reimburse Contractor for travel and other expenses paid or incurred by Contractor in the performance of services provided under this Agreement as specified in Schedule B.

SECTION FOUR - INDEPENDENT CONTRACTOR RELATIONSHIP

Contractor is an independent contractor and is not an employee, servant, agent, partner or joint venturer of YCIPTA. YCIPTA shall determine the work to be done by Contractor, but Contractor shall determine the legal means by which it accomplishes the work specified by YCIPTA. YCIPTA is not responsible for withholding, and shall not withhold, FICA or taxes of any kind from any payments which it owes Contractor. Neither Contractor nor its employees shall be entitled to receive any benefits which employees of YCIPTA are entitled to receive and shall not be entitled to workers' compensation, unemployment compensation, medical insurance, life insurance, paid vacations, paid holidays, pension, retirement, or Social Security on account of their work for YCIPTA.

SECTION FIVE - TERM

The Term of this Agreement shall begin July 1, 2016, and end June 30, 2019. YCIPTA and Contractor may jointly agree to extend the Agreement up to two (2) one (1) year extensions through June 30, 2020 and June 30, 2021.

SECTION SIX - EMPLOYEES OF CONTRACTOR

Contractor shall be solely responsible for paying its employees. Contractor shall be solely responsible for paying all FICA and other taxes, workers' compensation, unemployment compensation, medical insurance, life insurance, paid vacations, paid holidays, pension, profit sharing and other benefits for Contractor and its employees, servants and agents.

SECTION SEVEN - INSURANCE

Contractor shall furnish YCIPTA with current certificates of insurance coverage for general liability insurance, motor vehicle insurance and such other insurance as YCIPTA may require from time to time. Contractor shall maintain all such insurance coverage and shall furnish YCIPTA with certificates of renewal coverage and proofs of premium payments.

SECTION EIGHT - RISK; INDEMNIFICATION

Contractor shall perform the work at its own risk. Contractor shall indemnify and hold harmless YCIPTA from any claim, demand, loss, liability, damage or expense arising in any way from Contractor's work.

SECTION NINE - ASSIGNMENT

YCIPTA may assign any or all of its rights and duties under this Agreement at any time and from time to time to a successor in interest or related entity without the consent of Contractor. Contractor may not assign any of its rights or duties under this Agreement without the prior written consent of YCIPTA.

SECTION TEN - TERMINATION OF CONTRACT BY EITHER PARTY WITH OR WITHOUT CAUSE

Either party to this Agreement may terminate this Agreement on thirty (30) days prior written notice to the other, with cause (as defined below), without cause or for convenience; provided, however, that if this Agreement is terminated without cause by YCIPTA, Contractor shall be entitled to the continuation of compensation for the period leading up to the date of termination. Termination for cause shall be effective immediately when given. For purposes of this Agreement, "cause" shall mean: (i) conviction of any crime (whether or not involving YCIPTA) constituting a felony in the jurisdiction involved; (ii) engaging in any substantiated act involving moral turpitude; (iii) engaging in any act which, in each case, subjects, or if generally known would subject, YCIPTA to public ridicule or embarrassment; (iv) gross neglect or misconduct in the performance of Contractor's duties under this Agreement; (v) willful failure or refusal to perform such duties as may reasonably be assigned to Contractor; or (vi) material breach of any provisions of this Agreement by Contractor.

SECTION ELEVEN – PROJECT MANAGER

The Transit Director shall be representative of YCIPTA for all purposes under this Agreement. Shelly Kreger, Transit Director for YCIPTA, hereby is designated as the Project Manager. The Project Manager shall supervise the progress and execution of this Agreement.

The Contractor shall assign a single Project Manager to have overall responsibility for the progress and execution of this Agreement for Contractor. Wayne C. Benesch, Partner is hereby designated as the Project Manager for Contractor. Should circumstances or conditions subsequent to the execution of this Agreement require a substitute Project Manager for any reason, the Project Manager designee shall be subject to the prior written acceptance and approval of the YCIPTA Project Manager.

SECTION TWELVE - NON-WAIVER

The failure of either party to this Agreement to exercise any of its rights under this Agreement at any time does not constitute a breach of this Agreement and shall not be deemed to be a waiver of such rights or a waiver of any subsequent breach.

SECTION THIRTEEN - NO AUTHORITY TO BIND CLIENT

Contractor has no authority to enter into contracts on behalf of YCIPTA. This Agreement does not create a partnership between the parties.

SECTION FOURTEEN - COMPLIANCE WITH LAWS

Contractor represents that it has complied with all federal, state and local laws and obtained any necessary business permits and licenses that may be required to carry out the work to be performed under this Agreement. The required Federal Transit Administration (FTA) third party contract clauses are made a schedule to this Agreement (Schedule C). This Agreement is

financed in part with funding received under Section 5307 of the Federal Transit Act. All services performed by Contractor shall be performed in accordance and full compliance with all applicable federal laws and requirements as amended from time to time. Contractor shall also comply with requirements in the FTA Master Agreement, as amended which is available at <u>http://www.fta.dot.gov/documents/17-Master.pdf</u>. Required Federal Forms are made a schedule to this Agreement (Schedule D).

SECTION FIFTEEN - NOTICES

Any notice given in connection with this Agreement shall be given in writing and delivered either by hand to the party or by certified mail, return receipt requested. If notice is delivered by mail, it shall be delivered to the address shown below, or substituted address acknowledged in writing by both parties. The following is the initial address selected by each party:

If to YCIPTA:

Shelly Kreger, Transit Director Yuma County Intergovernmental Public Transportation Authority 2715 East 14th Street Yuma, Arizona, 85365 928.539.7076, ext 101 office 928.783.0309 fax <u>skreger@ycipta.az.gov</u>

If to Contractor:

Wayne C. Benesch, Partner Benesch, Shadle & White, PLC 833 E. Plaza Circle, Suite 100 Yuma, AZ 85365 928.783.8321 office 928.783.4123 fax wbenesch@yumalawyers.com

SECTION SIXTEEN - ENTIRE AGREEMENT

This is the entire Agreement between the parties and any modification of this Agreement or additional obligation assumed by any party in connection with this Agreement shall be binding only if evidenced in writing signed by each party or an authorized representative of each party.

SECTION SEVENTEEN - SEVERABILITY

If any provision of this Agreement or any portion of any provision of this Agreement shall be deemed to be invalid, illegal or unenforceable, such invalidity, illegality or unenforceability shall not alter the remaining portion of such provision, or any other provision hereof, as each provision of this Agreement shall be deemed severable from all other provisions hereof.

SECTION EIGHTEEN - ARBITRATION

In the event that any difference or dispute shall arise as to the interpretation of this Agreement, or the respective rights and obligations of the parties hereunder, or if any matter touching upon YCIPTA's operations, or the management thereof is not conclusively dealt with hereunder, or if this Agreement or any part of it shall be void for uncertainty, then any such difference, dispute or uncertainty shall be referred to arbitration pursuant to The Commercial Arbitration Act of the State of Arizona.

SECTION NINETEEN - ATTORNEYS' FEES

In the event suit is brought or an attorney is retained by any party to this Agreement to seek interpretation or construction of any term or provision of this Agreement, to enforce the terms of this Agreement, to collect any money due, or to obtain any money damages or equitable relief for breach, or to seek recourse in a bankruptcy proceeding, the prevailing party shall be entitled to recover, in addition to any other available remedy, reimbursement for reasonable attorneys' fees for representation in the court (including, without limitation, bankruptcy court), court costs, costs of investigation, and other related expenses.

SECTION TWENTY - COUNTERPARTS

This Agreement may be executed in counterparts, each of which, when taken together shall constitute fully executed originals.

SECTION TWENTY-ONE - GOVERNING LAW

The parties agree this contract shall be construed in accordance with the laws of the State of Arizona, and any controversy, dispute or litigation shall be brought or commenced only in a court of proper jurisdiction in Yuma County, Arizona.

SECTION TWENTY-TWO - INTERPRETATION

This Agreement is the result of negotiations between the parties, and accordingly the terms and provisions hereof shall be interpreted and construed in accordance with their usual and customary meanings. The parties hereby waive the application of any rule of law which otherwise would be applicable in connection with the interpretation and construction of this Agreement that ambiguous or conflicting terms or provisions should be interpreted or construed against the party who (or whose attorney) prepared the executed Agreement or any earlier draft of the same.

SECTION TWENTY-THREE - CAPTIONS

Captions and paragraph headings used in this agreement are for convenience only, and are not a part of this agreement, and shall not be deemed to limit or alter any provisions of this agreement, and shall not be deemed relevant in construing the agreement.

IN WITNESS WHEREOF, Contractor and YCIPTA have executed this Agreement, effective as of the meeting date above.

Yuma County Intergovernmental Public Transportation Authority Benesch, Shadle & White, PLC

By: Shelly Kreger, Transit Director

By: Wayne C. Benesch, Member

SCHEDULE A DESCRIPTION OF WORK

- A. Act as General Counsel to YCIPTA and the YCIPTA Board of Directors. Legal Counsel will provide advice and interpretation of Arizona Revised Statutes as it applies to YCIPTA. Such information may involve federal laws as well as state and local statutes and ordinances.
- **B.** Typical Duties (not exhaustive):
 - Provide general legal advice.
 - Represent YCIPTA in litigation.
 - Maintain knowledge of issues facing YCIPTA and be prepared to offer legal opinions.
 - Contracts--as needed prepare, review, consult, and approve.
 - o Board of Directors actions--review and approve legislative documents.
 - Purchasing--participate and recommend appropriate purchasing actions, as needed.
 - o Grants--assist YCIPTA in federal and state grant process when requested.
 - Work with other assigned member agencies' Attorneys when requested.
 - Attend work sessions and meetings with Board and staff when requested.
- C. Specific Duties:
 - Attend meetings of the YCIPTA Board of Directors upon request.
 - Monthly, review and approve agenda items that require legal counsel review to be considered by the YCIPTA Board of Directors at their subsequent meetings.
 - Report to and receive assignments from the Transit Director or his delegate.
 Board of Directors may also contact the Legal Counsel with their own inquiries and Legal Counsel is authorized to respond to those inquiries as well.
- D. Other:
 - Provide prompt response to inquiries by YCIPTA. Establish reasonable completion dates for assignments and be accountable for adherence to such dates.
 - Time spent by administrative staff on copying, faxing, mailing etc should not be billed at the attorney rate, but at an appropriate administrative rate only.
 - Provide billing broken down by assignment.
 - Handle Tort Liability when requested.
 - o Provide services on bond related matters when requested.
 - o Provide services on labor related matters when requested.

YCIPTA reserves the right on a specific case basis to use alternate counsel.

SCHEDULE B PRICE AND PAYMENT

1. Contractor shall submit an invoice to YCIPTA monthly, based on the compensation provisions set forth in this Schedule:

The invoices shall be addressed to:

Shelly Kreger, Transit Director Yuma County Intergovernmental Public Transportation Authority 2715 East 14th Street Yuma, Arizona, 85365

2. YCIPTA shall pay the invoices in full within thirty days of receipt. Payment shall be sent to:

Wayne C. Benesch, Esq Benesch, Shadle & White, PLC 833 E. Plaza Circle, Suite 100 Yuma, AZ 85365

3. Payment shall be made to the Contractor monthly for the deliverables in Schedule A as defined below, and the Contractor shall submit monthly invoices and reports for same in the following categories as defined below:

	FY' 21-22	FY' 22-23	FY' 23-24	FY' 24-25	FY' 25-26
Retainer Monthly Rate	\$1,000	\$1,000	\$1,000	\$1, 200	\$1,200

- A) Retainer This fee will cover the Contractor's administrative supplies, phone calls, mailing, emailing, review of Agreements and providing legal advice to the Transit Director and YCIPTA Board of Directors. It is estimated that up to 4 hours of time would be required on a monthly basis for these tasks.
- B) Hourly Rate All work performed outside of the scope that is included in the retainer fee, shall be billed at an hourly rate. The charges will be reviewed by the Board of Directors and all reasonable charges, once approved, will be paid at the hourly rate quoted below:

		FY' 21-22	FY' 22-23	FY' 23-24	FY' 24-25	FY' 25-26
Partner	Wayne C. Benesch	\$300.00	\$300.00	\$300.00	\$325.00	\$350.00
Partner	Trevor T. White	\$250.00	\$250.00	\$250.00	\$275.00	\$300.00
Associate	Elizabeth A. Norton	\$200.00	\$200.00	\$200.00	\$225.00	\$250.00
Paralegals		\$100.00	\$100.00	\$100.00	\$100.00	\$100.00

PROPOSED LEGAL SERVICES INDEPENDENT CONTRACTOR AGREEMENT

PAGE 8 OF 18

Incremental billing rates after minimum time – hourly rates of person performing service (upon approval by YCIPTA):

- Minimum time billed:
- Copy per sheet:
- Fax costs per sheet:
- Postage:
- Court Costs:
- Services Fees:
- Travel Time Costs Local¹:

One-tenth hour

10 cents (only for exceptional requests) 10 cents (only for exceptional requests) Actual amount required by U.S. Postal Service Actual amount required by Clerk of the Court Actual amount charged by Process Server No charge

- Travel Time Costs Commercial:
- Actual costs (only as pre-approved by YCIPTA)
- 4. Invoices will be submitted by the Contractor to YCIPTA monthly for services performed and expenses incurred. YCIPTA does not pay sales taxes as a governmental agency providing mass transportation services. Payment of each invoice will be due within thirty (30) days of receipt. If YCIPTA fails to make any payment due the Contractor for services and expenses under this or any other agreement within thirty (30) days after the Contractor 's transmittal of its invoice therefore, the Contractor may, after giving notice to YCIPTA, suspend services under this Agreement until it has been paid in full all amounts due.
- 5. If YCIPTA objects to any charge on an invoice, it shall so advise the Contractor in writing giving its reasons within fourteen (14) days of receipt of the invoice or all such objections shall be waived and the amount stated in the invoice shall conclusively be deemed due and owing.
- 6. If the Contractor initiates legal proceedings to collect payment, it may recover, in addition to all amounts due, its reasonable attorneys' fees, reasonable experts' fees, and other court-authorized costs related to the proceedings.
- 7. All extra work shall be approved in advance in writing by YCIPTA. The extra work proposal shall include the following: scope of work; cost of work; and time of completion. Unauthorized work shall be at the Contractor's expense.

¹ Local is defined as the YCIPTA transit service area (southwestern Yuma County).

SCHEDULE C REQUIRED FTA THIRD PARTY CONTRACT CLAUSES

CONTRACTOR certifies that he/she shall operate the system in compliance with local, state, and Federal ordinances, laws and regulations applicable to this service. This contract is financed in part with funding received under Section 5307 of the Federal Transit Act. All services performed by CONTRACTOR shall be performed in accordance and full compliance with all applicable Federal laws and requirements.

- A. <u>No Obligation by the Federal Government to Third Parties</u>
 - 1. YCIPTA and CONTRACTOR acknowledge and agree that, notwithstanding any concurrence by the Federal government in or approval of the solicitation or award of the underlying contract, absent the express written consent by the Federal Government, the Federal Government is not a party to this contract and shall not be subject to any obligations or liabilities to the Purchaser, CONTRACTOR, or any other party (whether or not a party to that contract) pertaining to any matter resulting from the underlying contract.
 - 2. CONTRACTOR agrees to include the above clause in each subcontract financed in part or in whole with Federal assistance provided by the FTA. It is further agreed that the clause shall not be modified, except to identify the subcontractors who will be subject to its provisions.
- B. Program Fraud and False or Fraudulent Statements or Related Acts
 - 1. CONTRACTOR acknowledges that the provisions of the Program Fraud Civil Remedies Act of 1986, as amended, 31 U.S.C. § 3801 et seq. and USDOT regulations, "Program Fraud Civil Remedies," 49 C.F.R. Part 31, apply to its actions pertaining to this project. Upon execution of the underlying contract, CONTRACTOR certifies or affirms the truthfulness and accuracy of any statement it has made, it makes, it may make, or causes to be made, pertaining to the underlying contract or the FTA-assisted project for which this contract work is being performed. In addition to other penalties that may be applicable, CONTRACTOR further acknowledges that if it makes, or causes to be made, a false, fictitious, or fraudulent claim, statement, submission, or certification, the Federal Government reserves the right to impose penalties of the Program Fraud Civil Remedies Act of 1986 on CONTRACTOR to the extent the Federal Government deems appropriate.
 - 2. CONTRACTOR also acknowledges that it if makes, or causes to be made, a false, fictitious, or fraudulent claim, statement, submission, or certification to the Federal Government under a contract connected with a project that is financed in part or in whole with Federal assistance originally awarded by FTA under the authority of 49 U.S.C. § 5307, the Government reserves the right to impose the penalties of 18 U.S.C. § 1001 and 49 U.S.C. § 5307(n)(1) on CONTRACTOR, to the extent the Federal Government deems appropriate.
 - 3. CONTRACTOR agrees to include the above two clauses in each subcontract financed in part or in whole with Federal assistance provided by FTA. It is further agreed that the clauses shall not be modified, except to identify the subcontractors who will be subject to the provisions.
- C. <u>Federal Changes</u>

CONTRACTOR shall, at all times, comply with all applicable FTA regulations, policies, procedures and directives, including, without limitation, those listed directly or by reference, and as they may be amended or promulgated from time to time during the term of this contract. CONTRACTOR's failure to so comply shall constitute a material breach of this contract.

D. <u>Civil Rights</u>

The following requirements apply to the underlying contract:

1. <u>Nondiscrimination</u> – In accordance with Title VI of the Civil Rights Act, as amended, 42 U.S.C. § 2000d, section 303 of the Age Discrimination Act of 1975, as amended, 42 U.S.C. § 6102, section 202 of the Americans with Disabilities Act of 1990, 42 U.S.C. § 12132, and Federal Transit Law at 49 U.S.C. § 5332,

CONTRACTOR agrees that it will not discriminate against any employee or applicant for employment because of race, color, creed, national origin, sex, age, or disability. In addition, CONTRACTOR agrees to comply with applicable Federal-implementing regulations and other implementing requirements FTA may issue.

- 2. <u>Equal Employment Opportunity</u> The following equal employment opportunity requirements apply to the underlying contract:
 - Race, Color, Creed, National Origin, Sex In accordance with Title VII of the Civil Rights Act, as a. amended, 42 U.S.C. § 2000e, and Federal Transit Laws at 49 U.S.C. § 5332, CONTRACTOR agrees to comply with all applicable equal employment opportunity requirements of U.S. Department of Labor (U.S. DOL) regulations, "Office of Federal Contract Compliance Programs, Equal Employment Opportunity, Department of Labor," 41 C.F.R. Parts 60 et seq., (which implement Executive Order No. 11246, "Equal Employment Opportunity," as amended by Executive Order No. 11375, "Amending Executive order 11246 Relating to Equal Employment Opportunity," 42 U.S.C. § 2000e note), and with any applicable Federal statutes, executive orders, regulations, and Federal policies that may, in the future, affect construction activities undertaken in the course of the Project. CONTRACTOR agrees to take affirmative action to ensure that applicants are employed, and that employees are treated during employment, without regard to their race, color, creed, national origin, sex, or age. Such action shall include, but not be limited to, the following: employment, upgrading, demotion or transfer, recruitment or recruitment advertising, layoff or termination; rates of pay or other forms of compensation; and selection for training, including apprenticeship. In addition, CONTRACTOR agrees to comply with any implementing requirements that the FTA may issue.
 - b. <u>Age</u> In accordance with Section 4 of the Age Discrimination in Employment Act of 1967, as amended, 29 U.S.C. § 623 and Federal Transit Law at 49 U.S.C. § 5332, CONTRACTOR agrees to refrain from discrimination against present and prospective employees for reason of age. In addition, CONTRACTOR agrees to comply with any implementing requirements that the FTA may issue.
 - c. <u>Disabilities</u> In accordance with Section 102 of the Americans with Disabilities act, as amended, 42 U.S.C. § 12112, CONTRACTOR agrees that it will comply with the requirements of U.S. Equal Employment Opportunity Commission, "Regulations to Implement the Equal Employment Provisions of the Americans with Disabilities Act," 29 C.F.R. Part 1630, pertaining to employment of persons with disabilities. In addition, CONTRACTOR agrees to comply with any implementing requirements that the FTA may issue.
- 3. CONTRACTOR also agrees to include these requirements in each subcontract financed in whole or in part with Federal assistance provided by FTA, modified only if necessary to identify the affected parties.

E. Disadvantage Business Enterprise

CONTRACTOR, sub-recipient, or subcontractor shall not discriminate on the basis of race, color, national origin, or sex, in the performance of this contract. CONTRACTOR shall carry out applicable requirements of 49 CFR part 26 in the award and administration of DOT-assisted contracts. Failure by CONTRACTOR to carry out these requirements is a material breach of this contract, which may result in the termination of this contract or such other remedy as the recipient deems appropriate.

CONTRACTOR, as a condition of being authorized to bid or propose on FTA-assisted transit vehicle procurements, must certify to YCIPTA that it has complied with the requirements of section 49 CFR Part 26.49 (DBE certification).

F. Incorporation of FTA Terms

The preceding provisions include, in part, certain standard terms and conditions required by USDOT, whether or not expressly set forth in the preceding contract provisions. All contractual provisions required by USDOT, as set forth in <u>FTA Circular 4220.1E</u> are hereby incorporated by reference. Anything to the contrary herein notwithstanding, all FTA mandated terms shall be deemed to control in the event of a conflict with other provisions contained in this

Agreement. CONTRACTOR shall not perform any act, fail to perform any act, or refuse to comply with any YCIPTA requests which would cause YCIPTA to be in violation of the FTA terms and conditions.

G. <u>Energy Conservation</u>

CONTRACTOR agrees to comply with mandatory standards and policies relating to energy efficiency which are contained in the state energy conservation plan issued in compliance with the Energy Policy and Conservation Act.

H. <u>ADA Access</u>

Access Requirements for Persons with Disabilities –YCIPTA agrees to comply with the requirements of 49 U.S.C. § 5301(d), which states the Federal policy that elderly persons and persons with disabilities have the same right as other persons to use mass transportation services and facilities, and that special efforts shall be made in planning and designing those services and facilities to implement that policy. CONTRACTOR also agrees to comply with all applicable requirements of Section 504 of the Rehabilitation Act of 1973, as amended, 29 U.S.C. § 794, which prohibits discrimination on the basis of handicaps, with the Americans with Disabilities Act of 1990 (ADA), as amended 42 U.S.C. § § 12101 et seq., which requires that accessible facilities and services be made available to persons with disabilities, including any subsequent amendments to that Act, and with the Architectural Barriers Act of 1968, as amended, 42 U.S.C. § § 4151 et. seq., which requires that buildings and public accommodations be accessible to persons with disabilities, including any subsequent amendments to that Act. In addition, CONTRACTOR agrees to comply with all applicable requirements of the following regulations and any subsequent amendments thereto:

- 1. USDOT regulations, "Transportation Services for Individuals with Disabilities (ADA)," 49 C.F.R. Part 37;
- 2. USDOT regulations, "Nondiscrimination on the Basis of Handicap in Programs and Activities Receiving or Benefiting from Federal Financial Assistance," 49 C.F.R. Part 27;
- Joint U.S. Architectural and Transportation Barriers Compliance Board (U.S. ATBCB)/USDOT regulations, "Americans with Disabilities (ADA) Accessibility Specifications for Transportation Vehicles," 36 C.F.R. Part 1192 and 49 C.F.R. Part 38;
- 4. USDOJ regulations, "Nondiscrimination on the Basis of Disability in State and Local Government Services," 28 C.F.R. Part 35;
- 5. USDOJ. regulations, "Nondiscrimination on the Basis of Disability by Public Accommodations and in Commercial Facilities," 28 C.F.R. Part 36;
- 6. U.S. General Services Administration (GSA) regulations, "Accommodations for the Physically Handicapped," 41 C.F.R. Subpart 101-19;
- 7. U.S. Equal Employment Opportunity Commission, "Regulations to Implement the Equal Employment Provisions of the Americans with Disabilities Act," 29 C.F.R. Part 1630;
- 8. U.S. Federal Communications Commission regulation, "Telecommunications Relay Services and Related Customer Premises Equipment for the Hearing and Speech Disabled," 47 C.F.R. Part 67, Subpart F;
- 9. U.S. ATBCB regulations, "Electronic and Information Technology Accessibility Standards," 36 C.F.R. Part 1194; and
- 10. FTA regulations, "Transportation for Elderly and Handicapped Persons," 49 C.F.R. Part 609;
- 11. Any implementing requirements the FTA may issue.
- I. Fly America Requirements (foreign transport or travel by air)

CONTRACTOR agrees to comply with 49 U.S.C. 40118 (the "Fly America" Act) in accordance with the General Services Administration's regulations at 41 CFR Part 301-10, which provide that recipients and sub recipients of

Federal funds and their contractors are required to use U.S. Flag air carriers for U.S. Government-financed international air travel and transportation of their personal effects or property, to the extent such service is available, unless travel by foreign air carrier is a matter of necessity, as defined by the Fly America Act. CONTRACTOR shall submit, if a foreign air carrier was used, an appropriate certification or memorandum adequately explaining why service by a U.S. Flag air carrier was not available, or why it was necessary to use a foreign air carrier and shall, in any event, provide a certificate of compliance with the Fly America requirements. CONTRACTOR agrees to include the requirements of this section in all subcontracts that may involve international air transportation.

L. <u>Termination</u>

[Reserved]

K. <u>Disputes, Breaches, or other Litigation</u>

1. <u>Disputes</u>

CONTRACTOR and YCIPTA shall negotiate in good faith in an attempt to resolve any dispute that may arise under this contract. Disputes that cannot be resolved by negotiation shall be submitted to mediation using a mutually agreed upon mediator. In the absence of an agreement on a mediator, CONTRACTOR and YCIPTA shall select a temporary mediator and those mediators shall jointly select the permanent mediator. If mediation is not successful, CONTRACTOR and YCIPTA may pursue their remedies as they choose. Nothing in this contract shall be deemed to prevent CONTRACTOR and YCIPTA from agreeing in the future to submit a dispute to arbitration.

2. <u>Performance During Dispute</u>

Unless otherwise directed by YCIPTA, CONTRACTOR shall continue performance under this contract while matters in dispute are being resolved.

3. <u>Claims for Damages</u>

Should either party to the contract suffer injury or damage to person or property because of any act or omission of the part or of any of his employees, agents, or other for whose acts he is legally liable, a claim for damages therefore shall be made in writing to such other party within a reasonable time after the first observance of such injury of damage.

4. <u>Remedies</u>

Unless this contract provides otherwise, all claims, counterclaims, disputes and other matters in question between YCIPTA and CONTRACTOR arising out of or relating to this agreement or its breach will be decided by arbitration if the parties mutually agree, or in a court of competent jurisdiction within the State in which YCIPTA is located.

5. <u>Rights and Remedies</u>

The duties and obligations imposed by the contract documents and rights and remedies available hereunder shall be in addition to and not a limitation of any duties, obligations, rights and remedies otherwise imposed or available by law. No action or failure to act by YCIPTA or CONTRACTOR shall constitute a waiver of any right or duty afforded any of them under the contract, nor shall any such action or failure to act constitute an approval of or acquiescence in any breach hereunder, except as may be specifically agreed in writing.

L. <u>Clean Air</u>

CONTRACTOR agrees to comply with all applicable standards, orders, or regulations issued pursuant to the Clean Air Act, as amended, 42 U.S.C. § § 7401 et seq. CONTRACTOR agrees to report each violation to the Purchaser and understands and agrees that the Purchaser will, in turn, report each violation as required to assure notification to FTA and the appropriate Environmental Protection Agency (EPA) Regional Office.

M. <u>Performance and Payment Bonding Requirements (Non-Construction)</u>

[Not Applicable]

N. Buy America (Rolling Stock, Construction, or Materials & Supplies only)

CONTRACTOR agrees to comply with 49 U.S.C. 5323(j) and 49 CFR Part 661, which provide that Federal funds may not be obligated unless steel, iron, and manufactured products used in FTA-funded projects are produced in the United States, unless a waiver has been granted by FTA, or the product is subject to a general waiver. General waivers are listed in 49 CFR 661.7, and include final assembly in the United States for 15 passenger vans and 15 passenger wagons produced by Chrysler Corporation, microcomputer equipment, software, and small purchases (currently less than \$100,000) made with capital, operating, or planning funds. Separate requirements for rolling stock are set out at 5323(j)(2)(C) and 49 CFR 661.11. Rolling stock not subject to a general waiver must be manufactured in the United States and have a sixty (60) percent domestic content.

A bidder or offeror must submit to the FTA recipient the appropriate Buy America certification with all bids on FTA-funded contracts, except those subject to a general waiver. Bids or offers that are not accompanied by a completed Buy America certification must be rejected as non-responsive. This requirement does not apply to lower tier subcontractors.

O. <u>Charter Service Operations</u>

CONTRACTOR agrees to comply with 49 U.S.C. 5323(d) and 49 CFR Part 604, which provides that recipients, sub recipients and contractors of FTA assistance are prohibited from providing charter service using federally funded equipment or facilities if there is at least one private charter operator willing and able to provide the service, except under one of the exceptions at 49 CFR 604.9. Any charter service provided under one of the exception must be "incidental", i.e., it must not interfere with or detract from the provision of mass transportation.

P. <u>Transit Employee Protective Provisions</u>

- 1. CONTRACTOR agrees to comply with applicable transit employee protective requirements as follows:
 - a. <u>General Transit Employee Protective Requirements</u>

To the extent that FTA determines that transit operations are involved, CONTRACTOR agrees to carry out the transit operations work on the underlying contract in compliance with terms and conditions determined by the U.S. Secretary of Labor to be fair and equitable to protect the interests of employees employed under this contract, and to meet the employee protective requirements of 49 U.S.C. § 5333(b), and Department Of Labor (DOL) guidelines at 29 C.F.R. Part 215, and any amendments thereto. These terms and conditions are identified in the letter of certification from the DOL to FTA, applicable to YCIPTA's project from which Federal assistance is provided to support work on the underlying contract. CONTRACTOR agrees to carry out that work in compliance with the conditions stated in that DOL letter. The requirements if this subsection, however, do not apply to any contract financed with Federal assistance provided by FTA either for projects for elderly individuals and individuals with disabilities authorized by 49 U.S.C. § 5310(a)(2), or for projects for non-urbanized areas authorized by 49 U.S.C. § 5311. Alternate provisions for those projects are set forth in subsections (b) and (c) of this clause.

a. <u>Transit Employee Protective Requirements for Projects Authorized by 49 U.S.C. § 5310(a)(2) for</u> Elderly Individuals and Individuals with Disabilities

If the contract involves transit operations financed in whole or in part with Federal assistance authorized by 49 U.S.C. § 5333(b) are necessary or appropriate for the state and public body sub recipient for which work is performed on the underlying contract, CONTRACTOR agrees to carry out the project in compliance with the terms and conditions determined by guidelines at 29 C.F.R. Part 215, and any amendments thereto. These terms and conditions are identified in the DOL's letter of certification to FTA, the date of which is set forth Grant Agreement or Cooperative Agreement with the state. CONTRACTOR agrees to perform transit operations in connection with the underlying contract in compliance with the conditions stated in that DOL letter.

b. <u>Transit Employee Protective Requirements for Projects Authorized by 49 U.S.C. § 5311 in Non-urbanized Areas</u>

If the contract involves transit operations financed in whole or in part with Federal assistance authorized by 49 U.S.C. § 5311, CONTRACTOR agrees to comply with the terms and conditions of the Special Warranty for the Non-urbanized Area Program agreed to by the U.S. Secretaries of Transportation and Labor, dated may 31, 1979, and the procedures implemented by the U.S. DOL or any revision thereto.

CONTRACTOR also agrees to include the any applicable requirements in each subcontract involving transit operations financed in whole or in part with Federal assistance provided by FTA.

Q. Drug and Alcohol Testing

CONTRACTOR agrees to establish and implement a drug and alcohol testing program that complies with 49 CFR Parts 653 and 654, produce any documentation necessary to establish its compliance with Parts 653 and 654, and permit any authorized representative of the United States Department of Transportation or its operating administration, the State Oversight Agency of Arizona, or YCIPTA, to inspect the facilities and records associated with the implementation of the drug and alcohol testing program as required under 49 CFR Parts 653 and 654, and review the testing process. CONTRACTOR agrees further to certify annually its compliance with Parts 653 and 654 before August 1, 2008, and accordingly every contract year, to YCIPTA. To certify compliance, CONTRACTOR shall use the "Substance Abuse Certifications" in the "Annual List of Certifications and Assurances for Federal Transit Administration Grants and Cooperative Agreements," which is published annually in the Federal Register.

R. School Bus Requirements (U.S.C. § 5323(f), 49 CFR Part 605)

Pursuant to 49 U.S.C. § 5323(f) ad 49 CFR part 605, recipients and sub-recipients of FTA assistance may not engage in school bus operations exclusively for the transportation of students and school personnel in competition with private school bus operators unless qualified under specified exemptions. When operating exclusive school bus service under an allowable exemption, recipients and sub-recipients may not use federally funded equipment, vehicles, or facilities.

S. <u>Clean Water Requirements (33 U.S.C. § 1251)</u>

- 1. CONTRACTOR agrees to comply with all applicable standard orders or regulations issued, pursuant to the Federal Water Pollution Control Act, as amended, 22 U.S.C. § 1251 et seq. CONTRACTOR agrees to report each violation to YCIPTA, and understands and agrees that YCIPTA will, in turn, report each violation as required to assure notification to FTA and the appropriate EPA regional office.
- 2. CONTRACTOR also agrees to include these requirements in each subcontract exceeding one hundred thousand dollars (\$100,000) financed in whole or in part with Federal assistance provided by FTA.

T. Lobbying (31 U.S.C. § 1352, 49 CFR Part 20) Byrd Anti-Lobbying Amendment, 31 U.S.C. § 1352, as amended by the Lobbying Disclosure Act of 1995, P.L. 104-65 (to be codified at U.S.C. § 1601, et. seq.)

Providers who apply or bid for an award of one hundred thousand dollars (\$100,000) or more, shall file the certification required by 49 CFR Part 20, "New Restrictions on Lobbying". Each tier certifies to the tier above that it will not, and has not, used federally appropriated funds to pay any person or organization for influencing or attempting to influence an officer or employee of any agency, a member of Congress, officer or employee of Congress, or an employee or a member of Congress in connection with obtaining any Federal contract, grant, or any other award covered by 31 U.S.C. § 1352. Each tier shall also disclose the name of any registrant under the Lobbying Disclosure Act of 1995 who has made lobbying contacts on its behalf with non-Federal funds with respect to that federal contract, grant, or award covered by 31 U.S.C. § 1352. Such disclosures are forwarded from tier to tier, up to YCIPTA.

U. Recycled Products (42 U.S.C. § 6962, 40 CFR Part 247, Executive Order 12873)

Recovered Materials – CONTRACTOR agrees to comply with all requirements of Section 6002 of the Resource Conservation and Recovery Act (RCRA), as amended (42 U.S.C. § 6932), including, but not limited to, the regulatory provisions of 40 CFR Part 247, and Executive Order 12873, as they apply to the procurement of the items designated in Subpart B of 40 CFR Part 2417.

- V. Program Fraud and False or Fraudulent Statement and Related Acts (31 U.S.C. § 3801 et seq., 49 CFR Part 31, 18 U.S.C. § 1001, 49 U.S.C. § 5307)
 - 1. CONTRACTOR acknowledges that the provisions of the program Fraud Civil Remedies Act of 1986, as amended, 31 U.S.C. § 3801 et seq., and the United States Department of Transportation regulations, "Program Fraud Civil Remedies", 49 CFR Part 31, apply to its actions pertaining to the Agreement. Upon execution of an agreement, CONTRACTOR certifies or affirms the truthfulness and accuracy of any statement it has made, it makes, it may make, or causes to be made, pertaining to the Agreement or the FTA-assisted project for which this work is being performed. In addition to other penalties that may be applicable,

CONTRACTOR further acknowledges that if it makes, or causes to be made, a false fictitious or fraudulent claim, statement, submission, or certification, the Federal Government reserves the right to impose the penalties of the Program Fraud Civil Remedies Act of 1986 on CONTRACTOR, to the extent the Federal Government deems appropriate.

- 2. CONTRACTOR also acknowledges that it is makes, or causes to be made, a false fictitious, or fraudulent claim, statement, submission, or certification to the Federal Government under a contract connected with this Agreement that is financed in whole or in part with Federal assistance originally awarded by FTA under the authority of 49 U.S.C. 5307, the Government reserves the right to impose the penalties of 18 U.S.C. 1001 and 49 U.S.C. 5307(n)(1) on CONTRACTOR to the extent the Federal Government deems appropriate.
- 3. CONTRACTOR agrees to include the above two clauses in each subcontract financed in whole or in part with Federal assistance provided by FTA. It is further agreed that the clauses shall not be modified, except to identify the sub provider who will be subject to the provisions.
- W. <u>Privacy Act (5 U.S.C. § 552)</u>

Contracts involving Federal Privacy Act Requirements

The following requirements apply to CONTRACTOR and its employees that administer any system of records on behalf of the Federal Government under any contract:

- 1. CONTRACTOR agrees to comply with, and assures the compliance of its employees with, the information restrictions and other applicable requirements of the Privacy Act of 1974, 5 U.S.C. § 552 (the "Privacy Act"). Among other things, CONTRACTOR agrees to obtain the express consent of the Federal Government before CONTRACTOR or its employees operate a system of records on behalf of the Federal Government. CONTRACTOR understands that the requirements of the Privacy Act, including the civil and criminal penalties for violation of that Act, apply to those individuals involved, and that failure to comply with the terms of the Privacy Act may result in termination of an agreement.
- 2. CONTRACTOR also agrees to include these requirements in each subcontract to administer any system or records on behalf of the Federal Government financed in whole or in part with Federal assistance provided by FTA.

X. Access to Records and Report (49 U.S.C. 5325, 49 CFR 18.36(i), 49 CFR 633.17)

CONTRACTOR agrees to provide YCIPTA, the FTA Administrator, the Comptroller General of the United States, or any of their authorized representatives, access to any books, documents, papers, and records of CONTRACTOR's which are directly pertinent to this contract for the purposes of making audits, examinations, excerpts, and transcriptions. CONTRACTOR also agrees, pursuant to 49 CFR 633.17, to provide the FTA Administrator or his

authorized representatives, including any Program Management Office Provider, access to CONTRACTOR's records and construction sites pertaining to a major capital project, defined at 49 U.S.C. 5302(a)(1), which is receiving federal financial assistance through the programs described at 49 U.S.C. 5307, 5309, or 5311.

CONTRACTOR agrees to permit any of the foregoing parties to reproduce by any means whatsoever or to copy excerpts and transcriptions as reasonably needed.

CONTRACTOR agrees to maintain all books, records, accounts, and reports required under this contract for a period of not less than five (5) years after the date of termination or expiration of the Agreement, except in the event of litigation or settlement of claims arising from the performance of this contract, in which case CONTRACTOR agrees to maintain same until YCIPTA, the FTA Administrator, the Comptroller General, or any of their duly authorized representatives, have disposed of all such litigation, appeals, claims, or exceptions related thereto. Reference 49 CFR 18.39(i) (11).

SCHEDULE D Additional Forms

PART EIGHT: Non-Collusion Affidavit

NON-COLLUSION AFFIDAVIT FOR CONTRACTOR

STATE OF ARIZONA

COUNTY OF YUMA

WAYNE C. BENESCH declares and says:

1. That he/she is the (owner, partner, representative, or agent)

of __BENESCH, SHADLE & WHITE, PLC _____, hereinafter referred to as (contractor) or (subcontractor).

2. That he/she is fully informed regarding the preparation and contents of this proposal for certain work in Yuma County, State of Arizona.

3. That his/her proposal is genuine, and is not collusive or a sham proposal.

4. That any of its officers, owners, agents, representatives, employees, or parties in interest, including this affiliate, has not in any way colluded, conspired, connived or agreed, directly or indirectly, with any other CONTRACTOR, firm, or person to submit a collusive or sham proposal in connection with such contract, or to refrain to submitting a proposal in connection with such contract, or has in any manner, directly or indirectly, sought by unlawful agreement or connivance with any other CONTRACTOR, firm, or person to fix the price or prices in said proposal, or to secure through collusion, conspiracy, connivance, or unlawful agreement any advantage against YCIPTA, or any person interested in the proposed contract; and,

5. That the price or prices quoted in the proposal are fair and proper, and are not tainted by any collusion, conspiracy, connivance, or unlawful agreement on the part of the CONTRACTOR, or any of its agents, owners, representatives, employees, or parties in interest, including this affiliate.

I certify (or declare) under penalty of perjury, that the foregoing is true and correct.

Dated this	day of April, 2021, at Yuma	, Arizona.
Signed:	a ague a Kenerel	
Title:	Member	

CERTIFICATION OF ELIGIBILITY (LABOR STANDARDS)

The <u>BENSCH</u>, SHADLE & WHITE, PLC (Name of CONTRACTOR) hereby certifies that it is not included on the United States Comptroller General's Consolidated List of Persons or Firms currently Debarred for Violations of Various Public Agreements Incorporating Labor Standard Provisions.

C Henerch

Signed:

Member

Date:

Title:

April 28, 2021

CERTIFICATION OF PRIMARY PARTICIPANT REGARDING DEBARMENT, SUSPENSION, AND OTHER RESPONSIBILITY MATTERS

The Primary Participant <u>BENESCH, SHADLE & WHITE, PLC</u> (Name of CONTRACTOR) certified to the best of its knowledge and belief, that it and its principals:

a. Are not presently debarred, suspended, proposed for debarment, declared ineligible, or voluntarily excluded from covered transactions by any Federal department or agency;

b. Have not, within a three year period preceding this proposal, been convicted, or had a civil judgment rendered against them for commission of fraud, or a criminal offense in connection with obtaining, attempting to obtain, or performing a public (Federal, State or local) transaction or contract under a public transaction; violation of Federal or State antitrust statutes, or commission of embezzlement, theft, forgery, bribery, falsification or destruction of records, making false Statements, or receiving stolen property;

c. Are not presently indicted for, or otherwise criminally or civilly charged by a governmental entity (Federal, State or local) with commission of any of the offenses enumerated in paragraph (b) of this certification; and

d. Have not within a three-year period preceding this proposal had one or more public transactions (Federal, State or local) terminated for default.

If the primary participant is unable to certify to any of the Statements in this certification, the participant shall attach an explanation to this certification.

THE PRIMARY PARTICIPANT, <u>BENESCH, SHADLE & WHITE</u>, (Recover of CONTRACTOR) CERTIFIES OR AFFIRMS THE TRUTHFULNESS AND ACCURACY OF THE CONTENTS OF THE STATEMENTS SUBMITTED ON OR WITH THIS CERTIFICATION AND UNDERSTANDS THAT THE PROVISIONS OF 31 USC SECTIONS 3801 ET SEQUA ARE APPLICABLE THERETO.

Signature of Authorized Official:

The undersigned chief legal counsel (or corporate secretary) for the <u>Company</u> hereby certifies that the <u>Manager</u> has authority under State and local law to comply with the subject assurances and that the certification above has been legally made.

Signature of Attorney/Secretary:

wayne & Kennel Date: 4/30/21

CERTIFICATION OF RESTRICTIONS ON LOBBYING

I, <u>Wayne C. Benesch</u>, hereby certify on behalf of <u>Benesch</u>, Shadle & White, PLC that:

a. No Federal appropriated funds have been paid or will be paid, by on or behalf of the undersigned, to any person for influencing, or attempting to influence an officer or employee of any Federal agency, a Member of Congress, an officer or employee of Congress, or an employee of a Member of Congress in connection with the awarding of any Federal contract, the making of any Federal grant, the making of any Federal loan, the entering into of any cooperative agreement, and the extension, continuation, renewal, amendment, or modification of any Federal contract, grant, loan or cooperative agreement.

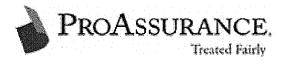
b. If any funds other than Federal appropriated funds have been paid or will be paid to any person for influencing or attempting to influence an officer or employee of any Federal agency, a Member of Congress, an officer or employee of Congress, or an employee of a Member of Congress in connection with this Federal contract, grant, loan, or cooperative agreement, the undersigned shall complete and submit Standard Form LLL "Disclosure Form to Report Lobbying", in accordance with its instructions.

c. The undersigned shall require that the language of this certification be included in the award documents for all sub awards at all tiers (including sub grants, loans, and cooperative agreements) which exceed \$100,000, and that all such sub-recipients shall certify and disclose accordingly.

This certification is a material representation of fact upon which reliance was placed when this transaction was made, or entered into. Submission of this certification is a prerequisite for making or entering into this transaction imposed by Section 1352, Title 31, USC. Any person who fails to file the required certification shall be subject to a civil penalty of not less than \$10,000 and not more than \$10,000 for each such failure.

Executed this 3 coth_day of	f_April		_, of 20 <u>21</u>
Signature of Authorized Official:	Mayne	C	Benerch
Title of Authorized Official: Member	· ·		

PART NINE: Insurance





LAWYERS PROFESSIONAL LIABILITY INSURANCE POLICY DECLARATIONS

	i cy Number ICAZ000192		Issuing Company Medmarc Casualty Insurance Company 4795 Meadow Wood Lane, Suite 335 West Chantilly, VA 20151 (A Stock Company)
1	Named Insured and A	ddress 2	Policy Period
	Shadle & White, PLC 833 E. Plaza Circle, Su Yuma, AZ 85365	ite 100	Effective Date: 7/18/2020 Expiration Date: 7/18/2021 12:01 A.M. Standard Time at the address of the Named Insured as stated herein.
		3	Retroactive Date
			Full Prior Acts
			Unless indicated otherwise in an Endorsement attached to this policy
4	Limit of Liability	n	
	\$500,000.00 \$1,000,000.00	Each Claim Aggregate	
5	Deductible		n ha sean an ann an ann ann ann ann ann ann an
	\$10,000.00 \$10,000.00	Each Claim Aggregate	
6	Premium		
	\$10,026.00		
7	Fees (if applicable)		
	\$0.00		

Issue Date: 07/21/2020





POLICY AMENDATORY ENDORSEMENT

NAMED INSURED: Benesch, Shadle & White, PLC

This endorsement effective 12:01 A.M. 1/1/2021

Issued by: Medmarc Casualty Insurance Company

forms a part of Policy No. 20MCAZ000192

Endorsement No.: 3

(The attaching clause needs to be completed only when this endorsement is issued subsequent to the preparation of the **policy**.)

The Declarations of this **policy** (Form LCP101) is amended as follows:

An "X" placed in a box below indicates a change has been made.

- 1. [X] The **Named Insured** is changed to: Benesch, Shadle & White, PLC
- 2. [] The Mailing Address is changed to:
- 3. [] The **Policy Period** is changed to:
- 4. [] The Retroactive Date is changed to (as acknowledged by the Named Insured):
- 5. [] The Limit of Liability is changed to:
- 6. [] The **Deductible** is changed to:
- 7. [] The **Premium** is changed to:
- 8. [] The Fees charged is changed to:



All other terms and conditions of this **policy** remain unchanged.

ADDITION TO THE SCHEDULE OF LAWYERS ENDORSEMENT

NAMED INSURED: Benesch, Shadle & White, PLC

This endorsement, effective 12:01 A.M. 1/1/2021

Issued by: Medmarc Casualty Insurance Company

(The attaching clause needs to be completed only when this endorsement is issued subsequent to the preparation of the **policy**.)

This **policy** is amended as follows:

Each lawyer named below shall be added to the Schedule of Lawyers Endorsement as an Insured under this policy but only with respect to claims involving acts, errors, or omissions in rendering or failing to render professional services on or after the Retroactive Date specified below:

Wayne Benesch

Issue Date: 1/7/2021



Retroactive Date

PROASSURANCE. Treated Fairly

Name

01/01/2021

forms a part of Policy No.: 20MCAZ000192

Endorsement No.: 3

PART TEN: Possible Conflicts of Interest

Benesch, Shadle & White currently represents Yuma Metropolitan Planning Organization ("YMPO") and Saguaro Foundation, both of whom have contractual relationships with YCIPTA. While such representation could present a conflict of interest in the future, based upon discussions with the above clients, Benesch, Shadle & White respectively submits that there should be few if any conflicts in the future between the parties. While the nature of possible conflicts is acknowledged and understood, Benesch, Shadle & White has procedures in place to deal with any potential conflict, so that it would have minimal or no impact on the representation of YCIPTA.

With the exception of the foregoing, Benesch, Shadle & White is prepared to declare that it will represent YCIPTA to the exclusion of all other clients having potential conflicts with the interests of YCIPTA.

Benesch, Shadle & White, P.C. does not represent any labor unions or any public employee bargaining agents.

Benesch, Shadle & White does not represent any YCIPTA member governmental unit and no partner or associate of the firm serve on the council or other governing body of any member government.



Yuma County Intergovernmental Public Transportation Authority

2715 East 14th Street, Yuma, AZ 85365-1900, Telephone: 928-539-7076 Fax: 928-783-0309, email: <u>info@ycipta.az.gov</u>, Web: <u>www.ycipta.az.gov</u>

May 20, 2021

Discussion and Action Item 3

- To: Yuma County Intergovernmental Public Transportation Authority Board of Directors From: Shelly Kreger, Transit Director
- Subject: Discussion and or action regarding the Eastern Imperial County Transit Services (EICTS) Operations and Implementation Business Plan/EICTS MOU 6th Extension and the Quechan 11th Amendment to Exhibit A for FY21-22.

<u>Requested Action:</u> Staff recommends that the Yuma County Intergovernmental Public Transportation Authority (YCIPTA) Board of Directors approve the Eastern Imperial County Transit Services (EICTS) Operations and Implementation Business Plan/EICTS MOU 6th Extension and the Quechan 11th Amendment to Exhibit A for FY21-22.

<u>Background and Summary:</u> Each year the YCIPTA/Quechan MOU Exhibit A, EICTS MOU and the Eastern Imperial County Services Operations and Implementation Business Plan is amended to reflect the new contribution amounts based on the revised cost per revenue hour and the amount contributed by Imperial County Transportation Commission, Quechan Indian Tribe and YCIPTA for the operation of the Turquoise Route 10 and the Blue Route 5.

Below is the proposed budget and contribution amounts.

Yuma County Intergovernmental Public Transportation Authority Board Of Directors Dr. Michael Sabath – Chairman - Northern Arizona University, Jerry Cabrera – Vice Chairman - City of Somerton, Ralph Velez – Sec/Treas - City of San Luis, Philip Rodriguez – City of Yuma, Larry Killman – Town of Wellton, Brian Golding, Sr.-Quechan Tribe, , Paul Soto – Cocopah Tribe, Susan Thorpe – Yuma County, Susan M. Zambrano - Arizona Western College

	1	2	3
	Routes	Blue Route 5	Turquoise Route 10
	Days Operating	Monday-Saturday	Mon, Wed, Fri
	Fiscal Year –2021-2022	Budget	Budget
а	Fully Allocated Operating Cost (minus ADA paratransit, other YCAT hours, YMPO Audit,		
	Vanpool and Greyhound)	\$413,881.41	\$117,763.49
b	Fare Revenue Collected	\$41,388.14	\$14,131.62
с	Subsidy Required	\$372,493.27	\$103,631.87
d	Quechan Subsidy	\$78,223.59	\$21,762.69
е	ICTC Subsidy	\$124,104.77	\$37,957.94
f	YCIPTA Subsidy	\$170,164.91	\$43,911.24
g	TOTAL SUBSIDY (Over)/Under	\$372,493.27	\$103,631.87

Fiscal Impact: YCIPTA contribution \$214,076.15

<u>Recommended Motion:</u> Staff recommends that the Yuma County Intergovernmental Public Transportation Authority (YCIPTA) Board of Directors approve the Eastern Imperial County Transit Services (EICTS) Operations and Implementation Business Plan/EICTS MOU 6th Extension and the Quechan 11th Amendment to Exhibit A for FY21-22.

Legal Counsel Review: N/A

<u>Attachments</u>: Eastern Imperial County Transit Services (EICTS) Operations and Implementation Business Plan/EICTS MOU 6th Extension and the Quechan 11th Amendment to Exhibit A for FY21-22.

For information on this staff report, please contact Shelly Kreger, Transit Director via email at skreger@ycipta.az.gov or call 928-539-7076, extension 101.

Approved for Submission

Chustin

Shelly Kreger, Transit Director

Yuma County Intergovernmental Public Transportation Authority Board Of Directors Dr. Michael Sabath – Chairman - Northern Arizona University, Jerry Cabrera – Vice Chairman - City of Somerton, Ralph Velez – Sec/Treas - City of San Luis, Philip Rodriguez – City of Yuma, Larry Killman – Town of Wellton, Brian Golding, Sr.-Quechan Tribe, , Paul Soto – Cocopah Tribe, Susan Thorpe – Yuma County, Susan M. Zambrano - Arizona Western College

Shelly Kreger, Transit Director





Eastern Imperial County Transit Services Operations and Implementation Business Plan



Presented by: Yuma County Intergovernmental Public Transportation Authority October 2012 Amended October 2013, September 2014, July 2015, April 2016, April 2017, May 2018, May 2019, May 2020 and May 2021

Eastern Imperial County Transit Operations and Implementation Business Plan

Table of Contents

Section 1	Overview of Routes Statement of Purpose and Need
Section 2	Roles and Responsibilities
Section 3	Overview of Operating Plan & Funding
Section 4	Marketing and Outreach Plan
Section 5	Additional Details of Operating Plan
Exhibits	1. Schedules and Route Maps Effective July 1, 2021

2

Section 1 Overview of Routes

The Yuma County Intergovernmental Public Transportation Authority ("YCIPTA"), on behalf of the Quechan Indian Tribe ("QUECHAN"), is proposing to operate the following transit services in eastern Imperial County effective July 1, 2021.



Yuma County Area Transit Service Summary – Effective July 1, 2021

Route Number/Name	Type of Route			Peak Bus Requirement	Service Hours	Where Does Route Go?
Blue Route 5 Quechan Shuttle	Rural Flex Route	43 Stops	60 minutes	1	7:15 am to 7:10 pm – Monday- Friday 9:15 am to 4:10 pm – Saturday	Flex route service in a counter clockwise direction within the Fort Yuma Indian Reservation and Winterhaven from Paradise Casino via Picacho Road and Interstate 8 to Andrade Port of Entry, Downtown Yuma Transit Center and Quechan Casino Resort.
Turquoise Route 10 Interstate 8/El Centro	Special Service	29 Stops	2 round trips	1	9:15 am to 11:30 am/2:00 pm to 5:30 pm Monday, Wednesday & Friday	downtown El Centro via Paradise Casino, Winterhaven,

These routes do not operate on Sundays and major holidays observed by YCIPTA. YCIPTA-observed holidays are: New Year's Day, Dr. Martin Luther King, Jr. Day, Presidents Day, Memorial Day, Independence Day, Labor Day, Veterans Day, Thanksgiving Day and Christmas Day. Saturday service operates on the day after Thanksgiving, Christmas Eve and New Year's Eve. One (1) bus will operate on each route for a maximum peak vehicle demand of two (2) in eastern Imperial County.

YCIPTA shall oversee and operate these routes in conjunction with the QUECHAN and Imperial County Transportation Commission ("ICTC").

Under the California Transportation Development Act ("TDA"), new routes that are implemented could be exempt from the farebox recovery ratio requirements or other performance measures for the rest of the year in the year that service was modified plus two full fiscal years. Blue Route 5 was treated as a new route for the purposes of the use of TDA funding effective July 1, 2014, and its exemption period expired on June 30, 2016. Blue Route 5 will begin its ninth year of operations and will be partially funded with TDA funding provided by ICTC beginning July 1, 2021. Turquoise Route 10 was treated as a new route for purposes of the TDA exemption effective January 7, 2013, and its

exemption period ended on June 30, 2015. Turquoise Route 10 will start its tenth year using TDA funding provided by ICTC beginning July 1, 2021.

YCIPTA, QUECHAN, and ICTC initially developed this business plan in October 2012 as the Regional Connector Operations and Implementation Business Plan to coincide with the launch of the Turquoise Route 10 on January 7, 2013. On an annual basis, YCIPTA, QUECHAN, and ICTC review the Business Plan, with the following key amendments:

- <u>October 2013</u> reduced to 12% the initial goal of an 18% farebox recovery ratio for the Turquoise Route 10.
- <u>September 2014</u> included the Blue Route 5's operations, funding, and performance standards.
- <u>July 2015</u> redesignated the Business Plan to address Eastern Imperial County Transit Services
- <u>July 2016</u> eliminated Saturday service on the Turquoise Route 10 to improve its prospect of meeting the 12% farebox recovery ratio, since the Route's exemption period ended June 30, 2015.
- <u>April 2017</u> implemented use of local funds, as authorized by SB 508, effective January 1, 2016, which were contributed by YCIPTA and counted toward the farebox recovery ratio requirement.
- <u>May 2018</u> reintroduce a third day, Friday, to the Turquoise Route 10 to allow more accessibility to Eastern Imperial County.
- May 2019 and in 2020, amendments involved increases in contributions and have met farebox ratio or exceeded the initial goal. FY 2019-2020 farebox ratio initial goal for the Blue Route 5 was 10.0 % and ending the fiscal year at 11.7%. In FY 2020-2021 the farebox ratio initial goal 10.0% and as of January 2021 the farebox ration is steadily at 10.5%. The Turquoise Route 10 FY 2019-2020 farebox ration initial goal was 12.0% and ended with 12.3% farebox ration. For FY 2020-2021, the farebox ration initial goal is 12.0% and as of January 2021, the farebox ration is presently at 12.2%

The routes identified in the plan will continue to act as an extension of the Imperial Valley Transit (IVT) system and continue to replace the former IVT Route 3 between Holtville and Winterhaven, California on Wednesdays. IVT Route 3 continues to operate west of Holtville to El Centro, Monday through Saturday.

Operations in-for FY 2021-2022 remained are anticipated to remain consistent with FY 2020-2021 in terms of frequency and hours of service, yet operating cost rose notable due to the terms of a new collective bargaining agreement. YCIPTA bore these costs through its contribution, but will include such costs in the budget for FY 2021-2022. Another notable event occurred in the fourth quarter of FY 2019-2020, the coronavirus pandemic. Beginning in April 2020, YCIPTA increased cleaning and disinfection, waived fares, implemented social distancing measures, and switched to the Saturday service schedule for all operating days. In March 2021, YCIPTA announced YCAT will be returning to full & regular schedules. YCAT continues to practice social distancing and enforcing mask wearing while on the board. At this time YCAT continues to fare-free to reduce driver exposure.

Commented [ED1]: Why no recap of 2019 and 2020 amendments? Perhaps the amendments only involved changes in dollar amounts? If so, perhaps we should say so in a new paragraph that immediately follows this list of amendments.

Commented [YSK2]: On May 4, 2021 YCAT discontinued the social distancing due to increasing ridership but is still enforcing the mask requirement as per FTA requirements. June 1 YCAT will resume collecting fares on all routes. Currently YCIPTA is installing driver shields on all revenue vehicles to reduce driver exposure.

Statement of Purpose and Need

The purpose of operating transit services in eastern Imperial County is to provide mobility for Winterhaven and Fort Yuma Indian Reservation residents and visitors within eastern Imperial County and to Yuma, Arizona. Six (6) days a week the Blue Route 5 services extend to Andrade Port of Entry as well as providing access to services to Yuma. Three (3) days a week the Turquoise Route 10 services would be extended to El Centro to access services at the County Seat, as well as other quality of life opportunities that are not available in Winterhaven.

Regional and local travel needs were identified below:

- Access to California State and Imperial County agencies and services in El Centro (DMV, courts, Imperial County Public Health Department, Imperial County Department of Social Services).
- Access to medical care in El Centro (health specialists, El Centro Regional Medical Center, Pioneer Memorial Hospital).
- Access to medical care in San Diego, Phoenix (Phoenix Indian Medical Center), and Tucson.
- Access to destinations within Winterhaven and the Fort Yuma Indian Reservation.
- Access to medical care, social services and other destinations in Yuma.

Two (2) studies were completed to assess the potential demand for improved service; Winterhaven Quechan Reservation Rural Connector Report (July, 2008) and the Quechan – Tribal Transit Planning, Service Strategies Report (July, 2011), and a recommendation was derived from these studies to provide a local shuttle connecting the Fort Yuma Indian Reservation with Winterhaven and Yuma as well as a lifeline service connecting the Fort Yuma Indian Reservation with El Centro to provide additional access for the eastern portion of Imperial County with the County Seat.

Section 2 Roles and Responsibilities

YCIPTA - Operating and Contract Authority and Oversight: YCIPTA will use its transit operations contractor (RAPT Dev USA) to operate both Blue Route 5 - Quechan Shuttle and Turquoise Route 10 – Interstate 8/EI Centro/Yuma. However, YCIPTA, in its sole discretion, reserves the right to replace the transit operations contractor with another company or entity as it deems appropriate.

YCIPTA will administer the operating contract; provide the legal operating authority for this transit service as well as umbrella operating insurance through its operations contractor. YCIPTA will receive monthly reports on project operations and program results, as prepared by the operations contractor. YCIPTA's Project Liaison shall be the primary contact between the operations contractor, QUECHAN and ICTC.

YCIPTA Project Liaison - Planning, Contract Management and Marketing: YCIPTA shall designate its Transit Director, or designee, as the Project Liaison. The Project Liaison shall conduct daily interactions with the operations contractor, ensuring compliance with all contract terms and conditions, receipt and review of all reports required by the operations contractor, and the coordination of all marketing and promotional programs designed and implemented to support the routes. The Project Liaison will ensure the development and implementation of all programs so that employers, YCIPTA, the contractor, and other partners work together to maximize ridership and the overall effectiveness of the routes.

The Project Liaison shall be responsible for the review and payment of monthly subsidy statements provided by the transit operations and maintenance contractor.

ICTC – Supporting Role:

ICTC will provide a supporting role related to these routes, including providing recommendations to YCIPTA through technical and policy levels, marketing the service in Imperial County and contributing up to One Hundred Sixty-Two Thousand, Sixty-Two Dollars and Seventy-One Cents (\$162,062.71) of Transportation Development Act ("TDA") Local Transportation Fund ("LTF") Article 8(c) funds for a continuation of these routes.

QUECHAN – Supporting Role:

QUECHAN will provide a supporting role related to these funds, including providing recommendations to YCIPTA through technical and policy levels, marketing the route on the Fort Yuma Indian Reservation and contributing Ninety-Nine Thousand, Nine Hundred Eighty Six Dollars and Twenty-Eight Cents (\$99,986.28) of Federal Transit Administration ("FTA") Section 5311(c) monies to operate these routes.

YCIPTA would continue to use FTA Section 5307 funds allocated to the Winterhaven area, FTA Section 5311 funds allocated by ADOT to the small portion of the Fort Yuma Indian Reservation that is in Arizona, plus YCIPTA-generated match, fare revenue collected from the routes, and a portion of the Quechan Business Enterprise parking lot in-kind revenue to cover the remaining costs required to operate these routes. YCIPTA will also contribute local funds it receives from non-State and non-Federal sources to be counted toward the farebox recovery ratio requirement of the TDA LTF funds contributed by ICTC.

Section 3 Overview of Operating Plan

Route Plans

The transit service will cover two (2) routes, Blue Route 5, Quechan Shuttle operating between Yuma, Winterhaven and Fort Yuma Indian Reservation, and Turquoise Route

10 between Yuma, Arizona, Winterhaven, California and El Centro via Interstate 8. The routes would be branded under the name Yuma County Area Transit ("YCAT").

The routes and bus stop placement are subject to concurrence by QUECHAN, City of El Centro, Imperial County and ICTC. YCIPTA staff shall work with the staff from these agencies regarding route changes/development and to obtain approval to place a YCAT bus stop sign in their area of jurisdiction.

Bus stops in the City of Yuma and Fort Yuma Indian Reservation would be coordinated through YCIPTA's existing encroachment permits for bus stops that are already in place in those jurisdictions.

Imperial Valley Transit (IVT) shall have priority use of its bus stops within the El Centro-Calexico Urbanized Area ("UZA") as well as other areas of Imperial County served by IVT buses that YCAT would also serve and if a conflict arises where two (2) buses arrive at the bus stop at the same time, IVT's use of the bus stop shall take priority. IVT's use of the bus stops shall not, however, unreasonably interfere with YCIPTA's obligations under this Business Plan and other agreements between YCIPTA, City of El Centro, Imperial County, ICTC and/or QUECHAN.

Exhibit 1 includes the route map, bus stop list and schedules effective July 1, 2021.

The Blue Route 5 will travel 23.9 miles one way, in a clockwise loop from Downtown Yuma Transit Center, through Fort Yuma Indian Reservation and Winterhaven, California serving 41 bus stops. The Turquoise Route 10 will travel 69.4 miles one way, between Yuma, Arizona, and El Centro, California, serving 27 bus stops.

Service Hours

The service hours, days and routes are outlined in Section One – Overview of Proposed Routes above.

Fares – Effective January 9, 2012¹

The following fares apply to all routes in YCIPTA's transit system, including Blue Route 5 and Turquoise Route 10. However, effective July 1, 2016, a "cash only-no passes" fare policy will apply to Turquoise Route 10.

Description	 Basic Ages 19-64 years old Youth ages 5-18 years old without school ID 	Discount • Seniors age 65 & older • Persons with Disabilities • Medicare Card Holders • ADA Certified
-------------	--	---

¹ Fares are subject to change based upon the costs associated with YCIPTA's operation of the route.

		• Student ages 5-18 years old with school ID
One Way	\$2.00	\$1.00
Day YCAT Pass	\$5.00 (valued at 2.5 trips)	\$2.50 (valued at 2.5 trips)
10-Ride YCAT Pass	\$17.50 (\$1.75 per ride)	\$7.50 (\$0.75 per ride)
31-Day YCAT Pass	\$60.00 (\$1.50 per ride/20	\$30.00 (\$0.75 per ride/20
	days/2 trips each)	days/2 trips each)

- No transfers use Day YCAT Pass or pay one-way fares.
- Cocopah Tribe members can ride free by showing their tribal ID card.
- AWC, UA and NAU students and employees can ride free by showing their student ID card with the current semester sticker.
- YPIC Charter High School and Aztec High School students and employees can ride free by showing their student or employee ID card with current semester sticker.
- YRMC and ACCT employees can ride free by showing their employee ID card.
- Children under 5 years old ride free up to four (4) children; five (5) or more children pay discount fare.
- On Call clients may ride fixed routes for free showing On Call ID upon entering the bus.
- Class Pass \$45.00 (Up to 5 adults and 40 students @ \$1.00 per ride).
- This fare structure would be applicable on the evening NightCAT service from AWC/NAU/UA.

Ridership Forecasts

While the two studies identified in Section One did not provide any ridership forecasts, based on historical data in regard to Blue Route 5 and Turquoise Route 10, YCIPTA staff initially projected that approximately fifty (50) passengers may ride Blue Route 5 each operating day and that approximately fifteen (15) passengers may ride Turquoise Route 10 each operating day, or 5.87 and 3.00 passengers per hour, respectively.

Based on data from YCIPTA in regard to Fiscal Year (FY) 2013-2014, Blue Route 5 carried approximately 4.82 passengers per hour which is an increase from 3.41 from FY 2012-2013, as this was the second fiscal year of the route's operation. (Blue Route 5 started on June 1, 2012). In FY 2014-2015, the increase in ridership continued, as Blue Route 5 carried approximately 5.41 passengers per hour. The data for FY 2015-2016 shows continuing improvement, as Blue Route 5 carried approximately 5.62 passengers per hour. In FY 2016-2017, Blue Route 5 carried 5.45 passengers per hour, and carried 5.92 passengers per hour in FY 2017-2018. In FY 2018-2019, Blue Route 5 carried an average of 6.5 passengers per hour. In FY 2020-2021, Blue Route 5 carried 5.17 passengers per hour.

In determining a forecast ridership number for Turquoise Route 10, several factors were considered. This included reconciliation of passengers boarding from Winterhaven on IVT Route 3/300/350, the use of the demographic information in the Winterhaven

/Quechan Reservation Rural Connector Report and Quechan Service Strategies Report and data from public workshops held by QUECHAN.

Based on data from ICTC in regard to FY 2011-2012, IVT Routes 3/300/350 carried approximately 3.75 passenger trips in the morning and 3.50 passenger trips in the afternoon/evening on Wednesdays. With the transition to Turquoise Route 10, the route performance was 3.41 passengers per hour which is an increase from 2.99 from FY 2012-2013. According to YCIPTA's data for FY 2014-2015, Turquoise Route 10 carried approximately 6.17 passengers per hour, an increase for the second consecutive year since the route's start on January 7, 2013. Data for FY 2015-2016 shows that Turquoise Route 10 carried 3.69 passengers per hour. After eliminating Saturday service beginning July 1, 2016, data for FY 2016-2017 indicates approximately 3.34 passengers per hour rode the Turquoise Route 10, dropping to 2.72 passengers per hour in FY 2017-2018. With the startup of Friday service effective July 1, 2018, Turquoise Route 10 carried 2.1 passengers per hour. Thus far, in FY 2020-2021, Turquoise Route 10 carried 2.3 passengers per hour.

In light of the initial forecasts and actual data described above, the projected ridership for FY 2021-2022 on Blue Route 5 is 5.92 passengers per hour/59.80 per day, while on Turquoise Route 10 it is 3.42 passengers per hour/19.31 per day.

Fare Revenue Forecasts

Based on the projected ridership and historical data for each of the two routes and to take a conservative approach, the fare revenue forecast of Forty-One Thousand, Three Hundred Eighty-Eight Dollars and Fourteen Cents (\$41,388.41) for Blue Route 5 and Fourteen Thousand, One Hundred Thirty-One Dollars and Sixty-Two Cents (\$14,131.62) for Turquoise Route 10 is projected for FY 2021-2022. It is imperative that a fare structure is established to ensure the maximum farebox recovery in compliance with the TDA. As part of the performance measures, YCIPTA, QUECHAN, and ICTC review the farebox recovery ratio to ensure compliance with TDA requirements. The farebox ratio and route classification requirements are established below:

Route	Proposed Route Classification	Farebox Recovery Ratio
Blue Route 5	Rural Flex Route	10%
Turquoise Route 10	Special Service	12% (blended rural/urban)

Cost and Subsidy Projections

ICTC will pay QUECHAN an amount not to exceed the annual subsidy amount of One Hundred Sixty-Two Thousand, Sixty-Two Dollars and Seventy-One Cents (\$162,062.71) to fund Eastern Imperial County Transit Services after QUECHAN files a TDA Article 8c claim and supporting documentation with ICTC and QUECHAN will pay YCIPTA the monthly costs based on revenue service hours with these ICTC funds along with QUECHAN funds of an amount not to exceed the annual subsidy of <u>Ninety-Nine</u> Thousand, Nine Hundred Eighty-Six Dollars and Twenty-Eight Cents (\$99,986.28) to operate Eastern Imperial County Transit Services, to be paid based on revenue vehicle service hours as established through a separate Memorandum of Understanding between YCIPTA and QUECHAN.

For cost and subsidy projections, see the chart below.

	1	2	3
	Routes	Blue Route 5	Turquoise Route 10
	Days Operating	Monday-Saturday	Mon, Wed, Fri
	Fiscal Year –2021-2022	Budget	Budget
a	Fully Allocated Operating Cost (minus ADA paratransit, other YCAT hours, YMPO Audit,		
	Vanpool and Greyhound)	\$413,881.41	\$117,763.49
b	Fare Revenue Collected	\$41,388.14	\$14,131.62
С	Subsidy Required	\$372,493.27	\$103,631.87
d	Quechan Subsidy	\$78,223.59	\$21,762.69
е	ICTC Subsidy	\$124,104.77	\$37,957.94
f	YCIPTA Subsidy	\$170,164.91	\$43,911.24
g	TOTAL SUBSIDY (Over)/Under	\$372,493.27	\$103,631.87
h	Total Miles	75,652.00	37,668.00
i	Total Revenue Miles	73,187.20	35,880.00
j	Total Deadhead Miles	2,465.00	1,788.00
k	service days	301	145
I	Total Hours	3,247.80	1,105.20
m	Total Revenue Hours	3,039.00	864.70
n	Total Deadhead Hours	208.80	150.50
0	employees	1.50	1.50

10

р	Passenger Trips	18,000	2,800
٣	Tassenger mps	18,000	2,800
q	pass/hour	5.92	3.24
r	pass/day	59.80	19.31
s	pass/mile	0.25	0.08
t	cost/pass	\$22.90	\$42.06
u	sub/pass	\$20.69	\$37.01
v	cost/mile	\$5.66	\$3.28
w	cost/hour	\$136.19	\$136.19
х	farebox ratio	10.0%	12.0%
У	FTE (based on 2000 hrs)	0.000750	0.000750

Performance Standards

1

Since ICTC would contribute TDA-LTF Article 8(c) funds in support of these routes, the following performance standards apply towards these routes, and YCIPTA will report these figures to ICTC and QUECHAN quarterly. These reports may be reviewed by ICTC's Social Services Transportation Advisory Council.

According to the TDA requirements, new routes that are implemented could be exempt from the farebox recovery ratio requirements or other performance measures for the rest of the year in the year that service was modified plus two full fiscal years, and if the farebox recovery ratio remains below the established standard, efforts must be made to modify the route(s) to improve performance within the (3) three year time frame. If a claimant fails to meet a required ratio for a fiscal year, its TDA funding level will be reduced by the amount of required revenues that was not maintained.

Turquoise Route 10 was treated as a new route for purposes of the TDA exemption effective January 7, 2013, and its exemption period ended on June 30, 2015. At the end of that exemption period, Turquoise Route 10 achieved a 6.36% farebox recovery ratio, falling short of the 12% standard. Under the TDA regulations, if the required farebox recovery ratio is not met for FY 2015-2016, then that year would be deemed a "noncompliant year", resulting in a TDA funding reduction by the difference between the required farebox revenues and the actual revenues based on FY 2016-2017 amounts. To increase the chances of Turquoise Route 10 meeting its 12% farebox ratio performance standard, it was agreed to eliminate Saturday service and to establish a "cash only-no passes" fare policy for Turquoise Route 10, effective July 1, 2016. As of June 30, 2017, Turquoise Route 10 achieved a 12% farebox recovery ratio, and met the standard. In July 2018, Turquoise Route 10 resumed service on Fridays to allow passengers to access Eastern Imperial County for a third day, and achieved a 12.3% farebox recovery ratio by the end of FY 2017-2018. In FY 2018-2019, the farebox ratio for Turquoise Route 10 continued to increase to 14.4%. In FY 2019-2020, the farebox ration was 12.3%, a slight decrease from the previous year.

Blue Route 5 was treated as a new route for the purposes of the use of TDA funding effective July 1, 2014, and its exemption period expired on June 30, 2016. If the required farebox recovery ratio is not met for FY 2016-2017, then that year would be deemed a

"non-compliant year", resulting in a TDA funding reduction by the difference between the required farebox revenues and the actual revenues based on FY 2017-2018 amounts. As of June 30, 2017, Blue Route 5 achieved a 10% farebox recovery ratio, and met the standard. In FY 2018-2019, the farebox ratio was 10.1%. In FY 2019-2020, the farebox ratio for the Blue Route 5 increase to 11.7%.

Effective January 1, 2016, California Senate Bill 508 (SB 508) clarified the types of revenues that transit operators may consider in the farebox recovery calculation. If fare revenues are insufficient to meet the applicable ratio of fare revenues to operating costs, an operator may satisfy that requirement by supplementing its fare revenues with "local funds", which the TDA as amended by SB 508, defines as any nonfederal or nonstate grant funds or other revenues generated by, earned by, or distributed to an operator. Examples of local funds that may be available to operators include bus advertising (shelters and buses) local county transportation sales taxes, general fund contributions from a local jurisdiction, sales from alternative fuels sold on the transit property, and contract revenues from institutions such as local college fare subsidy programs. In light of SB 508, YCIPTA and QUECHAN began to document their use of local funds to cover any shortfall in fare revenue for FY 2016-2017 and beyond in order to ensure attainment of the required farebox recovery ratio. YCIPTA and QUECHAN assure that such local funds will not include State or Federal funding sources, unless inclusion thereof is authorized by such sources.

As necessary and required by the FTA, financial and non-financial data shall be collected and reported to the National Transit Database (NTD). YCIPTA would report miles both in the Yuma UZA and EI Centro-Calexico UZA.

Fiscal Audits and Triennial Performance Audits

Though ICTC will make payment of TDA funds to QUECHAN to fund a portion of these routes, QUECHAN will track its expenses associated with the use of these funds, list these funds as a separate line item of funds in the Basic Financial Statements each year and submit a copy of the report to ICTC before December 31 of the given funded year. ICTC will send a triennial performance auditor to audit this service and its performance measures. The initial triennial performance audit for the Blue Route 5 and Turquoise Route 10 was conducted in September 2017 and examined service provided in FY 2014-2016. The audit made twelve findings, to be addressed by implementing three recommendations, as follows:

- 1. Review opportunities for increasing local revenue to boost farebox recovery.
- 2. Revise timeline of transit operator State Controller Report submittals.
- 3. Increase community outreach and marketing efforts on the Fort Yuma Indian Reservation.

The audit's first recommendation specifically made note of SB 508, and as noted in the Performance Standards section above, YCIPTA and QUECHAN began to document their use of local funds to cover any shortfall in fare revenue for FY 2016-2017 and attained the required farebox recovery ratio on both routes in FY 2016-2017 and FY 2017-2018. QUECHAN continues to improve its efforts to timely submit its State Controller Report per the second recommendation of the audit, and did so for both FY 2017-2018, FY 2018-

2019 and FY 2019-2020. To implement the third recommendation, QUECHAN began issuing monthly flyers describing certain features of the routes to all Tribal departments and community service providers, encouraging these entities to post and share the flyers. QUECHAN also posted this information on its website. QUECHAN is also working with YCIPTA to better coordinate pass purchasing by riders of the Blue Route 5 and the Turquoise Route 10 to increase ridership.

In May 2020, the second triennial performance audit for Blue Route 5 and Turquoise Route 10 was completed and examined service provided during FY 2016-2017, FY 2017-2018, and FY 2018-2019. The audit made two findings and recommendations, as follows:

- 1. Continue to ensure State Controller Reports are submitted in a timely manner.
- 2. Ensure the State Controller Report is reviewed by someone other than the
- individual who prepared it so as to identify any errors in reporting.

The auditor's first recommendation recognizes QUECHAN's improvement since the late submission for FY 2016-2017. The second recommendation is from some inconsistencies between the operating data reported to the State Controller and that reported on YCAT's monthly performance reports. QUECHAN and YCIPTA will work to compare and review data to ensure accurate reporting.

Section 4

Marketing and Community Outreach Plan

Branding, Marketing and Community Outreach

Marketing to support these routes will be essential to its success. Consistent, coordinated marketing collateral and programs will be developed by YCIPTA, with input and assistance from ICTC and QUECHAN. The Marketing Plan will include printed ads, flyers, rack cards, media, coordination with employers and other advertising materials. The buses will be marketed and branded as YCAT routes.

The marketing program outlined above will be targeted in Yuma and Imperial Counties. YCIPTA, QUECHAN and ICTC will work to engage the support of residents in the Yuma, Fort Yuma and Winterhaven areas to help ensure project success and sustainability. The marketing program is funded by YCIPTA administrative budget and these costs are not reflected in the business plan.

- YCIPTA will focus the routes' marketing efforts in Yuma County.
- ICTC will focus the routes' marketing efforts in Imperial County.
- QUECHAN will focus the routes' marketing efforts on the Fort Yuma Indian Reservation.

YCIPTA will have the YCAT Rider's Guide distributed through its networks in Yuma County, including on YCAT buses. The routes will be included in YCAT Rider's Guide, online at <u>www.ycat.az.gov</u> and on all YCAT marketing pieces.

ICTC will have the Imperial Valley Transit Rider's Guide distributed throughout Imperial County, on IVT buses and have information related to Blue Route 5 and Turquoise Route 10 operated by YCIPTA inside its Rider's Guide, online at <u>www.ivtransit.com</u> and <u>www.imperialctc.org</u> and on appropriate IVT marketing pieces. In addition, signs will be placed on the IVT buses to promote the routes at ICTC discretion.

QUECHAN will have IVT and YCAT Rider's Guides available for distribution throughout the Reservation, promote the routes through door-to-door distribution of information, placement of route information online at www.quechantribe.com, regularly sharing information to Tribal departments, and encouraging the purchase of YCAT bus passes.

Section 5

Additional Details of the Operating Plan

Daily operations of the routes are the responsibility of the contractor, as described in Section 2 Roles and Responsibilities, and managed through YCIPTA, consistent with the terms of the Operating Contract. The Project Liaison, as designated by YCIPTA, has the responsibility to ensure that the contractor complies with all terms of the Operating Contract. The Project Liaison also has the lead responsibility for development and implementation of the Marketing and Outreach Plan, to be accomplished with support from YCIPTA, QUECHAN and ICTC.

1. Transit Service Information

The schedules and route information will be maintained on the <u>www.ycat.az.gov</u> and <u>www.ivtransit.com</u> websites and available via the YCAT telephone information system at 928.783.2235 and the IVT telephone information system at 760.482.2900. Service will be noted as a YCAT service.

2. Dispatch

A dispatcher will be on duty to support all service hours of the program to ensure excellent customer service. Contingency plans must be made to reasonably accommodate for service delays due to weather, traffic and vehicle failure by the transit operations contractor.

Dispatchers must have a communications system in place with their drivers via two-way radio or cell phone (depending on distance). Under no circumstances should the bus operators use the communications system in such a manner as to endanger the lives of the passengers or in violation of any laws. YCIPTA intends to use radios from the Yuma Regional Communication System on Blue Route 5 and the San Diego-Imperial County Regional Communication System on Turquoise Route 10.

3. Spare Ratio

YCIPTA would be responsible for providing road support to the YCIPTA vehicle should the vehicle experience any maintenance difficulties. YCIPTA shall be responsible to ensure that a replacement vehicle is provided within sixty (60) minutes of a determination that a YCAT bus is inoperable, and that ample comfort, such as water, is provided on the vehicle on days with extreme temperature (115 degrees or higher) and when extended breakdowns occur.

4. Bus Operators

Bus Operators are expected to be courteous, friendly and professional at all times.

Bus Operators shall be bilingual in English and Spanish to ensure that the distribution of information is available to both languages.

Bus Operator uniforms will be required to be consistent with the branding/marketing of YCIPTA transit services. Uniforms must be kept clean and ironed for a professional appearance at all times.

Bus Operators are prohibited from smoking in the vehicles. Smoking outside of the vehicles is also prohibited near the door of the vehicle or in the presence of customers. Eating is prohibited in front of customers or while driving.

Bus Operator breaks shall be established with dispatch according to transit operations contractor policy. Bus Operator breaks should never be allowed to disrupt customer service or routing.

Training shall be given to all Bus Operators so that clear expectations are in place to ensure excellent customer service. Bus Operators will keep the inside of the vehicles neat and tidy, i.e. picking up trash and newspapers left behind.

5. Vehicles

YCIPTA will provide three (3)four (4) vehicle types to operate the routes as outlined in this Business Plan. The vehicles used on these routes can carry up to 39 seated passengers, are 34-40 feet in length and have up to two (4) wheelchair tie down spaces. To comply with the California Air Resources Board ("CARB") requirements, YCIPTA will only operate vehicles in California with a level 3 diesel particulate trap. YCIPTA currently has eighteen (18) of these buses, including El Dorado National Passports, a low floor cutaway vehicle on a medium duty chassis, Gillig 40 foot heavy duty low floor buses, and 35 foot Arboc low floor medium duty buses. Furthermore, these buses are durable for highway travel. In addition, YCIPTA has six (6)four (4) 21-foot El Dorado National Aerolite buses and five(5) E350 Startcraft which may also be used on these routes as these buses seat six (6) to eight (8) on the El Dorados and fourteen (14) to nineteen (19) passengers on the Starcaft and has up to two (2) wheelchair tie down spaces, which uses gasoline fuel and are exempt from the CARB Transit Fleet Rule.

Vehicles must be kept clean. Mechanical and cosmetic repairs must be prompt. There should be a spare vehicle that would easily fit into the program when one of the main vehicles is out for maintenance. All YCIPTA vehicles are ADA compliant and use a low floor ramp for the loading/unloading of mobility devices.

These types of vehicles will provide the most passenger comfort and meet passenger demand. Their size and relative maneuverability will be better suited for the identified routes than larger vehicles, such as transit buses. They will also be more cost effective to operate than larger transit buses.

All buses feature two (2) bicycle spaces, electronic destination signs, farebox, and security cameras. The Aerolite buses features manual destination signs, and farebox.

Pictures of the buses used on these routes are provided below:







Maintenance of the buses will take place at the YCAT bus facility located at 2715 East $14^{\rm th}$ Street, Yuma, Arizona.

6. Customer Service

Customer service, marketing and safety are paramount to the success of this program. Service and mechanical failures will be logged and used as a tool by the contractor to ensure quality control and maintenance standards. On board customer surveys will be used to help guide route improvements and to adjust marketing plans, as appropriate.

7. Schedules

Schedules are defined in Exhibit A and are subject to change. Schedules have been developed to ensure that there are no conflicts between YCAT and IVT buses at all shared bus stops in El Centro.

8. Transfer Agreements

At the present time, passengers transferring to IVT would be required to pay a full fare as if they transferred back to YCAT.

9. Complementary ADA Paratransit Program

Blue Route 5 is treated as a flex route and is exempt from the ADA paratransit requirement since flex routes are treated as "general public demand response services" under the 49 C.F.R. Part 37 of Federal Regulations. The route deviation component is available to all passengers for an additional \$2.00 fare unless passengers board at specific bus stop locations defined by YCIPTA. Turquoise Route 10 has been designated as a commuter route under 49 C.F.R. Part 37 of Federal Regulations, therefore ADA complementary paratransit requirements do not apply. Passengers

requesting ADA paratransit service would either ride YCAT OnCall in Yuma County or IVT Access in Imperial County, both within a ³/₄ mile radius of a non-commuter or flex bus route. Timed connections between the paratransit services and these routes would be established. YCIPTA allows for free transfers between YCAT OnCall and YCAT fixed route buses for these patrons when they show their OnCall ID.

10. Former Route 3 to Winterhaven

It is YCIPTA's and QUECHAN's desire that ICTC continue the discontinuance of Route 3 east of Holtville.

11. The Future

With the provision of ICTC funding in FY 2015-2016 to cover a greater share of the costs for all eastern Imperial County transit services, ICTC took a more active role in the planning and operation of transit services in eastern Imperial County. Under Moving Ahead with Progress for the 21st Century (MAP-21), and continuing under the Fixing America's Surface Transportation Act (FAST Act), Tribal Transit funding was reduced to the extent that QUECHAN will only be eligible for formula funding unless QUECHAN applies for capital expenses (excluding preventative maintenance). For FY 2016, QUECHAN received Forty-Five Thousand, One Hundred Sixty-Six Dollars and No Cents (\$45,166.00) in FTA Formula Funding. However, its FY 2017 FTA Formula Funding dropped to Twenty-Eight Thousand, Six Hundred Thirty-Eight Dollars and No Cents (\$28,638.00) as a consequence of eliminating Saturday service on the Turquoise Route 10, which reduced the annual Revenue Vehicle Miles on this route. QUECHAN saw a modest increase in FY 2018 at Thirty-Six Thousand, Four Hundred Five Dollars and No Cents (\$36,405.00), followed by a slight decrease to Thirty-Five Thousand, Three Hundred Four Dollars and No Cents (\$35,304.00) in FY 2019. QUECHAN's FY 2020 FTA Formula Funding slightly increased to Forty-Six Thousand, Seven Hundred Twenty-Nine Dollars and No Cents (\$46,729.00). In the 2020-2021 Business Plan, the Tribe was notified the FTA Formula Funding for FY 2020 was Sixty-One Thousand, Seven Hundred Fifty-Three and No Cents (\$61,753.00), however due to an error by the Federal Transportation Administration, the funding included addition of Tier 3 funding based upon low-income population. In June 2020, notified the Tribe that FTA erred in preparing the Tribal Formula Allocations for FY 2020 and for the CARES Act funding. Tier 3 provides funds to tribes proportionally based on low-income population, but only for tribes in which more than 1,000 low-income individuals reside. However, in the FY 20 Apportionment Table, FTA instead provided funding to all tribes with low-income populations. FTA carried this error over to the CARES Act table when it was developed. FTA revised the two tables and removed Tier 3 funding for tribes for which it is not eligible. Unfortunately, FTA must deobligate the Tier 3 funding from grants awarded FY20 tribal formula funding or CARES Act tribal formula funding above the amount prescribed by law.

The request for FY 2021-2022, is equal to last year, and QUECHAN requested a minimum of One Hundred Sixty-Two Thousand, Sixty-Two Dollars and Seventy-One Cents (\$162,062.71) from ICTC to continue transit services at the present levels, while also holding consistent the relative percentage shares contributed by YCIPTA, QUECHAN, and ICTC.

QUECHAN will exhaust its FY 2017-2018 FTA Formula Funding to cover a portion of its contribution, with the balance covered with its FY 2021 FTA CRRSAA Formula Funding and a portion of the FY 2019-2020 FTA Formula Funding. YCIPTA would continue to use FTA Section 5307 funds allocated to the Winterhaven area, FTA Section 5311 funds allocated by ADOT to the small portion of the reservation that is in Arizona, plus YCIPTA generated match, fare revenue collected from the routes and Quechan Business

Enterprises parking lot in-kind revenue to cover the remaining costs required to operate these routes.

The coronavirus pandemic continues to have an impact on the Yuma, Fort Yuma Reservation, Winterhaven and El Centro communities. Since March of 2020, YCAT has remained in operation with a few schedule changes throughout the past year in order to meet the needs of the community during the pandemic. Public transit remains a critical lifeline during crisis events, connecting workers to the jobs that support community needs and residents to health care and medical needs. Currently all YCAT bus and YCAT OnCall paratransit services continues to be fare-free, promotes social distancing, and mask mandate while on board. YCIPTA continues to sanitize all buses on a regular basis which is done in a continuous effort to keep employees and passengers safe and keep lowering the positive COVID rates. As YCIPTA focuses on keeping employees and passengers safe, in the coming fiscal year the emphasis is to increase and enhance ridership and gain the community's confidence that YCAT is safe and meet the needs of the community. In doing so, YCIPTA obtained an outside group, IBI Group, to develop a Short Range Transportation Plan (SRTP) in partnership with Yuma Metropolitan Planning Organization (YMPO). The SRTP is required for YCIPTA to receive federal funding and the SRTP is submitted to YMPO, the State and the Federal Transit Administration (FTA). IBI Group completed an analysis of the existing services which include fixed routes, OnCall (Demand Response) and Vanpool Program. The SRTP is used to determine how public transit may better meet the short-term and longer-term needs of the community. Within the SRPT includes an action plan to guide the implementation of transit service improvements over the next five plus year period. Some of the key considerations were:

- Problem identification what is working and what is not?
- What are the County's unmet mobility needs? Regional needs?
- What are the key local and regional origin & destinations?
- What are the critical markets in the study area?
- What kind of service is justified for the study area? Future service requirements?
- What does the community want?

IBI Group conducted a community survey to get passengers feedback, all of which were favorable and supportive. Particularly for the Blue Route 5 and Turquoise Route 10, the information gathered is to improve transportation and service headway to the Andrade Port of Entry to hourly, currently this route operates every two hours. Another insight from the community survey is to expand the reach for the fixed route services on the Reservation with PMoD feeder. An additional recommendation is introducing on-demand subsidized shared ride taxi/TNC service on the Reservation to reduce dependence on personal vehicles and supplement YCAT bus service. Increasing Turquoise Route 10 service to five days per week, currently this route operates three days, Monday, Wednesday and Friday, was also suggested. The suggestions and recommendations lead to ways to improve ridership and do come with costs if implemented which is the next step, to secure funding. One of the recommendations from IBI Group for Quechan Reservation and YCIPTA is a pilot program with two or more non-dedicated service providers. This would allow customers to book trips right from their smartphone or call in 19

for reservation service. Its cost effective and enhanced customer experience. This is an option where gaps exist in the transit network and to locations not easily served by fixedroute transit. As the FY 2021-2022 begins, Quechan Indian Tribe will consider IBI Group's recommendations and detailed Financial Plan.

A comprehensive review of these routes occurred in Spring 2016, prior to the YCIPTA, QUECHAN and ICTC budget planning to determine the appropriate level of transit service and population in eastern Imperial County as compared to central and northern Imperial County. This review also took into consideration transit needs in eastern Imperial County and the routes' ability to meet TDA and MOU specific performance measures. Given the consistent attainment of the specific performance measures over the past few years, QUECHAN will consider meeting other needs, such as increasing the number of bus shelters, utilizing FY 2018 FTA Discretionary Grant funding recently awarded to QUECHAN...begin the procurement and installation of four (4) additional bus stop shelters located on the Fort Yuma Indian Reservation. The four (4) locations are: bus stop # 15-Quechan Drive and Indian Hill Road, # 346-Ironwood Drive and Ironwood Terrace, # 375-Indian Hill and Agnes Road and lastly # 471-Andrade Parking Lot and Port of Entry.

QUECHAN may also revisit one or more of the additional completed a service strategies described in the Quechan Tribal Transit Planning, Service Strategies Report (July, 2011) that describes service strategies and initiated the Tribal Transit Planning against current needs and seek additional FTA funding for planning and implementation.

Any continuation of transit services beyond June 30, 2022 at the present levels will require additional contributions by ICTC. If service reductions are to occur based on available funding by QUECHAN, YCIPTA and ICTC that are known today, public hearings for route changes would take place in May 2021 as part of the adoption of the YCIPTA FY 2021-2022 operating and capital budget with the route changes taking effect on July 1, 2021. To assist in the determination of future service levels and contribution shares by all parties for FY 2022-2023, ICTC will minimally need from YCIPTA a sample of daily ridership data (boardings and alightings) by route direction and bus stop locations during the months of January through March 2022. The sample of data was agreed to by all parties prior to December 15, 2015. The actual daily ridership data should be provided to all parties by April 17, 2022. This would allow a comprehensive analysis of recommended service levels, contribution shares, and funds available for FY 2022-2023.

SIXTH EXTENSION AND AMENDMENT OF MEMORANDUM OF UNDERSTANDING BETWEEN THE YUMA COUNTY INTERGOVERNMENTAL PUBLIC TRANSPORTATION AUTHORITY, IMPERIAL COUNTY TRANSPORTATION COMMISSION AND QUECHAN INDIAN TRIBE FOR TRANSIT SERVICES IN EASTERN IMPERIAL COUNTY.

This Extension and Amendment ("Extension and Amendment") made and entered into effective _____ 2021, is by and between **Yuma County Intergovernmental Public Transportation Authority**, a political subdivision of the State of Arizona ("YCIPTA"), **Imperial County Transportation Commission**, a regional transportation planning agency and political subdivision of the State of California ("ICTC"), and **Quechan Indian Tribe** ("QUECHAN"). The terms "Party" or "Parties" shall mean the collective or individual participants of this Extension.

WITNESSETH:

WHEREAS, YCIPTA, ICTC and QUECHAN entered into that certain Memorandum of Understanding dated October 28, 2015 for Transit Services in Eastern Imperial County ("MOU") attached hereto and incorporated by reference herein as **Exhibit "1"**; and

WHEREAS, the term of the MOU is set to expire on June 30, 2016 unless the Parties agree in writing to extend the MOU; and

WHEREAS, paragraph VII.A of the MOU provides that the Parties, upon their mutual, written agreement, may extend the MOU on an annual basis, so long as such extension is requested by April 31, and the extension shall be approved and executed by all of the Parties by June 30; and

WHEREAS, paragraph VIII.J of the MOU provides that the Parties may amend the MOU in writing, dated, signed by duly authorized representatives of each Party to the MOU and attached thereto; and

WHEREAS, the Parties did so amend the MOU through the Sixth Extension and Amendment made and entered into effective July 1, 2021, attached hereto and incorporated by reference herein as Exhibit "2"; and

WHEREAS, YCIPTA, ICTC and QUECHAN wish to extend the term of the MOU for an additional one year term in accordance with paragraph VII.A of the MOU, and to amend the MOU to specify the payments to YCIPTA during the additional year term in accordance with paragraph VIII.J of the MOU, with no other changes. **NOW THEREFORE,** for and in consideration of the promises and payments herein set forth, YCITA, ICTC and QUECHAN have and hereby agree as follows:

- 1. The MOU shall be extended for an additional one year term effective July 1, 2021 and shall terminate on June 30, 2022 unless the MOU is further extended in accordance with paragraph VII.A of the MOU.
- 2. Paragraph III.A of the MOU is deleted and replaced by the following:

"III. Compensation, Reporting and Performance Standards

A. Payments to YCIPTA

ICTC will pay QUECHAN an amount not to exceed the annual subsidy amount of One Hundred Sixty-Two Thousand, Sixty-Two Dollars and Seventy-One Cents (\$162,026.71) to fund Eastern Imperial County Transit Services, as provided for in Section II.B.6 and reflected in Exhibit B. In no event shall ICTC be liable to QUECHAN for payments that exceed One Hundred Sixty-Two Thousand, Six-Two Dollars and Seventy-One Cents (\$162,062.71)

QUECHAN will pay YCIPTA the monthly costs based on revenue service hours with these ICTC funds along with QUECHAN funds of an amount not to exceed the annual subsidy of Ninety-Nine Thousand, Nine Hundred Eighty Six Dollars and Twenty-Eight Cents (\$99,986.28) to operate Eastern Imperial County Transit Services, to be paid based on revenue vehicle service hours as established through a separate Memorandum of Understanding between YCIPTA and QUECHAN. Such payments are due within thirty (30) days after receipt of invoice and supporting documentation from YCIPTA, as provided for in Section II.B.6 and reflected in Exhibit B. In no event shall QUECHAN be liable to YCIPTA for payments that exceed Ninety-Nine Thousand, Nine Hundred Eighty Six Dollars and Twenty-Eight Cents (\$99,986.28).

In no event shall QUECHAN be liable to YCIPTA for payments to be made by ICTC. In no event shall ICTC be liable to YCIPTA for payments to be made by QUECHAN".

3. All other terms and conditions are and will remain in full force and effect. There are no other modifications, express or implied except as herein provided.

---SIGNATURES ON THE NEXT PAGE----

IN WITNESS WHEREOF, the Parties hereto have executed this Extension and Amendment on the day and year first above written.

YUMA COUNTY INTERGOVERNMENTAL PUBLIC TRANSPORTATION AUTHORITY

By:

Shelly Kreger, Transit Director

ATTEST:

By:

Carol Perez, Transit Operations Manager

APPROVED AS TO FORM:

By:

Wayne Benesch, YCIPTA Legal Counsel

IMPERIAL COUNTY TRANSPORTATION COMMISSION

By:___

Chairperson, Imperial County Transportation Commission

ATTEST:

By:___

Cristi Lerma, Secretary to the Commission

APPROVED AS TO FORM: Adam G. Cook, County Counsel

By:

Eric Havens, Deputy County Counsel

QUECHAN INDIAN TRIBE

By:__

Jordan D. Joaquin, President

APPROVED AS TO FORM:

By:

Tribal Attorney

EXHIBIT A AMENDMENT ELEVEN FOR THE FORMULA FOR YCIPTA CONTRIBUTION

YCIPTA shall provide the following routes to QUECHAN for 07/01/2021 to 06/30/2022:

Route	Type of Service	Operating Days	Service Hours	Destinations
Blue Route 5 –	Rural Fixed	Monday-	Approximately 7:15 am to	Fort Yuma Indian
Quechan	Route	Saturday	7:10 pm, every 60 minutes,	Reservation and Paradise
Shuttle			Monday through Friday and	Casino to Quechan Casino
			from 9:15 am to 4:10 pm,	Resort, Winterhaven and
			every 60 minutes on Saturday.	Algodones/Andrade Border
			Weekdays Approx: 9.20 per	Crossing, and Downtown
			day	Yuma Transit Center.
			Saturday Approx: 5 per day	
Turquoise	Urban Fixed	Monday,	Approximately 9:15 am to	Yuma Palms Regional
Route 10 –	Route	Wednesday and	11:30 am/2:00 pm to 5:30 pm	Center to downtown El
Interstate 8/E1		Friday	on Monday, Wednesday and	Centro and Paradise
Centro/Yuma			Friday.	Casino, Winterhaven,
			Monday/Wednesday/Friday	Quechan Casino Resort,
			Approx: 6.40 per day	and Imperial Valley Mall
				on request.

QUECHAN shall pay YCIPTA an amount not to exceed \$267,805.99 for the period of July 1, 2021, to June 30, 2022, as a local contribution towards the operation of the Yuma County Area Transit (YCAT) system and the operational costs of the Blue Route 5 – Quechan Shuttle and Turquoise Route 10 – Interstate 8/El Centro/Yuma as defined in this Exhibit.

QUECHAN shall contribute to the fully allocated operating costs of Blue Route 5 and Turquoise Route 10 as defined below for the period of July 1, 2021, to June 30, 2022:

- *Blue Route 5 From July 1, 2021 to June 30, 2022:* the fully allocated operating costs of Blue Route 5 are estimated to be \$413,881.41 (3,039.00 annual revenue vehicle hours times \$136.19 per revenue vehicle hour). QUECHAN shall contribute an amount that shall not exceed \$78,223.59, the amount related to services to be provided under that portion of the Federal Fiscal Years 2017-2018 Federal Transit Administration (FTA) Section 5311 (c) grant funding, Federal Fiscal Year 2021 CRRSAA FTA grant funding and Federal Fiscal Years 2019-2020 FTA Section 5311 (c) grant funding received by QUECHAN.
- *Turquoise Route 10 From July 1, 2021 to June 30, 2022:* the fully allocated operating costs of Turquoise Route 10 are estimated to be \$117,763.49 (864.70 annual revenue vehicle hours times \$136.19 per revenue vehicle hour). QUECHAN shall contribute an amount that shall not exceed \$21,762.69, the amount related to services to be provided under that portion of the Federal Fiscal Years 2017-2018 Federal Transit Administration (FTA) Section 5311 (c) grant funding, Federal Fiscal Year 2021 CRRSAA FTA grant funding and Federal Fiscal Years 2019-2020 FTA Section 5311 (c) grant funding received by QUECHAN.

• ICTC will pay QUECHAN an amount not to exceed the annual subsidy amount of One Hundred Sixty – Two Thousand, Sixty-Two Dollars and Seventy-One Cents (\$162,062.71) to fund Eastern Imperial County Transit Services, as provided for in Section II.B.6 and reflected in Exhibit B of the YCIPTA/ICTC/QUECHAN MOU, as extended from time to time.

QUECHAN shall contribute \$5,757.00 as a membership contribution which is based on tribal population as established by the 2010 census divided against the Yuma County population.

For the purposes of this Exhibit and MOU, a revenue vehicle hour is defined as the times during which the vehicle is available to carry passengers, and which includes only those times between the time or scheduled time of the first passenger pick-up and the time or scheduled time of the last passenger drop-off during a period of the vehicle's continuous availability.

This exhibit may be amended each fiscal year as agreed upon by QUECHAN and YCIPTA to reflect the new operational costs for the operation of transit services to QUECHAN or the additional/removal of a fare subsidy for tribal members.

APPROVALS

QUECHAN INDIAN TRIBE

YUMA COUNTY INTERGOVERNMENTAL PUBLIC TRANSPORTATION AUTHORITY

Jordan D. Joaquin President



Yuma County Intergovernmental Public Transportation Authority

2715 East 14th Street, Yuma, AZ 85365-1900, Telephone: 928-539-7076 Fax: 928-783-0309, email: <u>info@ycipta.az.gov</u>, Web: <u>www.ycipta.az.gov</u>

May 19, 2021

Discussion and Action Item 4

To:	Yuma County Intergovernmental Public Transportation Authority
	Board of Directors
From:	Shelly Kreger, Transit Director
Subject:	Discussion and or action regarding Financial Sustainability

Requested Action: N/A

<u>Background and Summary:</u> This item will be a discussion and presentation of the funding sources YCIPTA receives and the cash flow procedures YCIPTA has to follow according to Federal Transit Administration (FTA) guidelines. This presentation will also show how our cash flow procedures effect our Yuma County Treasury Account.

Also, as requested, will contain the percentage each entity actually contributes to the operating and capital budget as cash match.

Included in this presentation is the breakdown and explanation of the chain of events that have contributed to the high balance of registered warrants with the Yuma County Treasury and how YCIPTA plans to get this balance down to normal.

Financial Impacts: None.

Budgeted: N/A

Recommended Motion: N/A

Legal Counsel Review: N/A

<u>Attachments:</u> Presentation will be sent under separate cover.

For information regarding this agenda item, please contact Shelly Kreger via email to: <u>skreger@ycipta.az.gov</u> or call 928-539-7076, extension 101.

Approved for submission:

Jugthan

Shelly Kreger Transit Director

Yuma County Intergovernmental Public Transportation Authority Board Of DirectorsDr. Michael Sabath – Chairman - Northern Arizona University, Jerry Cabrera – Vice Chairman - City of Somerton,
Ralph Velez – Sec/Treas - City of San Luis, Philip Rodriguez – City of Yuma, Larry Killman – Town of Wellton, Brian
Golding, Sr.-Quechan Tribe, , Paul Soto – Cocopah Tribe, Susan Thorpe – Yuma County,
Susan M. Zambrano - Arizona Western College



Yuma County Intergovernmental Public Transportation Authority

2715 East 14th Street, Yuma, AZ 85365-1900, Telephone: 928-539-7076 Fax: 928-783-0309, email: <u>info@ycipta.az.gov</u>, Web: <u>www.ycipta.az.gov</u>

May 19, 2021

Discussion and Action Item 5

To:	Yuma County Intergovernmental Public Transportation Authority
	Board of Directors
From:	Shelly Kreger, Transit Director
Subject:	Discussion and or action regarding the YCIPTA Shelter and Bus Stop permit status report.

Requested Action: N/A

<u>Background and Summary</u>: There is no real progress being made at this point as the contractor that installs the shelters has a back log of work still. I did inquire with Mr. Rodriguez with the City of Yuma if they would consider assisting us with the installation, unfortunately they are also tied up.

Financial Impacts: None.

Budgeted: N/A

Recommended Motion: N/A

Legal Counsel Review: N/A

Attachments:

For information regarding this agenda item, please contact Shelly Kreger via email to: skreger@ycipta.az.gov or call 928-539-7076, extension 101.

Approved for submission:

ustray

Shelly Kreger Transit Director

Yuma County Intergovernmental Public Transportation Authority Board Of Directors Dr. Michael Sabath – Chairman - Northern Arizona University, Jerry Cabrera – Vice Chairman - City of Somerton, Ralph Velez – Sec/Treas - City of San Luis, Philip Rodriguez – City of Yuma, Larry Killman – Town of Wellton, Brian Golding, Sr.-Quechan Tribe, , Paul Soto – Cocopah Tribe, Susan Thorpe – Yuma County, Susan M. Zambrano - Arizona Western College





Monthly YCIPTA board meeting report RatpDev

Oliver Cromwell GM

5/19/2021

This monthly report is intended to summarize any route operations, maintenance, management or finance operations or actions that fall outside of normal operations for YCAT public transit.

- A return to full service started Monday 3/22/2021. All safety precautions are implemented to protect our operators and the public, entry in rear door only unless wheelchair ramp is needed,
- Due to the increase of ridership seats that were blocked off to increase passenger distance are now open.
- Fare collection will begin on June 1st including entry through the front doors.
- Driver partitions have been received (Gillig buses) and are in the process of being installed. Delivery ETA on the other ordered partitions is unknown at this time.
- We will continue our normal cleaning and sanitizing including sanitize all vehicles nightly in addition to sanitizing vehicles enroute at transfer points.

service_date	Route	run	Trip	inservice	scheduled	bus
11/2/2020	3	1	2	14:02:00	13:52:00	300
11/2/2020	3	1	3	17:20:00	16:57:00	300
11/2/2020	6	1	2	9:45:00	9:40:00	130
11/2/2020	8	1	2	15:00:00	14:57:00	300
11/2/2020	95	1	2	13:57:00	13:50:00	202
11/2/2020	95	3	2	11:56:00	11:50:00	138
11/2/2020	95	4	2	14:32:00	14:27:00	203
11/3/2020	3	1	2	13:58:00	13:52:00	300
11/3/2020	3	1	3	17:24:00	16:57:00	300
11/3/2020	6	1	1	7:34:00	6:57:00	132
11/3/2020	6	1	2	9:45:00	9:40:00	132
11/3/2020	95	1	2	13:57:00	13:50:00	202
11/3/2020	95	2	1	6:40:00	6:09:00	206
11/3/2020	95	2	2	14:56:00	14:50:00	206
11/3/2020	95	3	2	11:56:00	11:50:00	200
11/3/2020	95	4	2	14:32:00	14:27:00	203
11/3/2020	95	5	2	15:15:00	14:52:00	138
11/4/2020	3	1	2	14:12:00	13:52:00	300
11/4/2020	3	1	3	17:26:00	16:57:00	300
11/4/2020	6	1	1	7:39:00	6:57:00	132
11/4/2020	6	1	2	10:23:00	9:40:00	126
11/4/2020	8	1	2	15:20:00	14:57:00	300
11/4/2020	10	2	2	14:36:00	14:30:00	117
11/4/2020	95	1	2	13:57:00	13:50:00	202
11/4/2020	95	2	2	14:56:00	14:50:00	206
11/4/2020	95	5	2	14:55:00	14:52:00	137
11/4/2020	95	6	1	6:43:00	6:39:00	201
11/5/2020	3	1	1	8:13:00	7:57:00	300
11/5/2020	3	1	2	14:25:00	13:52:00	301
11/5/2020	3	1	3	17:02:00	16:57:00	301
11/5/2020	4	1	2	14:55:00	14:53:00	150
11/5/2020	6	1	2	9:45:00	9:40:00	130
11/5/2020	8	1	2	15:21:00	14:57:00	301
11/5/2020	95	1	2	13:57:00	13:50:00	202
11/5/2020	95	2	2	14:58:00	14:50:00	204
11/5/2020	95	3	2	11:51:00	11:50:00	132
11/5/2020	95	4	2	14:29:00	14:27:00	206
11/5/2020	95	5	2	14:55:00	14:52:00	137
11/6/2020	3	1	1	8:27:00	7:57:00	300
11/6/2020	3	1	2	14:12:00	13:52:00	300
11/6/2020	3	1	3	17:11:00	16:57:00	300
11/6/2020	4	1	2	15:00:00	14:53:00	150 126
11/6/2020	6	1	2	10:00:00	9:40:00	126
11/6/2020	8	1	1	7:20:00	6:55:00	300
11/6/2020	8	1	2	15:01:00	14:57:00	300
11/6/2020	95	1	2	13:57:00	13:50:00	202

11/6/2020	95	2	2	14:51:00	14:50:00	204
11/6/2020	95	4	2	14:40:00	14:27:00	203
11/6/2020	95	5	2	14:55:00	14:52:00	137
11/7/2020	95	3	8	9:39:00	9:32:00	204
11/9/2020	3	1	2	14:01:00	13:57:00	300
11/9/2020	5	1	2	13:29:00	13:25:00	302
11/9/2020	6	1	2	11:15:00	11:05:00	130
11/9/2020	95	1	2	10:58:00	10:50:00	202
11/9/2020	95	2	2	14:53:00	14:50:00	204
11/9/2020	95	3	2	13:32:00	13:27:00	200
11/9/2020	95	4	2	13:20:00	13:15:00	203
11/9/2020	95	5	1	6:57:00	6:53:00	206
11/9/2020	95	5	2	15:02:00	14:52:00	206
11/10/2020	6	1	2	11:06:00	11:05:00	130
11/10/2020	8	1	2	15:00:00	14:57:00	300
11/10/2020	95	1	2	11:10:00	10:50:00	202
11/10/2020	95	2	2	14:53:00	14:50:00	202
11/10/2020	95	3	2	13:32:00	13:27:00	200
11/14/2020	95	5	8	12:00:00	11:50:00	206
11/16/2020	5	1	2	13:26:00	13:25:00	132
11/16/2020	6	1	1	7:20:00	6:57:00	153
11/16/2020	9	2	2	16:00:00	15:15:00	150
11/16/2020	9	3	2	17:40:00	17:15:00	150
11/16/2020	95	1	2	11:05:00	10:50:00	202
11/16/2020	95	2	2	14:52:00	14:50:00	204
11/16/2020	95	3	2	13:32:00	13:27:00	205
11/16/2020	95	4	1	7:37:00	6:32:00	129
11/17/2020	3	1	2	14:07:00	13:57:00	301
11/17/2020	6	1	2	11:10:00	11:05:00	130
11/17/2020	95	1	2	11:05:00	10:50:00	202
11/17/2020	95	2	2	14:54:00	14:50:00	204
11/17/2020	95	3	2	13:32:00	13:27:00	205
11/17/2020	95	4	2	13:17:00	13:15:00	200
11/18/2020	4	1	2	14:25:00	14:18:00	152
11/18/2020	9	3	2	17:38:00	17:15:00	131
11/18/2020	95	3	2	13:30:00	13:27:00	205
11/18/2020	95	4	2	13:23:00	13:15:00	201
11/18/2020	95	5	1	6:55:00	6:53:00	206
11/18/2020	95	6	2	16:23:00	15:53:00	153
11/19/2020	5	1	1	7:32:00	7:25:00	129
11/19/2020	5	1	2	13:35:00	13:25:00	129
11/19/2020	6	1	2	11:08:00	11:05:00	131
11/19/2020	95	3	2	13:32:00	13:27:00	201
11/19/2020	95	4	1	6:34:00	6:32:00	200
11/20/2020	6	1	2	11:15:00	11:05:00	130
11/20/2020	95	3	2	13:32:00	13:27:00	205
11/20/2020	95	4	2	13:20:00	13:15:00	203

11/21/2020	95	5	8	11:55:00	11:50:00	206
11/23/2020	4	1	2	14:23:00	14:18:00	152
11/23/2020	5	1	2	13:26:00	13:25:00	132
11/23/2020	6	1	2	11:08:00	11:05:00	130
11/23/2020	9	1	2	17:01:00	16:50:00	200
	9	3	1			200 117
11/23/2020				8:30:00	8:24:00	
11/23/2020	95	3	2	13:43:00	13:27:00	205
11/24/2020	4	1	2	14:20:00	14:18:00	131
11/24/2020	95	1	2	11:10:00	10:50:00	202
11/24/2020	95	3	2	13:45:00	13:27:00	205
11/24/2020	95	4	2	13:20:00	13:15:00	203
11/25/2020	4	1	2	14:25:00	14:18:00	131
11/25/2020	6	1	2	11:13:00	11:05:00	130
11/25/2020	9	3	1	8:38:00	8:24:00	117
11/25/2020	95	3	2	13:30:00	13:27:00	205
11/25/2020	95	4	2	13:17:00	13:15:00	203
11/25/2020	95	5	1	6:54:00	6:53:00	205
11/27/2020	3	1	8	11:07:00	10:57:00	303
11/27/2020	4	1	8	9:58:00	9:53:00	152
11/27/2020	95	5	8	11:59:00	11:50:00	206
11/28/2020	3	1	8	11:05:00	10:57:00	117
11/28/2020	6	1	8	9:29:00	9:15:00	132
11/28/2020	95	3	8	9:32:00	9:26:00	201
11/28/2020	95	5	8	11:56:00	11:50:00	206
11/30/2020	3	1	2	14:12:00	13:57:00	300
11/30/2020	3	1	3	17:00:00	16:57:00	300
11/30/2020	6	1	2	11:07:00	11:05:00	130
11/30/2020	8	1	2	15:00:00	14:57:00	300
11/30/2020	95	2	2	14:58:00	14:50:00	200
11/30/2020	95	3	1	5:32:00	5:27:00	200
11/30/2020	95	3	2	13:29:00	13:27:00	205
12/1/2020	3	1	1	8:20:00	7:57:00	300
12/1/2020	3	1	2	14:00:00	13:57:00	300
12/1/2020	4	1	2	14:20:00	14:18:00	153
12/1/2020	6	1	2	11:10:00	11:05:00	129
12/1/2020	95	1	2	11:00:00	10:50:00	202
12/1/2020	95	2	2	14:52:00	14:50:00	204
12/1/2020	95	3	2	13:32:00	13:27:00	205
12/1/2020	95	4	2	13:16:00	13:15:00	203
12/2/2020	3	1	1	8:19:00	7:57:00	300
12/2/2020	5	1	1	7:50:00	7:25:00	132
12/3/2020	3	1	1	8:13:00	7:57:00	301
12/3/2020	3	1	2	14:00:00	13:57:00	301
12/3/2020	4	1	2	14:20:00	14:18:00	153
	4 6	1	2			
12/3/2020				11:08:00	11:05:00	130
12/3/2020	8	1	2	15:01:00	14:57:00	301
12/3/2020	9	1	2	17:17:00	16:50:00	123

12/4/2020	3	1	1	8:31:00	7:57:00	301
12/5/2020	95	5	8	11:56:00	11:50:00	206
12/7/2020	4	1	2	14:20:00	14:18:00	153
12/7/2020	6	1	2	11:25:00	11:05:00	126
12/7/2020	9	1	2	16:53:00	16:50:00	200
12/7/2020	95	2	2	14:53:00	14:50:00	200
12/7/2020	95	3	2	14:35:00 13:35:00	13:27:00	204
12/7/2020	95	4	2	13:16:00	13:15:00	203
12/8/2020	6	1	1	7:16:00	6:57:00	152
12/10/2020	3	1	1	8:31:00	7:57:00	300
12/11/2020	3	1	1	8:32:00	7:57:00	300
12/12/2020	95	5	8	11:56:00	11:50:00	206
12/14/2020	3	1	1	8:10:00	7:57:00	300
12/14/2020	6	1	2	11:15:00	11:05:00	126
12/14/2020	95	1	2	11:00:00	10:50:00	202
12/14/2020	95	2	2	14:55:00	14:50:00	200
12/14/2020	95	3	2	13:37:00	13:27:00	205
12/14/2020	95	4	2	13:18:00	13:15:00	203
12/14/2020	95	5	2	14:55:00	14:52:00	149
12/15/2020	3	1	1	8:42:00	7:57:00	300
12/15/2020	5	1	1	8:12:00	7:25:00	302
12/16/2020	3	1	1	8:22:00	7:57:00	300
12/16/2020	5	1	1	7:31:00	7:25:00	351
12/16/2020	6	1	2	11:11:00	11:05:00	131
12/18/2020	3	1	1	8:18:00	7:57:00	300
12/19/2020	95	5	8	11:56:00	11:50:00	206
12/21/2020	3	1	2	14:04:00	13:57:00	300
12/21/2020	3	1	2	14:04:00 17:15:00	16:57:00	300
	6	1	2			
12/21/2020				11:10:00	11:05:00	351
12/21/2020	95	1	2	10:57:00	10:50:00	202
12/21/2020	95	2	2	14:54:00	14:50:00	138
12/21/2020	95	3	2	13:40:00	13:27:00	205
12/21/2020	95	6	2	15:56:00	15:53:00	201
12/22/2020	3	1	1	8:21:00	7:57:00	300
12/23/2020	3	1	1	8:15:00	7:57:00	300
12/24/2020	95	5	8	11:56:00	11:50:00	206
12/26/2020	95	5	8	11:56:00	11:50:00	206
12/28/2020	3	1	1	8:33:00	7:57:00	300
12/28/2020	3	1	3	17:13:00	16:57:00	300
12/28/2020	6	1	2	11:15:00	11:05:00	126
12/28/2020	8	1	1	6:59:00	6:55:00	300
12/28/2020	95	1	2	11:03:00	10:50:00	200
12/28/2020	95	2	1	6:10:00	6:09:00	204
12/28/2020	95	2	2	14:51:00	14:50:00	204
12/28/2020	95	3	2	13:32:00	13:27:00	153
12/28/2020	95	6	2	16:00:00	15:53:00	201
12/29/2020	3	1	1	8:29:00	7:57:00	300
,, 2020	5	±	-	0.20.00	,,	500

12/30/2020	95	2	1	6:36:00	6:09:00	204
12/31/2020	95	5	8	11:58:00	11:50:00	206

comments

2 Deviation started late due to delay on gold route Had to detour bus had bus issues need to stop and power cycle the bus Out of service to fuel

Bus 138 broke down and was exchanged for bus 137 missed part of route Traffic Delay

Started route late due to delays from previous run, 1 deviation Started from the east reservation due to driver error

Departed yard late due to bus issues on route to first stop changed to WYTH missing part of route and was reliv

No Mesa Verde

1 Deviation Deviations Departed yard late due to bus issues, was delayed due to bus issues on last loop Exhcanged 132 with 126 on relief and 126 with 132 due to bus issues

Traffic delay in El Centro Did not return to yard carried on as on call

Delayed due to construction detour, logged into GFI late Driver delayed on route to first stop Deviation

Arrived to first stop late due to delays on previous route

No Mesa Verde

Train Delay, Deviations, 10/100, and 10/50W lost a loop due to time deficit Started late due to driver delay No Deviations

Deviation Traffic Delay New Manifest has changed shift change location to AWC. The relief driver was unaware.

Departed yard late due to bus issues at yard and on route to its first stop, had to deadhead to time point Departed yard late due to bus issues

Departed yard late due to bus issues

In yard time reflect extra time to fuel (close to empty)

Late due to starting 9-2-2 at wrong location

Not servicing Mesa Verde

Bus broke down at 4:40p.m. @ Cocopah. Deadhead to WYTH to continue. 20 miles lost. Logged in at first stop

bus broke down. exchange to 126 from 131

Training day - train all day

No Mesa.

Late Start~ Yard bus exchange Traffic Delay~ Behind Farm equipment vehicle

3 Deviations with one canceling while on route left yard late due to bus exchange

1 Deviation Departed yard late

2 Deviations

Switched route late

Switched route late Relived early and switched route late

Departed yard late, logged in late

Switched route late

Departed yard late due to bus issues

Logged in late Switched route late Switched route late

Switched route late Bus exchange: 129 with 126 due to bus issues

Switched route late out of service 10:15 40516for fueling to 10:31 40518 Switched route late Logged in late Switched route late

Switched route late

Logged in late Logged in late

Logged in late Deviation

Traffic Delay

Switched route late

Departed yard late due to bus issues Hours low due to light traffic /ed early



Yuma County Intergovernmental Public Transportation Authority

2715 East 14th Street, Yuma, AZ 85365-1900, Telephone: 928-539-7076 Fax: 928-783-0309, email: <u>info@ycipta.az.gov</u>, Web: <u>www.ycipta.az.gov</u>

Transit Directors Report April - May 2021

- Bi-weekly meetings regarding the Hotel Del Sol project with the City of Yuma, SPS+ Architects and other stakeholders.
- ARP contains \$30.5 billion to assist with operating costs, including payroll and PPE expenses. This includes dedicated funds to support rural transit agencies, transit service for the elderly and individuals with disabilities, and transit on Tribal lands. YCIPTA will receive a little over \$500,000. I will be applying for this grant shortly.
- Finished up the SRTP
- The Transportation Security Administration (TSA) is extending the face mask requirement for individuals across all transportation networks throughout the United States, including at airports, onboard commercial aircraft, on over-the-road buses, and on commuter bus and rail systems through September 13. TSA's initial face mask requirement went into effect on February 1 with an expiration date of May 11
- June 1, begin fare collection
- Staff and RATP Dev is working on a contingency plan for fueling
- Some driver shield have arrived, will begin installing this week

Yuma County Intergovernmental Public Transportation Authority Board Of Directors Dr. Michael Sabath – Chairman - Northern Arizona University, Jerry Cabrera – Vice Chairman - City of Somerton, Ralph Velez – Sec/Treas - City of San Luis, Philip Rodriguez – City of Yuma, Larry Killman – Town of Wellton, Brian Golding, Sr.-Quechan Tribe, , Paul Soto – Cocopah Tribe, Susan Thorpe – Yuma County, Susan M. Zambrano - Arizona Western College

T

Period: 3/1/2020 to 3/31/2020

		Cash Fa	ires	Day Passe	s Sold		Passes Accepted				Free				Special Revenues					Statisti	Total	
Route	Basic Cash	Disc Cash	Devia- tions	Day Passes	Disc Day	Day Passes	31-Day Passes	1& 10 Ride	Paper Passes	< 5 & PCAs	Grey- hound	Promo	On Call ID	Aztec	YPIC	Colleges	Coco- pah	Vista	WC	Bikes	Guides	Pax
Orange 2	537	292	0	24	17	245	107	18	0	526	2	0	17	25	16	657	30	31	13	38	0	2,544
Brown 3	75	38	50	32	17	129	41	0	0	149	0	0	9	0	12	120	3	3	9	10	0	628
Green 4	254	165	0	59	64	346	188	19	0	487	1	6	8	60	51	122	50	304	3	27	0	2,184
Green 4A	166	144	0	28	55	224	98	18	0	232	3	0	9	30	53	169	44	272	5	11	0	1,545
Blue 5	246	166	0	61	44	275	79	7	0	414	2	1	12	1	10	19	87	11	17	44	0	1,435
Purple 6	319	218	0	47	36	154	46	16	0	723	1	0	16	96	0	34	1,105	44	48	92	0	2,855
Gold 8	28	10	30	6	16	22	29	1	0	34	0	0	2	0	4	73	0	17	0	1	0	242
Silver 9	75	29	0	12	0	1	84	0	0	4	0	0	0	3	0	537	3	0	6	0	0	748
Turquoise 10	93	3	0	1	2	4	3	0	0	44	0	5	0	0	0	0	1	0	4	3	0	156
Yellow 95	4,747	3,401	1	435	248	1,135	1,065	118	0	3,690	7	6	36	231	140	939	194	348	87	313	0	16,740
Specials	7	0	0	0	0	0	0	0	0	4	0	185	0	0	0	0	2	0	1	0	0	198
Grand Total:	6,547	4,466	81	705	499	2,535	1,740	197	0	6,307	16	203	109	446	286	2,670	1,519	1,030	193	539	0	29,275

Total Revenue:	\$22,092.33
Unclassified Revenue:	\$866.19
As a % of Total:	3.92%



Period: 3/1/2021 to 3/31/2021

		Cash Fa	ares	Day Passe	es Sold		Passes Accepted				Free				Special Revenues					Statisti	cs	Total
Route	Basic Cash	Disc Cash	Devia- tions	Day Passes	Disc Day	Day Passes	31-Day Passes	1& 10 Ride	Paper Passes	< 5 & PCAs	Grey- hound	Promo	On Call ID	Aztec	YPIC	Colleges	Coco- pah	Vista	WC	Bikes	Guides	Pax
Orange 2	0	0	0	0	0	0	0	0	0	1,571	0	8	0	0	1	0	0	0	2	83	0	1,580
Brown 3	0	0	0	0	0	0	0	0	0	436	0	0	0	0	0	0	1	0	6	11	0	437
Green 4	0	0	0	0	0	0	0	0	0	1,837	0	1	0	0	0	0	0	0	26	71	0	1,838
Green 4A	0	0	0	0	0	0	0	0	0	281	0	0	0	0	0	0	0	0	2	5	0	281
Blue 5	0	0	0	0	0	0	0	0	0	1,222	0	3	0	0	0	0	0	0	23	72	0	1,225
Purple 6	1	0	0	0	0	0	0	0	0	1,359	0	5	0	0	0	0	0	0	16	55	0	1,365
Gold 8	0	0	0	0	0	0	0	0	0	203	0	0	0	0	0	1	0	0	4	7	0	204
Silver 9	0	0	0	0	0	0	0	0	0	198	0	0	2	0	0	0	0	0	0	0	0	200
Turquoise 10	0	0	0	0	0	0	0	0	0	172	0	0	0	0	1	0	0	1	3	6	0	174
Yellow 95	0	0	0	0	0	0	0	0	0	13,971	1	9	2	0	4	0	0	0	66	378	0	13,987
Grand Total:	1	0	0	0	0	0	0	0	0	21,250	1	26	4	0	6	1	1	1	148	688	0	21,291

Total Revenue:	\$0.00
Unclassified Revenue:	\$0.00
As a % of Total:	0.00%



Period: 4/1/2020 to 4/30/2020

		Cash Fa	ares	Day Passe	es Sold		Passes A	ccepted			Fre	e			S	pecial Reve	enues			Statisti	ics	Total
Route	Basic Cash	Disc Cash	Devia- tions	Day Passes	Disc Day	Day Passes	31-Day Passes	1& 10 Ride	Paper Passes	< 5 & PCAs	Grey- hound	Promo	On Call ID	Aztec	YPIC	Colleges	Coco- pah	Vista	WC	Bikes	Guides	Pax
Orange 2	0	0	0	0	0	0	0	0	0	632	0	0	1	0	0	0	1	0	1	32	0	634
Brown 3	0	0	0	0	0	0	0	0	0	228	0	0	0	0	0	1	0	0	0	7	0	229
Green 4	0	0	0	0	0	0	0	0	0	902	0	0	0	0	0	0	0	0	1	54	0	902
Blue 5	0	1	0	0	0	0	0	0	0	676	0	0	0	0	0	0	0	0	7	27	0	677
Purple 6	0	0	0	0	0	0	0	0	0	823	0	0	0	0	0	1	0	0	7	27	0	824
Gold 8	0	0	0	0	0	0	0	0	0	88	0	1	0	0	0	0	0	0	0	2	0	89
Silver 9	0	0	0	0	0	0	0	0	0	0	0	0	0	0	0	0	0	0	0	0	0	0
Turquoise 10	0	0	0	0	0	0	0	0	0	80	0	0	0	0	1	0	0	0	1	18	0	81
Yellow 95	0	0	0	0	0	0	0	0	0	6,987	0	31	0	0	3	1	0	0	59	314	0	7,022
Grand Total:	0	1	0	0	0	0	0	0	0	10,416	0	32	1	0	4	3	1	0	76	481	0	10,458

Total Revenue:	\$1.00
Unclassified Revenue:	\$0.00
As a % of Total:	0.00%



Period: 4/1/2021 to 4/30/2021

		Cash Fa	ires	Day Passe	es Sold		Passes A	ccepted			Fre	e			SI	pecial Reve	enues			Statisti	ics	Total
Route	Basic Cash	Disc Cash	Devia- tions	Day Passes	Disc Day	Day Passes	31-Day Passes	1& 10 Ride	Paper Passes	< 5 & PCAs	Grey- hound	Promo	On Call ID	Aztec	YPIC	Colleges	Coco- pah	Vista	WC	Bikes	Guides	Pax
Orange 2	0	0	0	0	0	0	0	0	0	2,026	0	3	0	0	1	0	0	0	14	74	0	2,030
Brown 3	0	0	0	0	0	0	0	0	0	662	0	0	0	0	0	0	1	0	17	19	0	663
Green 4	1	0	0	0	0	0	0	0	0	2,167	0	0	0	2	3	1	1	0	5	79	0	2,175
Green 4A	0	0	0	0	0	0	0	0	0	1,239	0	4	0	0	3	0	0	0	16	39	0	1,246
Blue 5	0	0	0	0	0	0	0	0	0	1,589	0	0	1	0	1	1	1	0	29	110	0	1,593
Purple 6	1	0	0	0	0	0	0	0	0	1,659	0	0	0	0	0	0	0	0	55	92	0	1,660
Gold 8	0	0	0	0	0	0	0	0	0	159	0	0	0	0	0	0	0	0	4	4	0	159
Silver 9	0	0	0	0	0	0	0	0	0	142	0	0	0	0	0	0	0	0	1	3	0	142
Turquoise 10	0	0	0	0	0	0	0	0	0	227	0	0	0	0	0	1	0	0	4	6	0	228
Yellow 95	0	0	0	0	0	0	0	0	0	14,974	1	20	1	0	3	0	0	0	93	439	0	14,999
Grand Total:	2	0	0	0	0	0	0	0	0	24,844	1	27	2	2	11	3	3	0	238	865	0	24,895

Total Revenue:	\$0.00
Unclassified Revenue:	\$0.00
As a % of Total:	0.00%



Yuma County Intergovernmental Public Transportation Authority

2715 East 14th Street, Yuma, AZ 85365-1900, Telephone: 928-539-7076 Fax: 928-783-0309, email: <u>info@ycipta.az.gov</u>, Web: <u>www.ycipta.az.gov</u>

Summary Financial Report for March 2021

This report is a summary for the period March 2021. The attached monthly profit and loss statements are unaudited figures.

Reconciled account balances for YCIPTA checking accounts held at 1st Bank Yuma for the following months are as follows:

March 2021

Greyhound	\$4,227.76
General	\$12,002.43
Payroll	\$13,554.20
Fare Revenue	\$251.93

March 2021

C Treasurer	\$149,908.88
	\$149,9

Greyhound sales by Month

March 2021 \$3,695.00

Fare Revenue by Month

March 2021	
YCAT	\$0.00
On Call	\$0.00

Accounts payable as of March 31, 2021 was \$545,741.74 Accounts receivable as of March 31, 2021 was \$777,164.14

Yuma County Intergovernmental Public Transportation Authority Board Of Directors Dr. Michael Sabath – Chairman - Northern Arizona University, Jerry Cabrera – Vice Chairman - City of Somerton, Ralph Velez –Sec/Treasurer- City of San Luis, Philip Rodriguez – City of Yuma, Larry Killman – Town of Wellton, Brian Golding, Sr.-Quechan Tribe, Paul Soto – Cocopah Tribe, Susan Thorpe – Yuma County, Susan M. Zambrano - Arizona Western College

Yuma County Intergovernmental Public Transportation Auth. **Executive Board P&L**

Yuma County Intergovernmental Public Transportation Auth. 4:26 PM **Executive Board P&L** 04/19/2021

March 2021

Accrual Basis March 2020

04/19/2021

4:29 PM

	Mar 21	Jul 20 May 24	VTD Budget	¢ Over Budget	/ of Budget		Mar 20	Jul 140 Mar 20	VTD Budget	Cover Budget %	(of Budget
Ordinana Incomo (Evenena	War 21	Jui 20 - Mar 21	TID Budget	\$ Over Budget	% of Budget	Oudinaars la same (Turaanse	War 20	Jul 19 - Mar 20	TID Budget	\$ Over Budget %	of Budget
Ordinary Income/Expense						Ordinary Income/Expense					
Income						Income					
40000 · Intergovernmental						40000 · Intergovernmental					
40700 · Miscellaneous Revenues	0.00	0.00	40.000.00	40,000,00	0.00/	40700 · Miscellaneous Revenues	400.00	400.00	40.000.00	45 044 00	4 4000
40799-3 · Advertising Sales	0.00	0.00	16,000.00	-16,000.00	0.0%	40799-3 · Advertising Sales	189.00	189.00	16,000.00	-15,811.00	1.18%
40799-4 · Greyhound Commisions - YCIPTA	2,358.95	3,698.95	26,400.00	-22,701.05	14.01%	40799-4 · Greyhound Commisions - YCIPTA	6,860.85	12,631.41	26,400.00	-13,768.59	47.85%
40799-5 · Interest	17.28	720.29	1,200.00	-479.71	60.02%	40799-5 · Interest	40.01	2,937.72	1,200.00	1,737.72	244.81%
40799-6 · Miscellaneous Revenues	6.02	859.74	2,000.00	-1,140.26	42.99%	40799-6 · Miscellaneous Revenues	240.38	1,415.56	2,000.00	-584.44	70.78%
Total 40700 · Miscellaneous Revenues	2,382.25	5,278.98	45,600.00	-40,321.02	11.58%	Total 40700 · Miscellaneous Revenues	0.00	17,173.69	45,600.00	-28,426.31	37.66%
40900 · Local Funding						40900 · Local Funding					
40900-2 · Local Transit Dues	0.00	516,739.00	516,739.00	0.00	100.0%	40900-2 · Local Transit Dues	0.00	516,739.00	516,739.00	0.00	100.0%
40900-4 · Contributions Public Entities	50,000.00	434,252.84	702,757.00	-268,504.16	61.79%	40900-4 · Contributions Public Entities	1,250.00	477,301.86	557,628.00	-80,326.14	85.6%
Total 40900 · Local Funding	50,000.00	950,991.84	1,219,496.00	-268,504.16	77.98%	Total 40900 · Local Funding	1,250.00	994,040.86	1,074,367.00	-80,326.14	92.52%
41101 · State Grants						41101 · State Grants					
41101-1 · ADOT 5311	0.00	995,501.44	3,299,242.00	-2,303,740.56	30.17%	41101-1 · ADOT 5311	158,102.62		1,157,552.00	-204,188.19	82.36%
41101-2 · ADOT 5310	0.00	3,344.82	35,384.00	-32,039.18	9.45%	41101-2 · ADOT 5310	3,653.10	17,793.54	25,000.00	-7,206.46	71.17%
Total 41101 · State Grants	0.00	998,846.26	3,334,626.00	-2,335,779.74	29.95%	Total 41101 · State Grants	161,755.72	971,157.35	1,182,552.00	-211,394.65	82.12%
41300 · Federal Grant Revenue						41300 · Federal Grant Revenue					
41399-1 · FTA 5307	0.00	2,341,312.00	11,363,548.00	-9,022,236.00	20.6%	41399-1 · FTA 5307	253,174.00	870,252.00	6,046,633.00	-5,176,381.00	14.39%
41399-4 · STP Capital Grant	0.00	0.00	277,974.00	-277,974.00	0.0%	41399-4 · STP Capital Grant	84,832.00	173,247.00	301,240.00	-127,993.00	57.51%
Total 41300 · Federal Grant Revenue	0.00	2,341,312.00	11,641,522.00	-9,300,210.00	20.11%	Total 41300 · Federal Grant Revenue	338,006.00	1,043,499.00	6,347,873.00	-5,304,374.00	16.44%
Total 40000 · Intergovernmental	52,382.25	4,296,429.08	16,241,244.00	-11,944,814.92	26.45%	Total 40000 · Intergovernmental	501,011.72	3,025,870.90	8,650,392.00	-5,624,521.10	34.98%
41000 · Charges for Service						41000 · Charges for Service					
40100 · Fare Revenue						40100 · Fare Revenue					
40101 · YCAT Fares	0.00	0.00	341,810.00	-341,810.00	0.0%	40101 · YCAT Fares	30,200.03	323,232.45	455,748.00	-132,515.55	70.92%
40190 · On Call Fares	0.00	0.00	2,700.00	-2,700.00	0.0%	40190 · On Call Fares	140.00	1,093.54	3,600.00	-2,506.46	30.38%
Total 40100 · Fare Revenue	0.00	0.00	344,510.00	-344,510.00	0.0%	Total 40100 · Fare Revenue	30,340.03	324,325.99	459,348.00	-135,022.01	70.61%
Total 41000 · Charges for Service	0.00	0.00	344,510.00	-344,510.00	0.0%	Total 41000 · Charges for Service	30,340.03	324,325.99	459,348.00	-135,022.01	70.61%
Total Income	52,382.25	4,296,429.08	16,585,754.00	-12,289,324.92	25.9%	Total Income	531,351.75	3,350,196.89	9,109,740.00	-5,759,543.11	36.78%
Gross Profit	52,382.25	4,296,429.08	16,585,754.00	-12,289,324.92	25.9%	Gross Profit	531,351.75	3,350,196.89	9,109,740.00	-5,759,543.11	36.78%
Expense						Expense					
50100 · Salaries and Wages						50100 · Salaries and Wages					
50102 · Regular Salaries and Wage	22,700.94	199,952.16	380,780.00	-180,827.84	52.51%	50102 · Regular Salaries and Wage	25,395.20	245,169.13	368,376.00	-123,206.87	66.55%
50104 · Regular Salaries Paid Leave	2,766.82	63,221.16									
Total 50100 · Salaries and Wages	25,467.76	263,173.32	380,780.00	-117,606.68	69.11%	Total 50100 · Salaries and Wages	25,395.20	245,169.13	368,376.00	-123,206.87	66.55%
50200 · Fringe Benefits						50200 · Fringe Benefits					
50201 · FICA- SS & Medicare	1,933.44	21,263.95	32,024.00	-10,760.05	66.4%	50201 · FICA- SS & Medicare	1,942.74	19,647.60	75,591.00	-55,943.40	25.99%
50202 · ASRS	3,112.14	32,492.77	46,531.00	-14,038.23	69.83%	50202 · ASRS	6,216.03	31,335.96	44,610.00	-13,274.04	70.24%
50203 · Health Insurance	4,179.30	40,886.50	59,640.00	-18,753.50	68.56%	50203 · Health Insurance	3,535.87	29,074.97	44,988.00	-15,913.03	64.63%
50204 · FUTA	33.24	240.60	600.00	-359.40	40.1%	50204 · FUTA	32.06	22.42	500.00	-477.58	4.48%
50205 · Life Insurance	65.05	652.20	840.00	-187.80	77.64%	50205 · Life Insurance	61.30	542.10	768.00	-225.90	70.59%
50207 · State Unemployment	0.00	0.00	1,500.00	-1,500.00	0.0%	50207 · State Unemployment	0.00	0.00	3,000.00	-3,000.00	0.0%
50208 · Workers Compensation Ins	0.00	1,690.00	3,000.00	-1,310.00	56.33%	50208 · Workers Compensation Ins	0.00	2,755.00	2,500.00	255.00	110.2%
		,	.,	,				,	,		

Yuma County Intergovernmental Public Transportation Auth. Executive Board P&L March 2021

4:26 PM Yuma County Intergovernmental Public Transportation Auth. 04/19/2021 Executive Board P&L

Accrual Basis March 2020

04/19/2021

4:29 PM

Mar 21 Jul '20 - Mar 21 YTD Budget \$ Over Budget % of Budget 2 Mar 20 Jul '19 - Mar 20 YTD Budget \$ C	over Budget % of Budget
Total 50200 · Fringe Benefits 9,323.17 97,226.02 144,135.00 -46,908.98 67.46% Total 50200 · Fringe Benefits 11,788.00 83,378.05 171,957.00	-88,578.95 48.49%
50300 · Services 50300 · Services	
50301-1 · ADA Paratransit 0.00 62,904.74 145,836.00 -82,931.26 43.13% 50301-1 · ADA Paratransit 12,194.46 87,822.25 129,324.00	-41,501.75 67.91%
50301-2 · Accounting & Audit 0.00 16,872.50 38,000.00 -21,127.50 44.4% 50301-2 · Accounting & Audit 0.00 0.00 38,000.00	-38,000.00 0.0%
50301-3 · Vanpool Subsidy 9,900.00 91,970.72 126,000.00 -34,029.28 72.99% 50301-3 · Vanpool Subsidy 10,500.00 83,400.00 126,000.00	-42,600.00 66.19%
50302 · Advertising 3,230.33 34,697.92 80,000.00 -45,302.08 43.37% 50302 · Advertising 6,694.04 39,905.40 80,000.00	-40,094.60 49.88%
50303-1 · Legal Services 1,000.00 11,297.50 36,000.00 -24,702.50 31.38% 50303-1 · Legal Services 1,525.00 16,363.50 25,800.00	-9,436.50 63.42%
50303-2 · Cash Handel/Payroll Processing 154.56 1,670.40 24,000.00 -22,329.60 6.96% 50303-2 · Cash Handel/Payroll Processing 2,429.55 11,482.02 15,000.00	-3,517.98 76.55%
50303-3 · IT Support/Web Development 2,070.00 19,135.00 36,000.00 -16,865.00 53.15% 50303-3 · IT Support/Web Development 2,070.00 39,650.80 20,800.00	18,850.80 190.63%
50304 · Temporary Help 0.00 0.00 3,000.00 -3,000.00 0.0% 50304 · Temporary Help 0.00 2,441.12 3,000.00	-558.88 81.37%
50305-0 · Bus Contractor 0.00 2,143,329.38 3,307,396.00 -1,164,066.62 64.8% 50305-0 · Bus Contractor 265,014.48 2,103,712.52 3,209,107.00	1,105,394.48 65.55%
50305-1 · Contract Costs 2,083.33 84,858.14 100,000.00 -15,141.86 84.86% 50305-1 · Contract Costs 2,083.33 21,144.76 100,000.00	-78,855.24 21.15%
50305-2 · Equipment Maintenance 0.00 9,062.48 20,000.00 -10,937.52 45.31% 50305-2 · Equipment Maintenance 0.00 2,168.03 20,000.00	-17,831.97 10.84%
50305-3 · Office Equip Repair 0.00 4,246.34 3,000.00 1,246.34 141.55% 50305-3 · Office Equip Repair 0.00 844.87 3,000.00	-2,155.13 28.16%
50305-4 · Vehicle Repair & Maintance 0.00 36,245.48 231,747.00 -195,501.54 15.64% 50305-4 · Vehicle Repair & Maintance 0.00 54,528.33 231,747.00	-177,218.67 23.53%
50305-5 · Building Repairs & Maintance 0.00 4,429.03 12,000.00 -7,570.97 36.91% 50305-5 · Building Repairs & Maintance 3,575.67 13,466.58 12,000.00	1,466.58 112.22%
50305-6 · Communications/Radio Service 0.00 21,522.02 130,000.00 -108,477.98 16.56% 50305-6 · Communications/Radio Service 8.32 8,856.71 20,000.00	-11,143.29 44.28%
50305-7 · Grounds Keeping/Pest Control 0.00 444.60 1,500.00 -1,055.40 29.64% 50305-7 · Grounds Keeping/Pest Control 0.00 717.60 1,500.00	-782.40 47.84%
50305-8 · Software Updates/Maintenance 0.00 7,157.08 55,000.00 -47,842.92 13.01% 50305-8 · Software Updates/Maintenance 0.00 5,367.30 55,000.00	-49,632.70 9.76%
50306-1 · Bus Cleaning Services 11,221.00 87,191.00 72,000.00 15,191.00 121.1% 50306-1 · Bus Cleaning Services 0.00 0.00 0.00	0.00 0.0%
50307 · Security Services 0.00 275.00 1,000.00 -725.00 27.50 50307 · Security Services 275.00 385.00 500.00	-115.00 77.0%
Total 50300 · Services 29,659.22 2,637,309.31 4,422,479.00 -1,785,169.69 59.63% Total 50300 · Services 306,369.85 2,492,256.79 4,090,778.00 -1	1,598,521.21 60.92%
50400 · Materials and Supplies 50400 · Materials and Supplies	
50401 · Fuel, Oil, Lubricants 27,399.57 176,750.00 460,000.00 -283,250.00 38.42% 50401 · Fuel, Oil, Lubricants 24,215.97 304,537.22 458,700.00	-154,162.78 66.39%
50499-1 · Office Supplies 0.00 2,688.06 20,000.00 -17,311.94 13.44% 50499-1 · Office Supplies 174.64 8,058.94 3,000.00	5,058.94 268.63%
50499-2 · Postage 155.33 912.35 1,500.00 -587.65 60.82% 50499-2 · Postage 84.04 911.63 1,500.00	-588.37 60.78%
50499-3 · Printing 1,069.41 3,864.63 30,000.00 -26,135.37 12.88% 50499-3 · Printing 161.38 18,643.17 20,000.00	-1,356.83 93.22%
50499-4 · Misc Materials & Supplies 0.00 11,918.64 130,000.00 -118,081.36 9.17% 50499-4 · Misc Materials & Supplies 42,92 3,421.44 35,400.00	-31,978.56 9.67%
Total 50400 · Materials and Supplies 28,624.31 196,133.68 641,500.00 -445,366.32 30.57 Total 50400 · Materials and Supplies 24,678.95 335,572.40 518,600.00	-183,027.60 64.71%
50500 · Utilities 50500 · Utilities	
50501 · Electricty 858.89 10,286.98 20,000.00 -9,713.02 51.44% 50501 · Electricty 1,026.06 10,875.38 17,000.00	-6,124.62 63.97%
50502-1 · Refuse Disposal 250.23 2,270.27 4,000.00 -1,729.73 56.76% 50502-1 · Refuse Disposal 216.14 1,926.29 2,000.00	-73.71 96.32%
50502-2 · Water - Offices 155.07 1,486.19 2,500.00 -1,013.81 59.45% 50502-2 · Water - Offices 123.23 1,103.94 1,500.00	-396.06 73.6%
Total 50500 · Utilities 1,264.19 14,043.44 26,500.00 -12,456.56 52.99% Total 50500 · Utilities 1,365.43 13,905.61 20,500.00	-6,594.39 67.83%
50600 · Casualty and Liability Insuranc 50600 · Casualty and Liability Insuranc	
50608-1 · Gen Liab Insurance 0.00 1,836.00 4,000.00 -2,164.00 45.9% 50608-1 · Gen Liab Insurance 0.00 7,473.53 4,000.00	3,473.53 186.84%
50608-2 · Prof. Liability Insurance 0.00 4,596.53 3,500.00 1,096.53 131.33% 50608-2 · Prof. Liability Insurance 0.00 2,196.67 3,500.00	-1,303.33 62.76%
50608-3 · Automobile Insurance 0.00 3,256.00 4,500.00 -1,244.00 72.36% 50608-3 · Automobile Insurance 0.00 0.00 4,500.00	-4,500.00 0.0%
Total 50600 · Casualty and Liability Insuranc 0.00 9,688.53 12,000.00 -2,311.47 80.74% Total 50600 · Casualty and Liability Insuranc 0.00 9,670.20 12,000.00	-2,329.80 80.59%
50900 · Miscellaneous Expenses 50900 · Miscellaneous Expenses	
50901 · Memberships/Dues/Subcriptions 195.00 6,473.79 20,000.00 -13,526.21 32.37% 50901 · Memberships/Dues/Subcriptions 0.00 12,255.95 15,000.00	-2,744.05 81.71%
50902 · Travel Expenses 0.00 6,000.00 30,000.00 -24,000.00 20.0% 50902 · Travel Expenses 1,362.48 21,041.23 30,000.00	-8,958.77 70.14%
50906 · Finance Charges/Penalties 22,584.12 109,431.54 20,000.00 89,431.54 547.16% 50906 · Finance Charges/Penalties 0.00 38,822.60 5,000.00	33,822.60 776.45%

Yuma County Intergovernmental Public Transportation Auth. Executive Board P&L March 2021

4:26 PM Yuma County Intergovernmental Public Transportation Auth. 04/19/2021 Executive Board P&L

Accrual Basis March 2020

4:29 PM

04/19/2021

	Mar 21	Jul '20 - Mar 21	YTD Budget	\$ Over Budget	% of Budget	
50999-1 · License and Permits	0.00	203.00	300.00	-97.00	67.67%	50999-1 · License and Permits
50999-2 · Training/Education	0.00	-1,386.00	71,797.00	-73,183.00	-1.93%	50999-2 · Training/Education
50999-3 · Other Misc Expense	12.60	2,668.18	8,000.00	-5,331.82	33.35%	50999-3 · Other Misc Expense
50999-5 · Telephone/Internet	660.63	6,061.80	10,000.00	-3,938.20	60.62%	50999-5 · Telephone/Internet
Total 50900 · Miscellaneous Expenses	23,452.35	129,452.31	160,097.00	-30,644.69	80.86%	Total 50900 · Miscellaneous Exper
51200 · Leases and Rentals						51200 · Leases and Rentals
51212-1 · Building Lease	0.00	39,000.00	50,400.00	-11,400.00	77.38%	51212-1 · Building Lease
Total 51200 · Leases and Rentals	0.00	39,000.00	50,400.00	-11,400.00	77.38%	Total 51200 · Leases and Rentals
51600 · Capital Outlay						51600 · Capital Outlay
51600-3 · Buildings/Mutli Modal Center	0.00	55,049.25	2,896,632.00	-2,841,582.75	1.9%	51600-3 · Buildings/Mutli Modal Ce
51600-4 · Land	0.00	363,879.47				51600-4 · Land
51600-5 · Automobiles	0.00	239,194.00				51600-5 · Automobiles
51600-6 · Furniture and Equipment	0.00	265,115.82	677,652.00	-412,536.18	39.12%	51600-6 · Furniture and Equipment
Total 51600 · Capital Outlay	0.00	923,238.54	3,574,284.00	-2,651,045.46	25.83%	Total 51600 · Capital Outlay
Total Expense	117,791.00	4,309,265.15	9,412,175.00	-5,102,909.85	45.78%	Total Expense
Net Ordinary Income	-65,408.75	-12,836.07	7,173,579.00	-7,186,415.07	-0.18%	Net Ordinary Income
Net Income	-65,408.75	-12,836.07	7,173,579.00	-7,186,415.07	-0.18%	Net Income

$ \begin{array}{c ccccccccccccccccccccccccccccccccccc$						
900.00 3,180.00 75,044.00 -71,864.00 4.24% 3.95 13,579.23 0.00 13,579.23 100.0% 684.84 6,299.61 8,000.00 -1,700.39 78.75% 1ses 2,951.27 95,306.62 133,344.00 -38,037.38 71.47% 4,200.00 37,800.00 50,400.00 -12,600.00 75.0% 4,200.00 37,800.00 50,400.00 -12,600.00 75.0% 4,200.00 37,800.00 50,400.00 -12,600.00 75.0% 9.00 10,000.00 -2,933,711.00 -2,933,711.00 0.0% 0.00 10,000.00 -49,345.60 69,77% 10,788.90 104,706.00 646,850.00 -542,144.00 16,19% 10,788.90 228,584.40 3,743,785.00 -35,15,200.60 611% 387,537.60 3,541,643.20 9,109,740.00 -568,096.80 38.88% 143,814.15 -191,446.31 0.00 -191,446.31 100.0%		Mar 20	Jul '19 - Mar 20	YTD Budget	\$ Over Budget	% of Budget
3.95 13,579.23 0.00 13,579.23 100.0% 684.84 6,299.61 8,000.00 -1,700.39 78.75% ises 2,951.27 95,306.62 133,344.00 -38,037.38 71.47% 4,200.00 37,800.00 50,400.00 -12,600.00 75.0% 4,200.00 37,800.00 50,400.00 -12,600.00 75.0% 4,200.00 37,800.00 50,400.00 -12,600.00 75.0% 4,200.00 37,800.00 50,400.00 -12,600.00 75.0% 0.00 10,000.00 -2,933,711.00 -2,933,711.00 0.0% 0.00 10,000.00 -49,345.60 69.77% 10,788.90 104,706.00 646,850.00 -542,144.00 16.19% 10,788.90 228,584.40 3,743,785.00 -35,15,200.60 6.11% 387,537.60 3,541,643.20 9,109,740.00 -5,680,96.80 38.88% 143,814.15 -191,446.31 0.00 -191,446.31 100.0%		0.00	128.00	300.00	-172.00	42.67%
684.84 6,299.61 8,000.00 -1,700.39 78.75% ases 2,951.27 95,306.62 133,344.00 -38,037.38 71.47% 4,200.00 37,800.00 50,400.00 -12,600.00 75.0% 4,200.00 37,800.00 50,400.00 -12,600.00 75.0% anter 0.00 0.00 2,933,711.00 -2,933,711.00 0.0% 0.00 10,000.00 -0.00 163,224.00 -49,345.60 69.77% t 10,788.90 104,706.00 646,850.00 -542,144.00 16.19% 10,788.90 228,584.40 3,743,785.00 -3,515,200.60 6.11% 387,537.60 3,541,643.20 9,109,740.00 -5,68,096.80 38.88% 143,814.15 -191,446.31 0.00 -191,446.31 100.0%		900.00	3,180.00	75,044.00	-71,864.00	4.24%
Asses 2,951.27 95,306.62 133,344.00 -38,037.38 71.47% 4,200.00 37,800.00 50,400.00 -12,600.00 75.0% 4,200.00 37,800.00 50,400.00 -12,600.00 75.0% 4,200.00 37,800.00 50,400.00 -12,600.00 75.0% 4,200.00 37,800.00 50,400.00 -12,600.00 75.0% 4,200.00 37,800.00 50,400.00 -12,600.00 75.0% 4,200.00 37,800.00 50,400.00 -12,600.00 75.0% 9,00 10,000.00 -2,933,711.00 -2,933,711.00 0.0% 0.00 113,878.40 163,224.00 -49,345.60 69,77% 10,788.90 104,706.00 646,850.00 -542,144.00 16.19% 10,788.90 228,584.40 3,743,785.00 -3,515,200.60 6.11% 387,537.60 3,541,643.20 9,109,740.00 -5,68,096.80 38.88% 143,814.15 -191,446.31 0.00 -191,446.31 100.0%		3.95	13,579.23	0.00	13,579.23	100.0%
4,200.00 37,800.00 50,400.00 -12,600.00 75.0% 4,200.00 37,800.00 50,400.00 -12,600.00 75.0% 4,200.00 37,800.00 50,400.00 -12,600.00 75.0% enter 0.00 0.00 2,933,711.00 -2,933,711.00 0.0% 0.00 113,878.40 163,224.00 -49,345.60 69.77% 10,788.90 104,706.00 646,850.00 -542,144.00 16.19% 10,788.90 228,584.40 3,743,785.00 -3,515,200.60 6.11% 387,537.60 3,541,643.20 9,109,740.00 -5,680,96.80 38.88% 143,814.15 -191,446.31 0.00 -191,446.31 100.0%		684.84	6,299.61	8,000.00	-1,700.39	78.75%
4,200.00 37,800.00 50,400.00 -12,600.00 75.0% enter 0.00 0.00 2,933,711.00 -2,933,711.00 0.0% 0.00 10,000.00 -49,345.60 69.77% t 10,788.90 104,706.00 646,850.00 -542,144.00 16.19% 10,788.90 228,584.40 3,743,785.00 -3,515,200.60 6.11% 387,537.60 3,541,643.20 9,109,740.00 -5,680,96.80 38.88% 143,814.15 -191,446.31 0.00 -191,446.31 100.0%	ises	2,951.27	95,306.62	133,344.00	-38,037.38	71.47%
4,200.00 37,800.00 50,400.00 -12,600.00 75.0% enter 0.00 0.00 2,933,711.00 -2,933,711.00 0.0% 0.00 10,000.00 -49,345.60 69.77% t 10,788.90 104,706.00 646,850.00 -542,144.00 16.19% 10,788.90 228,584.40 3,743,785.00 -3,515,200.60 6.11% 387,537.60 3,541,643.20 9,109,740.00 -5,680,96.80 38.88% 143,814.15 -191,446.31 0.00 -191,446.31 100.0%						
Onter 0.00 0.00 2,933,711.00 -2,933,711.00 0.0% 0.00 10,000.00 - -49,345.60 69.77% 0.00 113,878.40 163,224.00 -49,345.60 69.77% 10,788.90 104,706.00 646,850.00 -542,144.00 16.19% 10,788.90 228,584.40 3,743,785.00 -3,515,200.60 6.11% 387,537.60 3,541,643.20 9,109,740.00 -5,568,096.80 38.88% 143,814.15 -191,446.31 0.00 -191,446.31 100.0%		4,200.00	37,800.00	50,400.00	-12,600.00	75.0%
0.00 10,000.00 0.00 113,878.40 163,224.00 -49,345.60 69.77% 10,788.90 104,706.00 646,850.00 -542,144.00 16.19% 10,788.90 228,584.40 3,743,785.00 -3,515,200.60 6.11% 387,537.60 3,541,643.20 9,109,740.00 -5,568,096.80 38.88% 143,814.15 -191,446.31 0.00 -191,446.31 100.0%		4,200.00	37,800.00	50,400.00	-12,600.00	75.0%
0.00 10,000.00 0.00 113,878.40 163,224.00 -49,345.60 69.77% 10,788.90 104,706.00 646,850.00 -542,144.00 16.19% 10,788.90 228,584.40 3,743,785.00 -3,515,200.60 6.11% 387,537.60 3,541,643.20 9,109,740.00 -5,568,096.80 38.88% 143,814.15 -191,446.31 0.00 -191,446.31 100.0%						
0.00 113,878.40 163,224.00 -49,345.60 69.77% 10,788.90 104,706.00 646,850.00 -542,144.00 16.19% 10,788.90 228,584.40 3,743,785.00 -3,515,200.60 6.11% 387,537.60 3,541,643.20 9,109,740.00 -5,568,096.80 38.88% 143,814.15 -191,446.31 0.00 -191,446.31 100.0%	enter	0.00	0.00	2,933,711.00	-2,933,711.00	0.0%
10,788.90 104,706.00 646,850.00 -542,144.00 16.19% 10,788.90 228,584.40 3,743,785.00 -3,515,200.60 6.11% 387,537.60 3,541,643.20 9,109,740.00 -5,568,096.80 38.88% 143,814.15 -191,446.31 0.00 -191,446.31 100.0%		0.00	10,000.00			
10,788.90 228,584.40 3,743,785.00 -3,515,200.60 6.11% 387,537.60 3,541,643.20 9,109,740.00 -5,568,096.80 38.88% 143,814.15 -191,446.31 0.00 -191,446.31 100.0%		0.00	113,878.40	163,224.00	-49,345.60	69.77%
387,537.60 3,541,643.20 9,109,740.00 -5,568,096.80 38.88% 143,814.15 -191,446.31 0.00 -191,446.31 100.0%	t	10,788.90	104,706.00	646,850.00	-542,144.00	16.19%
143,814.15 -191,446.31 0.00 -191,446.31 100.0%		10,788.90	228,584.40	3,743,785.00	-3,515,200.60	6.11%
		387,537.60	3,541,643.20	9,109,740.00	-5,568,096.80	38.88%
143,814.15 -191,446.31 0.00 -191,446.31 100.0%		143,814.15	-191,446.31	0.00	-191,446.31	100.0%
		143,814.15	-191,446.31	0.00	-191,446.31	100.0%



Yuma County Intergovernmental Public Transportation Authority

2715 East 14th Street, Yuma, AZ 85365-1900, Telephone: 928-539-7076 Fax: 928-783-0309, email: <u>info@ycipta.az.gov</u>, Web: <u>www.ycipta.az.gov</u>

Summary Financial Report for March and April 2021

This report is a summary for the period March and April 2021. The attached monthly profit and loss statements are unaudited figures.

Reconciled account balances for YCIPTA checking accounts held at 1st Bank Yuma for the following months are as follows:

<u>April 2021</u>

Greyhound	\$2,879.84
General	\$288,997.10
Payroll	\$30,658.13
Fare Revenue	\$241.93

April 2021

YC Treasure	er	\$91,145.42

Greyhound sales by Month

March 2021	\$3,230.00
April 2021	\$6,168.66

Fare Revenue by Month

March 2021	
YCAT	\$0.00
On Call	\$0.00
April 2021	
YCAT	\$0.00
On Call	\$0.00

Accounts payable as of March 31, 2021 was \$321,458.69 Accounts receivable as of March 31, 2021 was \$436,904.27

Yuma County Intergovernmental Public Transportation Authority Board Of Directors Dr. Michael Sabath – Chairman - Northern Arizona University, Jerry Cabrera – Vice Chairman - City of Somerton, Ralph Velez –Sec/Treasurer- City of San Luis, Philip Rodriguez – City of Yuma, Larry Killman – Town of Wellton, Brian Golding, Sr.-Quechan Tribe, Paul Soto – Cocopah Tribe, Susan Thorpe – Yuma County, Susan M. Zambrano - Arizona Western College

Yuma County Intergovernmental Public Transportation Auth. Executive Board P&L Ма

33.24

65.05

0.00

0.00

240.60

652.20

1,690.00

0.00

600.00

840.00

1,500.00

3,000.00

-359.40

-187.80

-1,500.00

-1,310.00

50204 · FUTA

50205 · Life Insurance

50207 · State Unemployment

50208 · Workers Compensation Ins

Yuma County Intergovernmental Public Transportation Auth. 4:26 PM Executive Board P&L 04/19/2021

32.06

61.30

0.00

0.00

22.42

542.10

2,755.00

0.00

500.00

768.00

3,000.00

2,500.00

-477.58

-225.90

-3,000.00

255.00

04/19/2021 asis

4:29 PM

Executive Duard Fal					04/19/2021	Executive Buard For					04/19/2021
March 2021				A	Accrual Basis	March 2020				Α	ccrual Basis
	Mar 21	Jul '20 - Mar 21	YTD Budget	\$ Over Budget	% of Budget		Mar 20	Jul '19 - Mar 20	YTD Budget	\$ Over Budget	% of Budget
Ordinary Income/Expense						Ordinary Income/Expense					
Income						Income					
40000 · Intergovernmental						40000 · Intergovernmental					
40700 · Miscellaneous Revenues						40700 · Miscellaneous Revenues					
40799-3 · Advertising Sales	0.00	0.00	16,000.00	-16,000.00	0.0%	40799-3 · Advertising Sales	189.00	189.00	16,000.00	-15,811.00	1.18%
40799-4 · Greyhound Commisions - YCIPTA	2,358.95	3,698.95	26,400.00	-22,701.05	14.01%	40799-4 · Greyhound Commisions - YCIPTA	6,860.85	12,631.41	26,400.00	-13,768.59	47.85%
40799-5 · Interest	17.28	720.29	1,200.00	-479.71	60.02%	40799-5 · Interest	40.01	2,937.72	1,200.00	1,737.72	244.81%
40799-6 · Miscellaneous Revenues	6.02	859.74	2,000.00	-1,140.26	42.99%	40799-6 · Miscellaneous Revenues	240.38	1,415.56	2,000.00	-584.44	70.78%
Total 40700 · Miscellaneous Revenues	2,382.25	5,278.98	45,600.00	-40,321.02	11.58%	Total 40700 · Miscellaneous Revenues	0.00	17,173.69	45,600.00	-28,426.31	37.66%
40900 · Local Funding						40900 · Local Funding					
40900-2 · Local Transit Dues	0.00	516,739.00	516,739.00	0.00	100.0%	40900-2 · Local Transit Dues	0.00	516,739.00	516,739.00	0.00	100.0%
40900-4 · Contributions Public Entities	50,000.00	434,252.84	702,757.00	-268,504.16	61.79%	40900-4 · Contributions Public Entities	1,250.00	477,301.86	557,628.00	-80,326.14	85.6%
Total 40900 · Local Funding	50,000.00	950,991.84	1,219,496.00	-268,504.16	77.98%	Total 40900 · Local Funding	1,250.00	994,040.86	1,074,367.00	-80,326.14	92.52%
41101 · State Grants						41101 · State Grants					
41101-1 · ADOT 5311	0.00	995,501.44	3,299,242.00	-2,303,740.56	30.17%	41101-1 · ADOT 5311	158,102.62	953,363.81	1,157,552.00	-204,188.19	82.36%
41101-2 · ADOT 5310	0.00	3,344.82	35,384.00	-32,039.18	9.45%	41101-2 · ADOT 5310	3,653.10	17,793.54	25,000.00	-7,206.46	71.17%
Total 41101 · State Grants	0.00	998,846.26	3,334,626.00	-2,335,779.74	29.95%	Total 41101 · State Grants	161,755.72	971,157.35	1,182,552.00	-211,394.65	82.12%
41300 · Federal Grant Revenue						41300 · Federal Grant Revenue					
41399-1 · FTA 5307	0.00	2,341,312.00	11,363,548.00	-9,022,236.00	20.6%	41399-1 · FTA 5307	253,174.00	870,252.00	6,046,633.00	-5,176,381.00	14.39%
41399-4 · STP Capital Grant	0.00	0.00	277,974.00	-277,974.00	0.0%	41399-4 · STP Capital Grant	84,832.00	173,247.00	301,240.00	-127,993.00	57.51%
Total 41300 · Federal Grant Revenue	0.00	2,341,312.00	11,641,522.00	-9,300,210.00	20.11%	Total 41300 · Federal Grant Revenue	338,006.00	1,043,499.00	6,347,873.00	-5,304,374.00	16.44%
Total 40000 · Intergovernmental	52,382.25	4,296,429.08	16,241,244.00	-11,944,814.92	26.45%	Total 40000 · Intergovernmental	501,011.72	3,025,870.90	8,650,392.00	-5,624,521.10	34.98%
41000 · Charges for Service						41000 · Charges for Service					
40100 · Fare Revenue						40100 · Fare Revenue					
40101 · YCAT Fares	0.00	0.00	341,810.00	-341,810.00	0.0%	40101 · YCAT Fares	30,200.03	323,232.45	455,748.00	-132,515.55	70.92%
40190 · On Call Fares	0.00	0.00	2,700.00	-2,700.00	0.0%	40190 · On Call Fares	140.00	1,093.54	3,600.00	-2,506.46	30.38%
Total 40100 · Fare Revenue	0.00	0.00	344,510.00	-344,510.00	0.0%	Total 40100 · Fare Revenue	30,340.03	324,325.99	459,348.00	-135,022.01	70.61%
Total 41000 · Charges for Service	0.00	0.00	344,510.00	-344,510.00	0.0%	Total 41000 · Charges for Service	30,340.03	324,325.99	459,348.00	-135,022.01	70.61%
Total Income	52,382.25	4,296,429.08	16,585,754.00	-12,289,324.92	25.9%	Total Income	531,351.75	3,350,196.89	9,109,740.00	-5,759,543.11	36.78%
Gross Profit	52,382.25	4,296,429.08	16,585,754.00	-12,289,324.92	25.9%	Gross Profit	531,351.75	3,350,196.89	9,109,740.00	-5,759,543.11	36.78%
Expense						Expense					
50100 · Salaries and Wages						50100 · Salaries and Wages					
50102 · Regular Salaries and Wage	22,700.94	199,952.16	380,780.00	-180,827.84	52.51%	50102 · Regular Salaries and Wage	25,395.20	245,169.13	368,376.00	-123,206.87	66.55%
50104 · Regular Salaries Paid Leave	2,766.82	63,221.16									
Total 50100 · Salaries and Wages	25,467.76	263,173.32	380,780.00	-117,606.68	69.11%	Total 50100 · Salaries and Wages	25,395.20	245,169.13	368,376.00	-123,206.87	66.55%
50200 · Fringe Benefits						50200 · Fringe Benefits					
50201 · FICA- SS & Medicare	1,933.44	21,263.95	32,024.00	-10,760.05	66.4%	50201 · FICA- SS & Medicare	1,942.74	19,647.60	75,591.00	-55,943.40	25.99%
50202 · ASRS	3,112.14	32,492.77	46,531.00	-14,038.23	69.83%	50202 · ASRS	6,216.03	31,335.96	44,610.00	-13,274.04	70.24%
50203 · Health Insurance	4,179.30	40,886.50	59,640.00	-18,753.50	68.56%	50203 · Health Insurance	3,535.87	29,074.97	44,988.00	-15,913.03	64.63%

50204 · FUTA

50205 · Life Insurance

50207 · State Unemployment

50208 · Workers Compensation Ins

40.1%

77.64%

0.0%

56.33%

4.48%

70.59%

110.2%

0.0%

Yuma County Intergovernmental Public Transportation Auth. Executive Board P&L March 2021

4:26 PM Yuma County Intergovernmental Public Transportation Auth. 04/19/2021 Executive Board P&L

Accrual Basis March 2020

04/19/2021

4:29 PM

	Mar 21	Jul '20 - Mar 21	YTD Budget	\$ Over Budget	% of Budget		Mar 20	Jul '19 - Mar 20	YTD Budget	\$ Over Budget	% of Budget
Total 50200 · Fringe Benefits	9,323.17	97,226.02	144,135.00	-46,908.98	67.46%	Total 50200 · Fringe Benefits	11,788.00	83,378.05	171,957.00	-88,578.95	48.49%
50300 · Services						50300 · Services					
50301-1 · ADA Paratransit	0.00	62,904.74	145,836.00	-82,931.26	43.13%	50301-1 · ADA Paratransit	12,194.46	87,822.25	129,324.00	-41,501.75	67.91%
50301-2 · Accounting & Audit	0.00	16,872.50	38,000.00	-21,127.50	44.4%	50301-2 · Accounting & Audit	0.00	0.00	38,000.00	-38,000.00	0.0%
50301-3 · Vanpool Subsidy	9,900.00	91,970.72	126,000.00	-34,029.28	72.99%	50301-3 · Vanpool Subsidy	10,500.00	83,400.00	126,000.00	-42,600.00	66.19%
50302 · Advertising	3,230.33	34,697.92	80,000.00	-45,302.08	43.37%	50302 · Advertising	6,694.04	39,905.40	80,000.00	-40,094.60	49.88%
50303-1 · Legal Services	1,000.00	11,297.50	36,000.00	-24,702.50	31.38%	50303-1 · Legal Services	1,525.00	16,363.50	25,800.00	-9,436.50	63.42%
50303-2 · Cash Handel/Payroll Processing	154.56	1,670.40	24,000.00	-22,329.60	6.96%	50303-2 · Cash Handel/Payroll Processing	2,429.55	11,482.02	15,000.00	-3,517.98	76.55%
50303-3 · IT Support/Web Development	2,070.00	19,135.00	36,000.00	-16,865.00	53.15%	50303-3 · IT Support/Web Development	2,070.00	39,650.80	20,800.00	18,850.80	190.63%
50304 · Temporary Help	0.00	0.00	3,000.00	-3,000.00	0.0%	50304 · Temporary Help	0.00	2,441.12	3,000.00	-558.88	81.37%
50305-0 · Bus Contractor	0.00	2,143,329.38	3,307,396.00	-1,164,066.62	64.8%	50305-0 · Bus Contractor	265,014.48	2,103,712.52	3,209,107.00	-1,105,394.48	65.55%
50305-1 · Contract Costs	2,083.33	84,858.14	100,000.00	-15,141.86	84.86%	50305-1 · Contract Costs	2,083.33	21,144.76	100,000.00	-78,855.24	21.15%
50305-2 · Equipment Maintenance	0.00	9,062.48	20,000.00	-10,937.52	45.31%	50305-2 · Equipment Maintenance	0.00	2,168.03	20,000.00	-17,831.97	10.84%
50305-3 · Office Equip Repair	0.00	4,246.34	3,000.00	1,246.34	141.55%	50305-3 · Office Equip Repair	0.00	844.87	3,000.00	-2,155.13	28.16%
50305-4 · Vehicle Repair & Maintance	0.00	36,245.46	231,747.00	-195,501.54	15.64%	50305-4 · Vehicle Repair & Maintance	0.00	54,528.33	231,747.00	-177,218.67	23.53%
50305-5 · Building Repairs & Maintance	0.00	4,429.03	12,000.00	-7,570.97	36.91%	50305-5 · Building Repairs & Maintance	3,575.67	13,466.58	12,000.00	1,466.58	112.22%
50305-6 · Communications/Radio Service	0.00	21,522.02	130,000.00	-108,477.98	16.56%	50305-6 · Communications/Radio Service	8.32	8,856.71	20,000.00	-11,143.29	44.28%
50305-7 · Grounds Keeping/Pest Control	0.00	444.60	1,500.00	-1,055.40	29.64%	50305-7 · Grounds Keeping/Pest Control	0.00	717.60	1,500.00	-782.40	47.84%
50305-8 · Software Updates/Maintenance	0.00	7,157.08	55,000.00	-47,842.92	13.01%	50305-8 · Software Updates/Maintenance	0.00	5,367.30	55,000.00	-49,632.70	9.76%
50306-1 · Bus Cleaning Services	11,221.00	87,191.00	72,000.00	15,191.00	121.1%	50306-1 · Bus Cleaning Services	0.00	0.00	0.00	0.00	0.0%
50307 · Security Services	0.00	275.00	1,000.00	-725.00	27.5%	50307 · Security Services	275.00	385.00	500.00	-115.00	77.0%
Total 50300 · Services	29,659.22	2,637,309.31	4,422,479.00	-1,785,169.69	59.63%	Total 50300 · Services	306,369.85	2,492,256.79	4,090,778.00	-1,598,521.21	60.92%
50400 · Materials and Supplies						50400 · Materials and Supplies					
50401 · Fuel, Oil, Lubricants	27,399.57	176,750.00	460,000.00	-283,250.00	38.42%	50401 · Fuel, Oil, Lubricants	24,215.97	304,537.22	458,700.00	-154,162.78	66.39%
50499-1 · Office Supplies	0.00	2,688.06	20,000.00	-17,311.94	13.44%	50499-1 · Office Supplies	174.64	8,058.94	3,000.00	5,058.94	268.63%
50499-2 · Postage	155.33	912.35	1,500.00	-587.65	60.82%	50499-2 · Postage	84.04	911.63	1,500.00	-588.37	60.78%
50499-3 · Printing	1,069.41	3,864.63	30,000.00	-26,135.37	12.88%	50499-3 · Printing	161.38	18,643.17	20,000.00	-1,356.83	93.22%
50499-4 · Misc Materials & Supplies	0.00	11,918.64	130,000.00	-118,081.36	9.17%	50499-4 · Misc Materials & Supplies	42.92	3,421.44	35,400.00	-31,978.56	9.67%
Total 50400 · Materials and Supplies	28,624.31	196,133.68	641,500.00	-445,366.32	30.57%	Total 50400 · Materials and Supplies	24,678.95	335,572.40	518,600.00	-183,027.60	64.71%
50500 · Utilities						50500 · Utilities					
50501 · Electricty	858.89	10,286.98	20,000.00	-9,713.02	51.44%	50501 · Electricty	1,026.06	10,875.38	17,000.00	-6,124.62	63.97%
50502-1 · Refuse Disposal	250.23	2,270.27	4,000.00	-1,729.73	56.76%	50502-1 · Refuse Disposal	216.14	1,926.29	2,000.00	-73.71	96.32%
50502-2 · Water - Offices	155.07	1,486.19	2,500.00	-1,013.81	59.45%	50502-2 · Water - Offices	123.23	1,103.94	1,500.00	-396.06	73.6%
Total 50500 · Utilities	1,264.19	14,043.44	26,500.00	-12,456.56	52.99%	Total 50500 · Utilities	1,365.43	13,905.61	20,500.00	-6,594.39	67.83%
50600 · Casualty and Liability Insuranc					45.00/	50600 · Casualty and Liability Insuranc					
50608-1 · Gen Liab Insurance	0.00	1,836.00	4,000.00	-2,164.00	45.9%	50608-1 · Gen Liab Insurance	0.00	7,473.53	4,000.00	3,473.53	186.84%
50608-2 · Prof. Liability Insurance	0.00	4,596.53	3,500.00	1,096.53	131.33%	50608-2 · Prof. Liability Insurance	0.00	2,196.67	3,500.00	-1,303.33	62.76%
50608-3 · Automobile Insurance	0.00	3,256.00	4,500.00	-1,244.00	72.36%	50608-3 · Automobile Insurance	0.00	0.00	4,500.00	-4,500.00	0.0%
Total 50600 · Casualty and Liability Insuranc	0.00	9,688.53	12,000.00	-2,311.47	80.74%	Total 50600 · Casualty and Liability Insuranc	0.00	9,670.20	12,000.00	-2,329.80	80.59%
50900 · Miscellaneous Expenses	405.00	C 470 70	00 000 00	40 500 04	20.07%	50900 · Miscellaneous Expenses	0.00	40.055.05	45 000 00	0 744 05	04 740/
50901 · Memberships/Dues/Subcriptions	195.00 0.00	6,473.79 6,000.00	20,000.00	-13,526.21 -24,000.00	32.37% 20.0%	50901 · Memberships/Dues/Subcriptions 50902 · Travel Expenses	0.00 1,362.48	12,255.95 21,041.23	15,000.00 30,000.00	-2,744.05 -8,958.77	81.71% 70.14%
50902 · Travel Expenses 50906 · Finance Charges/Penalties	22,584.12	6,000.00	30,000.00 20,000.00	-24,000.00 89,431.54	20.0% 547.16%	50902 · Travel Expenses 50906 · Finance Charges/Penalties	1,362.48	21,041.23 38,822.60	30,000.00 5,000.00	-8,958.77 33,822.60	70.14%
SUSUO - Finance Charges/Fenances	22,304.12	109,431.54	20,000.00	09,431.54	047.10%	50500 - Finance Charges/Fenances	0.00	30,022.00	5,000.00	33,022.00	110.43%

Yuma County Intergovernmental Public Transportation Auth. Executive Board P&L March 2021

4:26 PM Yuma County Intergovernmental Public Transportation Auth. 04/19/2021 Executive Board P&L

Accrual Basis March 2020

4:29 PM

04/19/2021

	Mar 21	Jul '20 - Mar 21	YTD Budget	\$ Over Budget	% of Budget
50999-1 · License and Permits	0.00	203.00	300.00	-97.00	67.67%
50999-2 · Training/Education	0.00	-1,386.00	71,797.00	-73,183.00	-1.93%
50999-3 · Other Misc Expense	12.60	2,668.18	8,000.00	-5,331.82	33.35%
50999-5 · Telephone/Internet	660.63	6,061.80	10,000.00	-3,938.20	60.62%
Total 50900 · Miscellaneous Expenses	23,452.35	129,452.31	160,097.00	-30,644.69	80.86%
51200 · Leases and Rentals					
51212-1 · Building Lease	0.00	39,000.00	50,400.00	-11,400.00	77.38%
Total 51200 · Leases and Rentals	0.00	39,000.00	50,400.00	-11,400.00	77.38%
51600 · Capital Outlay					
51600-3 · Buildings/Mutli Modal Center	0.00	55,049.25	2,896,632.00	-2,841,582.75	1.9%
51600-4 · Land	0.00	363,879.47			
51600-5 · Automobiles	0.00	239,194.00			
51600-6 · Furniture and Equipment	0.00	265,115.82	677,652.00	-412,536.18	39.12%
Total 51600 · Capital Outlay	0.00	923,238.54	3,574,284.00	-2,651,045.46	25.83%
Total Expense	117,791.00	4,309,265.15	9,412,175.00	-5,102,909.85	45.78%
Net Ordinary Income	-65,408.75	-12,836.07	7,173,579.00	-7,186,415.07	-0.18%
Net Income	-65,408.75	-12,836.07	7,173,579.00	-7,186,415.07	-0.18%

	Mar 20	Jul '19 - Mar 20	YTD Budget	\$ Over Budget	% of Budget
	0.00	128.00	300.00	-172.00	42.67%
	900.00	3,180.00	75,044.00	-71,864.00	4.24%
	3.95	13,579.23	0.00	13,579.23	100.0%
	684.84	6,299.61	8,000.00	-1,700.39	78.75%
s	2,951.27	95,306.62	133,344.00	-38,037.38	71.47%
	4,200.00	37,800.00	50,400.00	-12,600.00	75.0%
	4,200.00	37,800.00	50,400.00	-12,600.00	75.0%
ər	0.00	0.00	2,933,711.00	-2,933,711.00	0.0%
	0.00	10,000.00			
	0.00	113,878.40	163,224.00	-49,345.60	69.77%
	10,788.90	104,706.00	646,850.00	-542,144.00	16.19%
	10,788.90	228,584.40	3,743,785.00	-3,515,200.60	6.11%
	387,537.60	3,541,643.20	9,109,740.00	-5,568,096.80	38.88%
	143,814.15	-191,446.31	0.00	-191,446.31	100.0%
	143,814.15	-191,446.31	0.00	-191,446.31	100.0%

Yuma County Intergovernmental Public Transportation Auth. **Executive Board P&L** April 2021

Yuma County Intergovernmental Public Transportation Auth. 6:34 PM **Executive Board P&L** 05/18/2021 April 2020 Accrual Basis

5:03 PM 05/19/2021

Accrual Basis

•	Ama 04	h.l. 100 Ame 04	VTD Dudget	¢ Over Dudget	0/ of Dudget
Ordinary Income/Expense	Apr 21	Jul '20 - Apr 21	YTD Budget	\$ Over Budget	% of Budget
Income					
40000 · Intergovernmental					
40700 · Miscellaneous Revenues					
40799-3 · Advertising Sales	0.00	0.00	16,000.00	-16,000.00	0.0%
40799-4 · Greyhound Commisions - YCIPTA	-1,347.92	2,351.03	26,400.00	-24,048.97	8.91%
40799-5 · Interest	0.00	720.29	1.200.00	-479.71	60.02%
40799-6 · Miscellaneous Revenues	145.98	990.72	2,000.00	-1,009.28	49.54%
40700 · Miscellaneous Revenues - Other	0.00	15.00			
Total 40700 · Miscellaneous Revenues	-1,201.94	4,077.04	45,600.00	-41,522.96	8.94%
40900 · Local Funding					
40900-2 · Local Transit Dues	0.00	516,739.00	516,739.00	0.00	100.0%
40900-4 · Contributions Public Entities	0.00	445,485.05	702,757.00	-257,271.95	63.39%
Total 40900 · Local Funding	0.00	962,224.05	1,219,496.00	-257,271.95	78.9%
41101 · State Grants					
41101-1 · ADOT 5311	0.00	995,501.44	3,299,242.00	-2,303,740.56	30.17%
41101-2 · ADOT 5310	0.00	6,989.72	35,384.00	-28,394.28	19.75%
Total 41101 · State Grants	0.00	1,002,491.16	3,334,626.00	-2,332,134.84	30.06%
41300 · Federal Grant Revenue					
41399-1 · FTA 5307	0.00	2,751,327.00	11,363,548.00	-8,612,221.00	24.21%
41399-4 · STP Capital Grant	0.00	0.00	277,974.00	-277,974.00	0.0%
Total 41300 · Federal Grant Revenue	0.00	2,751,327.00	11,641,522.00	-8,890,195.00	23.63%
Total 40000 · Intergovernmental	-1,201.94	4,720,119.25	16,241,244.00	-11,521,124.75	29.06%
41000 · Charges for Service					
40100 · Fare Revenue					
40101 · YCAT Fares	0.00	0.00	341,810.00	-341,810.00	0.0%
40190 · On Call Fares	0.00	0.00	2,700.00	-2,700.00	0.0%
Total 40100 · Fare Revenue	0.00	0.00	344,510.00	-344,510.00	0.0%
Total 41000 · Charges for Service	0.00	0.00	344,510.00	-344,510.00	0.0%
Total Income	-1,201.94	4,720,119.25	16,585,754.00	-11,865,634.75	28.46%
Gross Profit	-1,201.94	4,720,119.25	16,585,754.00	-11,865,634.75	28.46%
Expense					
50100 · Salaries and Wages					
50102 · Regular Salaries and Wage	21,468.58	221,420.74	380,780.00	-159,359.26	58.15%
50104 · Regular Salaries Paid Leave	3,999.18	67,220.34			
Total 50100 · Salaries and Wages	25,467.76	288,641.08	380,780.00	-92,138.92	75.8%
50200 · Fringe Benefits					

-						
	Apr 20	Jul '19 - Apr 20	YTD Budget	\$ Over Budget	% of Budget	
linary Income/Expense						
ome						
00 · Intergovernmental						
00 · Miscellaneous Revenues						
99-3 · Advertising Sales	0.00	189.00	16,000.00	-15,811.00	1.18%	
99-4 · Greyhound Commisions - YCIPTA	-5,808.76	6,822.65	26,400.00	-19,577.35	25.84%	
99-5 · Interest	204.16	3,141.88	1,200.00	1,941.88	261.82%	
99-6 · Miscellaneous Revenues	779.58	2,195.14	2,000.00	195.14	109.76%	
00 · Miscellaneous Revenues - Other	0.00	0.00				
al 40700 · Miscellaneous Revenues	-4,825.02	12,348.67	45,600.00	-33,251.33	27.08%	
00 · Local Funding						
00-2 · Local Transit Dues	0.00	516,739.00	516,739.00	0.00	100.0%	
00-4 · Contributions Public Entities	52,491.75	529,793.61	557,628.00	-27,834.39	95.01%	
al 40900 · Local Funding	52,491.75	1,046,532.61	1,074,367.00	-27,834.39	97.41%	
01 · State Grants						
01-1 · ADOT 5311	280,866.81	1,234,230.62	1,157,552.00	76,678.62	106.62%	
01-2 · ADOT 5310	0.00	17,793.54	25,000.00	-7,206.46	71.17%	
al 41101 · State Grants	280,866.81	1,252,024.16	1,182,552.00	69,472.16	105.88%	
00 · Federal Grant Revenue						
99-1 · FTA 5307	0.00	870,252.00	6,046,633.00	-5,176,381.00	14.39%	
99-4 · STP Capital Grant	0.00	173,247.00	301,240.00	-127,993.00	57.51%	
al 41300 · Federal Grant Revenue	0.00	1,043,499.00	6,347,873.00	-5,304,374.00	16.44%	
al 40000 · Intergovernmental	328,533.54	3,354,404.44	8,650,392.00	-5,295,987.56	38.78%	
00 · Charges for Service						
00 · Fare Revenue						
01 · YCAT Fares	1,861.44	325,093.89	455,748.00	-130,654.11	71.33%	
90 · On Call Fares	0.00	1,093.54	3,600.00	-2,506.46	30.38%	
al 40100 · Fare Revenue	1,861.44	326,187.43	459,348.00	-133,160.57	71.01%	
al 41000 · Charges for Service	1,861.44	326,187.43	459,348.00	-133,160.57	71.01%	
al Income	330,394.98	3,680,591.87	9,109,740.00	-5,429,148.13	40.4%	
ess Profit	330,394.98	3,680,591.87	9,109,740.00	-5,429,148.13	40.4%	
bense						
00 · Salaries and Wages						
02 · Regular Salaries and Wage			368,376.00	-98,315.78	73.31%	
04 Degular Salarias Daid Lagua	24,891.09	270,060.22	300,370.00	-30,313.70	1010170	
04 · Regular Salaries Paid Leave	24,891.09 1,671.29	270,060.22 1,671.29	308,370.00	-90,010.70	1010170	
al 50100 · Salaries and Wages	,	· ·	368,376.00	-96,644.49	73.77%	

	Apr 21	Jul '20 - Apr 21	YTD Budget	\$ Over Budget	% of Budget		Apr 20	Jul '19 - Apr 20	YTD Budget	\$ Over Budget	% of Budget
50201 · FICA- SS & Medicare	1,933.44	23,197.39	32,024.00	-8,826.61	72.44%	50201 · FICA- SS & Medicare	2,032.03	21,679.63	75,591.00	-53,911.37	28.68%
50202 · ASRS	3,112.14	35,604.91	46,531.00	-10,926.09	76.52%	50202 · ASRS	3,216.69	34,552.65	44,610.00	-10,057.35	77.46%
50203 · Health Insurance	4,179.30	45,065.80	59,640.00	-14,574.20	75.56%	50203 · Health Insurance	3,593.34	32,668.31	44,988.00	-12,319.69	72.62%
50204 · FUTA	11.38	251.98	600.00	-348.02	42.0%	50204 · FUTA	10.23	32.65	500.00	-467.35	6.53%
50205 · Life Insurance	65.05	717.25	840.00	-122.75	85.39%	50205 · Life Insurance	65.05	607.15	768.00	-160.85	79.06%
50207 · State Unemployment	0.00	0.00	1,500.00	-1,500.00	0.0%	50207 · State Unemployment	0.00	0.00	3,000.00	-3,000.00	0.0%
50208 · Workers Compensation Ins	0.00	1,690.00	3,000.00	-1,310.00	56.33%	50208 · Workers Compensation Ins	0.00	2,755.00	2,500.00	255.00	110.2%
Total 50200 · Fringe Benefits	9,301.31	106,527.33	144,135.00	-37,607.67	73.91%	Total 50200 · Fringe Benefits	8,917.34	92,295.39	171,957.00	-79,661.61	53.67%
50300 · Services						50300 · Services					
50301-1 · ADA Paratransit	0.00	71,730.37	145,836.00	-74,105.63	49.19%	50301-1 · ADA Paratransit	16,201.68	104,023.93	129,324.00	-25,300.07	80.44%
50301-2 · Accounting & Audit	0.00	16,872.50	38,000.00	-21,127.50	44.4%	50301-2 · Accounting & Audit	0.00	0.00	38,000.00	-38,000.00	0.0%
50301-3 · Vanpool Subsidy	9,900.00	101,870.72	126,000.00	-24,129.28	80.85%	50301-3 · Vanpool Subsidy	10,383.87	93,783.87	126,000.00	-32,216.13	74.43%
50302 · Advertising	3,147.90	37,845.82	80,000.00	-42,154.18	47.31%	50302 · Advertising	3,703.91	43,609.31	80,000.00	-36,390.69	54.51%
50303-1 · Legal Services	1,000.00	12,297.50	36,000.00	-23,702.50	34.16%	50303-1 · Legal Services	960.00	17,323.50	25,800.00	-8,476.50	67.15%
50303-2 · Cash Handel/Payroll Processing	154.56	1,824.96	24,000.00	-22,175.04	7.6%	50303-2 · Cash Handel/Payroll Processing	250.90	11,732.92	15,000.00	-3,267.08	78.22%
50303-3 · IT Support/Web Development	2,095.00	21,230.00	36,000.00	-14,770.00	58.97%	50303-3 · IT Support/Web Development	3,822.76	43,473.56	20,800.00	22,673.56	209.01%
50304 · Temporary Help	0.00	0.00	3,000.00	-3,000.00	0.0%	50304 · Temporary Help	0.00	2,441.12	3,000.00	-558.88	81.37%
50305-0 · Bus Contractor	0.00	2,408,346.02	3,307,396.00	-899,049.98	72.82%	50305-0 · Bus Contractor	502,640.07	2,606,352.59	3,209,107.00	-602,754.41	81.22%
50305-1 · Contract Costs	2,083.33	86,941.47	100,000.00	-13,058.53	86.94%	50305-1 · Contract Costs	7,310.00	28,454.76	100,000.00	-71,545.24	28.46%
50305-2 · Equipment Maintenance	0.00	9,062.48	20,000.00	-10,937.52	45.31%	50305-2 · Equipment Maintenance	867.30	3,035.33	20,000.00	-16,964.67	15.18%
50305-3 · Office Equip Repair	0.00	4,246.34	3,000.00	1,246.34	141.55%	50305-3 · Office Equip Repair	0.00	844.87	3,000.00	-2,155.13	28.16%
50305-4 · Vehicle Repair & Maintance	0.00	36,245.46	231,747.00	-195,501.54	15.64%	50305-4 · Vehicle Repair & Maintance	0.00	54,528.33	231,747.00	-177,218.67	23.53%
50305-5 · Building Repairs & Maintance	806.50	5,040.62	12,000.00	-6,959.38	42.01%	50305-5 · Building Repairs & Maintance	3,392.46	16,859.04	12,000.00	4,859.04	140.49%
50305-6 · Communications/Radio Service	0.00	21,522.02	130,000.00	-108,477.98	16.56%	50305-6 · Communications/Radio Service	0.00	8,856.71	20,000.00	-11,143.29	44.28%
50305-7 · Grounds Keeping/Pest Control	0.00	639.51	1,500.00	-860.49	42.63%	50305-7 · Grounds Keeping/Pest Control	0.00	717.60	1,500.00	-782.40	47.84%
50305-8 · Software Updates/Maintenance	1,259.20	8,416.28	55,000.00	-46,583.72	15.3%	50305-8 · Software Updates/Maintenance	27,816.53	33,183.83	55,000.00	-21,816.17	60.33%
50306-1 · Bus Cleaning Services	10,648.00	97,839.00	72,000.00	25,839.00	135.89%	50306-1 · Bus Cleaning Services	0.00	0.00	0.00	0.00	0.0%
50307 · Security Services	293.33	568.33	1,000.00	-431.67	56.83%	50307 · Security Services	0.00	385.00	500.00	-115.00	77.0%
Total 50300 · Services	31,387.82	2,942,539.40	4,422,479.00	-1,479,939.60	66.54%	Total 50300 · Services	577,349.48	3,069,606.27	4,090,778.00	-1,021,171.73	75.04%
50400 · Materials and Supplies						50400 · Materials and Supplies					
50401 · Fuel, Oil, Lubricants	34,583.68	210,628.61	460,000.00	-249,371.39	45.79%	50401 · Fuel, Oil, Lubricants	10,353.53	314,890.75	458,700.00	-143,809.25	68.65%
50499-1 · Office Supplies	0.00	3,047.32	20,000.00	-16,952.68	15.24%	50499-1 · Office Supplies	812.07	8,871.01	3,000.00	5,871.01	295.7%
50499-2 · Postage	39.59	951.94	1,500.00	-548.06	63.46%	50499-2 · Postage	119.13	1,030.76	1,500.00	-469.24	68.72%
50499-3 · Printing	123.68	3,988.31	30,000.00	-26,011.69	13.29%	50499-3 · Printing	68.35	18,711.52	20,000.00	-1,288.48	93.56%
50499-4 · Misc Materials & Supplies	0.00	11,918.64	130,000.00	-118,081.36	9.17%	50499-4 · Misc Materials & Supplies	7,507.96	10,929.40	35,400.00	-24,470.60	30.87%
Total 50400 · Materials and Supplies	34,746.95	230,534.82	641,500.00	-410,965.18	35.94%	Total 50400 · Materials and Supplies	18,861.04	354,433.44	518,600.00	-164,166.56	68.34%
50500 · Utilities						50500 · Utilities					
50501 · Electricty	948.73	11,235.71	20,000.00	-8,764.29	56.18%	50501 · Electricty	1,047.79	11,923.17	17,000.00	-5,076.83	70.14%
50502-1 · Refuse Disposal	301.84	2,572.11	4,000.00	-1,427.89	64.3%	50502-1 · Refuse Disposal	213.28	2,139.57	2,000.00	139.57	106.98%
50502-2 · Water - Offices	157.51	1,643.70	2,500.00	-856.30	65.75%	50502-2 · Water - Offices	150.17	1,254.11	1,500.00	-245.89	83.61%

	Apr 21	Jul '20 - Apr 21	YTD Budget	\$ Over Budget	% of Budget		Apr 20	Jul '19 - Apr 20	YTD Budget	\$ Over Budget	% of Budget
Total 50500 · Utilities	1,408.08	15,451.52	26,500.00	-11,048.48	58.31%	Total 50500 · Utilities	1,411.24	15,316.85	20,500.00	-5,183.15	74.72%
50600 · Casualty and Liability Insuranc						50600 · Casualty and Liability Insuranc					
50608-1 · Gen Liab Insurance	0.00	1,836.00	4,000.00	-2,164.00	45.9%	50608-1 · Gen Liab Insurance	0.00	7,473.53	4,000.00	3,473.53	186.84%
50608-2 · Prof. Liability Insurance	0.00	4,596.53	3,500.00	1,096.53	131.33%	50608-2 · Prof. Liability Insurance	0.00	2,196.67	3,500.00	-1,303.33	62.76%
50608-3 · Automobile Insurance	0.00	3,256.00	4,500.00	-1,244.00	72.36%	50608-3 · Automobile Insurance	0.00	0.00	4,500.00	-4,500.00	0.0%
Total 50600 · Casualty and Liability Insuranc	0.00	9,688.53	12,000.00	-2,311.47	80.74%	Total 50600 · Casualty and Liability Insuranc	0.00	9,670.20	12,000.00	-2,329.80	80.59%
50900 · Miscellaneous Expenses						50900 · Miscellaneous Expenses					
50901 · Memberships/Dues/Subcriptions	0.00	6,473.79	20,000.00	-13,526.21	32.37%	50901 · Memberships/Dues/Subcriptions	397.75	12,653.70	15,000.00	-2,346.30	84.36%
50902 · Travel Expenses	0.00	6,000.00	30,000.00	-24,000.00	20.0%	50902 · Travel Expenses	0.00	21,041.23	30,000.00	-8,958.77	70.14%
50906 · Finance Charges/Penalties	0.00	109,431.54	20,000.00	89,431.54	547.16%	50906 · Finance Charges/Penalties	22.10	38,844.70	5,000.00	33,844.70	776.89%
50999-1 · License and Permits	0.00	203.00	300.00	-97.00	67.67%	50999-1 · License and Permits	0.00	128.00	300.00	-172.00	42.67%
50999-2 · Training/Education	0.00	-1,386.00	71,797.00	-73,183.00	-1.93%	50999-2 · Training/Education	0.00	3,180.00	75,044.00	-71,864.00	4.24%
50999-3 · Other Misc Expense	0.00	2,668.18	8,000.00	-5,331.82	33.35%	50999-3 · Other Misc Expense	375.38	13,954.61	0.00	13,954.61	100.0%
50999-5 · Telephone/Internet	661.48	6,723.28	10,000.00	-3,276.72	67.23%	50999-5 · Telephone/Internet	683.63	6,983.24	8,000.00	-1,016.76	87.29%
Total 50900 · Miscellaneous Expenses	661.48	130,113.79	160,097.00	-29,983.21	81.27%	Total 50900 · Miscellaneous Expenses	1,478.86	96,785.48	133,344.00	-36,558.52	72.58%
51200 · Leases and Rentals						51200 · Leases and Rentals					
51212-1 · Building Lease	4,400.00	43,400.00	50,400.00	-7,000.00	86.11%	51212-1 · Building Lease	4,200.00	42,000.00	50,400.00	-8,400.00	83.33%
Total 51200 · Leases and Rentals	4,400.00	43,400.00	50,400.00	-7,000.00	86.11%	Total 51200 · Leases and Rentals	4,200.00	42,000.00	50,400.00	-8,400.00	83.33%
51600 · Capital Outlay						51600 · Capital Outlay					
51600-3 · Buildings/Mutli Modal Center	0.00	55,049.25	2,896,632.00	-2,841,582.75	1.9%	51600-3 · Buildings/Mutli Modal Center	0.00	0.00	2,933,711.00	-2,933,711.00	0.0%
51600-4 · Land	0.00	363,879.47				51600-4 · Land	0.00	10,000.00			
51600-5 · Automobiles	0.00	239,194.00				51600-5 · Automobiles	0.00	113,878.40	163,224.00	-49,345.60	69.77%
51600-6 · Furniture and Equipment	0.00	265,115.82	677,652.00	-412,536.18	39.12%	51600-6 · Furniture and Equipment	1,474.00	106,180.00	646,850.00	-540,670.00	16.42%
Total 51600 · Capital Outlay	0.00	923,238.54	3,574,284.00	-2,651,045.46	25.83%	Total 51600 · Capital Outlay	1,474.00	230,058.40	3,743,785.00	-3,513,726.60	6.15%
Total Expense	107,373.40	4,690,135.01	9,412,175.00	-4,722,039.99	49.83%	Total Expense	640,254.34	4,181,897.54	9,109,740.00	-4,927,842.46	45.91%
Net Ordinary Income	-108,575.34	29,984.24	7,173,579.00	-7,143,594.76	0.42%	Net Ordinary Income	-309,859.36	-501,305.67	0.00	-501,305.67	100.0%
Net Income	-108,575.34	29,984.24	7,173,579.00	-7,143,594.76	0.42%	Net Income	-309,859.36	-501,305.67	0.00	-501,305.67	100.0%